## EKYWORKS

Workforce Analysis 08.2016





1

Saturday off. Now we just pray that we will get to work at all."

Discovered in eastern Kentucky in 1750 by a pioneer, coal was recognized not only as a resource for fuel, but also as a change agent to the area. Notably, contemporaries of that pioneer included community leaders who established the first hospital in the colonies and a world-renowned inventor who was flying a kite during a storm that led to the discovery of electricity. One might ask what does coal, healthcare and electricity have in common, the elements are the fundamental backbones that have shaped our nation.

East Kentucky, through the discovery of coal and the determination and hard work of generations, is directly tied to the

development of the industrial age and the overall economy in the United States. With the region's first mine opening in 1820, the United States began a long and arduous initiative to foster growth and development from coast to coast. Each and every American, past, present and future, owe a great debt to the pioneering men, women and children that dedicated their lives to coal mining.

When any region or local economy such as East Kentucky hinges on a single industry like the coal industry, the region has the opportunity to prosper as the market for that product allows. When the market for the product declines or dissolves, the geography and the people living within are at risk of unprecedented economic challenges. When the people living within the region experience these hardships, the region, state and nation must battle to avoid fallout such as human capital migration.

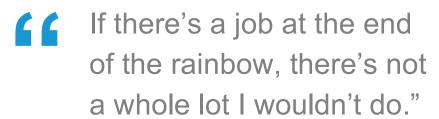
While coal may have changed the region, the people living within the region changed the fabric of Appalachia. The miners, their families and the general population are responsible for the development of some of the most rugged and treacherous terrain within the United States. The historic success of the coal industry

#### INTRODUCTION



has a strong correlation within the region to the birth of colleges and universities, construction of roads and highways that hug hairpin curves, development of railroads to export coal from the region to electric power plants throughout the nation, formation of conservation initiatives to protect natural resources and creation of legends like Daniel Boone that have echoed throughout the land. And inherent to nearly every indigenous person was and is a nearly indescribable spirit of perseverance, hard work, tenacity, ingenuity and dedication, while collectively fostering one of the most humble cultures within the borders of our country. Best said by one of the coal miners who graciously shared their story, "We've been underground in nightmare conditions but we thrive in it."

Today, a variety of challenges in the coal industry has left the people of Eastern Kentucky facing uncertainty and fear. The loss of 8,500 jobs in the last 10 years has caused a chain reaction of that has had a ripple effect across the region. Almost 24,000 people have left the region, and the workforce has declined by 20 percent or more than 45,000 workers.



The East Kentucky region now seeks new opportunities and creative solutions to bring back more prosperous times. This workforce analysis has explored the many challenges and assets of the region to better understand how East Kentucky Works and how to strengthen in for the future. Economic opportunity such as new business locations, expansions of existing companies, innovative educational practices and progressive policy initiatives should be pursued to make sure East Kentucky Works today and for many years to come.

Methodology. This workforce analysis was designed to provide a better understanding of the assets and challenges of the workforce in a 27-county region of East Kentucky that has been severely impacted by job losses in the coal industry. To accomplish this, Boyette Strategic Advisors utilized a customized methodology and process developed specifically for East Kentucky Works and its unique needs.

#### INTRODUCTION



The process included stakeholder engagement, combined with deep, rich data and secondary research, including a review of education and training programs, a skills assessment of the coal workforce, and identification of compatible occupations that utilize those skills.

The analysis examined data points related to demographics, labor force, commuting patterns, skill attainment, and employment trends for the broad East Kentucky region and four sub-regions. The following components were collected and analyzed as part of this process:

- Stakeholder discussions with more than 500 members of the East Kentucky workforce;
- Interviews with representative employers, educators and community leaders;
- An online survey of employers from all sectors throughout the region to ascertain availability of labor, quality and cost of labor, future demand for workers and training needs.
- An analysis of knowledge, skills and abilities of key high unemployment occupations and identification of potential compatible occupations.

- A review of workforce education and training offerings in the region.
- A review of key statistical and demographic data.

A thorough analysis of all data collected led to identification of important trends related to assets and challenges of the existing workforce, available training opportunities, and future trends that will impact the quality and quantity of the regional workforce.

In addition to data findings, a series of strategic recommendations were developed for enhancing the region's workforce assets and better preparing workers to meet the challenges of the future.

Following delivery of the report, Boyette also provided a training session for economic developers in the region related to how to manipulate and utilize the data contained in the report.

# SUMMARY OF FINDINGS



2

Summary of Findings. All data collected for this project was reviewed and analyzed to determine key trends, assets, challenges, and opportunities for further developing and marketing the East Kentucky workforce. Data points were further validated through in-depth stakeholder engagement with residents and employers throughout the region.

**Stakeholder Engagement**. Face-to-face conversations, combined with online surveys, provided opportunities for residents and employers to share their perspectives related to job opportunities, workforce quality, training needs, and commuting patterns.

In talking with residents at a series of regional forums and job fairs held in five locations, more than **500 workers** discussed their current employment situation and their dreams for the future. The following trends were identified as part of these discussions:

Our people are intuitive, energetic and care about their work. They are as good as any people you will deal with."

EKY Employer

- The regional workforce is very humble and is challenged to discuss their skills and assets of value to current or potential employers.
- As a group, they are disappointed with the current situation facing East Kentucky and believe the region has been "forgotten" by state and federal leaders.
- The workforce has a very strong work ethic, is loyal
  to its employers, and offers broad skill sets but limited
  credentials to demonstrate those skills to employers.

- Most residents are willing to pursue additional skills training if it will enhance their job opportunities.
- While many workers have historically worked near their home, virtually all indicated a willingness to commute at least one hour for a "good" job and many would commute up to two hours.

Almost 1,800 regional residents also completed an online survey. Of those, 62 percent were currently unemployed. Survey respondents also indicated an interest in additional training opportunities if it would lead to additional job prospects. Half of the unemployed respondents said they would accept a new job paying \$14.99 per hour or less. To further validate the commuting information gathered through discussions, 55 percent of survey respondents said they are willing to commute more than 45 minutes one-way for work, with almost 30 percent willing to travel an hour or more.

More than **200 employers** also responded to an online survey, representing large and small employers from virtually all industry sectors throughout the 27-county region. An impressive **80 percent of respondents are satisfied or very** 

workforce. The majority also said the cost of labor in the region is about right or less expensive compared to quality. Survey data also validated the loyalty of the regional workforce, with employers indicating that more than 60 percent of their workforce has been with the company six years or more.

**Data Analysis**. Data points related to demographics, labor force, wages, and key occupations was examined. Following are key findings of that analysis:

- The regional population is projected to decline by just less than two percent over the next five years.
- The median age of the region population, at 41.3 years, is higher than both the Commonwealth of Kentucky (39.1) and the U.S. (38.0).
- Educational attainment in the region is below both the Commonwealth and the U.S. A total of 19 percent of the region's population age 25 plus holds and associate's degree or higher, compared to 28.8 percent for Kentucky.

- The total labor force in the region has declined significantly in the last 10 years, with a decrease of almost 20 percent since 2006 and now totals 187,759.
   During the same period, total employment has declined by 21 percent.
- The regional labor participation rate is 44.74
   percent, which is considerably lower than Kentucky
   (59.8 percent) and the U.S. (63.9 percent).
- The declining labor force and labor participation rate are due, at least in part, to a significant number of long-term unemployed and discouraged workers, both now and previously during the recession from 2007 – 2009.
- Average hourly earnings for all sectors in the region total \$17.53, which is lower than the Commonwealth at \$19.13 and the U.S. at \$22.57.
- Occupations that have compatible skill sets to key mining sector occupations are found in metal and equipment manufacturing, transportation equipment manufacturing, plastics product manufacturing, wood product manufacturing, and transportation and

warehousing. The **rail industry** provides a particularly strong match from a skills perspective.



3

The whole area will be a ghost town before long, because everything revolves around coal."

#### STRATEGIC RECOMMENDATIONS

The decline of the coal industry has created a unique set of challenges and opportunities related to the East Kentucky workforce. If the tremendous assets of this workforce are to be retained and enhanced, these challenges must be addressed. Following are recommendations related to education and training; business recruitment and job creation; and marketing strategies related to the regional workforce.

#### **EDUCATION & TRAINING**

The East Kentucky workforce possesses unique and valuable skills that can be utilized to sell the region to potential new employers. Many of the workers interviewed for this analysis expressed an interest in additional training to enhance their opportunities for future employment. Additionally, some members of the workforce would benefit from soft skills training and other tools to make them more marketable to new employers.

Following are specific recommendations related to enhancing the skills of the East Kentucky Workforce:

## Recommendation 1 - Education Coalition

In order to efficiently address the education and training needs of the workforce across East Kentucky, a regional education coalition should be established. This group would bring together educators, training institutions, employers, workforce organizations and economic developers to focus on opportunities to align and integrate the region's workforce training system and address skills enhancement needs of the regional workforce.

## **Recommendation 2 – Soft Skills Training**

In conversations with residents in every area of the 27-county region, it was apparent that many people, particularly coal workers, are very humble and perhaps have lost confidence in

their value to employers. This has led some Kentucky employers in other areas of the state to express concerns about their ability to successfully interview for new jobs.

To address this challenge, a soft skills training program focused on interview skills and general motivation, should be developed. This program should be led by someone local who understands the regional culture and is trusted by area residents.

The program could also include a "train the trainer" component where some of those who complete the training and successfully secure new employment are used to deliver training to others. To make the offering convenient for all residents and to encourage participation, the program could be done in partnership with local churches and held in church facilities throughout the region.

In addition to a program to assist those who are seeking new employment, possibly by transitioning to a new industry, a component might also be developed for women who have not been in the workforce for an extended period. Many of these women have historically relied on their spouses' income, but are now in situations that require two incomes.

## **Recommendation 3 – Fast-Track Credential Training**

Many coal miners possess a broad range of skills that have been acquired through on-the-job training and experience. Some of these skills are in areas where certification is available and often required to be considered for employment outside the mining industry. The areas with the greatest number of people trained but holding no credentials include welding, electrical, and plumbing. Additionally, many miners are trained as Mine Emergency Technicians (MET).

Currently, for these workers to secure credentials would require lengthy training that does not account for their years of experience in the mines. Education and training providers should develop fast-track programs to allow them to obtain credentials that would increase their value to potential new employers. A process for stackable credentials might also be explored to build on qualifications over time.

For each of the previously mentioned skills, miners should have the opportunity to be evaluated to determine their skill level and what training would be necessary to get them to certification levels of expertise. In the case of METs, there should be an opportunity to allow them to complete

Emergency Medical Technician (EMT) training that considers their skills as METs.

This evaluation for some positions could be accomplished in a "boot camp" format to quickly assess skills and offer the upgrades needed to qualify for positions in a manufacturing environment. Regional economic development professionals should work with training providers to identify occupations to be assessed in this format.

To efficiently deliver the training, a mobile training unit could be developed that would be equipped for the fast track programs and travel throughout the region to make the training accessible. Alternatively, the training might be offered at area high schools when other education facilities are not available in the local area.

## **Recommendation 3 – Apprenticeship Progra**m

The Commonwealth of Kentucky has recently re-launched an apprenticeship program that gives employers the opportunity to develop intensive on-the-job training programs, combined with technical instruction, to allow workers to be paid while

It's not all just blue collar skill sets. They are as well educated and trained as someone on an automotive assembly line."

EKY Employer

completing the training. The program is employer driven and primarily funded by participating companies.

EKY Works should work with local educational institutions to develop an aggressive apprenticeship program model that meets the Commonwealth program criteria. The model would then be available to existing companies wishing to expand their workforce, as well as new companies considering a location in the region. As the model is developed, it should provide a mechanism for collaboration between multiple employers who have similar needs for technical instruction as part of the apprenticeship program.



#### **BUSINESS RECRUITMENT/JOB CREATION**

While ensuring a prepared workforce is a critical component in providing quality jobs for area residents, many of the sectors for which the East Kentucky workforce is qualified do not currently have a significant presence in the region. Additionally, unemployment rates are very high, which will continue to contribute to declining populations and reduced labor force participation if not addressed quickly. For those reasons, aggressive business recruitment tactics must be implemented to create high-value jobs for the regional workforce.

Following are recommendations for job creation to maximize the available workforce in East Kentucky:

Recommendation 1 – SOAR To Take Lead as "Redevelopment Authority"

The opportunities and challenges related the decline of the coal industry and many and varied and require focused attention to ensure that the region moves forward. For that reason, SOAR – Shaping Our Appalachian Region – should take the lead as a "Coal Redevelopment Authority."

Redevelopment authorities generally serve to guide the reuse and redevelopment of an area impacted by the loss of a single industry or entity such as a federal installation and serves as the community point of contact for state and federal government partners. SOAR could be positioned to serve in that role and guide and support all opportunities for recovery.

As such, SOAR or a sub-entity would be responsible for managing implementation of the recommendations in this document, as well as others that have been proposed by additional organizations. Coordination of this effort would allow the region to maximize access to resources such as the Appalachian Regional Commission and any additional state and federal government agencies and programs that support of value to the redevelopment effort.

The structure for the organization would be similar to redevelopment authorities that have been created around the closing of a military base or other federal installation, such as USEC in Paducah. Those organizations typically address issues related to re-employment of the workforce; services for those impacted by job loss; potential re-use of closed properties; and general economic development of the region.



#### Recommendation 2 – Create Tax-Free Zones

The East Kentucky region has long been dependent on the coal industry to drive its economy, often at the expense of developing other sectors. It is now essential that the region diversify its economy and work to create manufacturing jobs in the region. Many of the compatible occupations identified for coal workers through this study are found in the manufacturing sector, yet very few of those jobs currently exist in the region.

To spark development of the manufacturing sector, the East Kentucky region should be designated as a tax-free zone for manufacturers. This incentive would be available to companies qualifying for other Kentucky incentives and would be in addition to any other incentive programs they might access.

## Recommendation 3 – Encourage Entrepreneurship

Some residents who participated in this process have expressed a strong interest in entrepreneurship and starting their own business, yet most indicated that adequate resources are not currently available to assist them. The first step toward providing those resources would be creating an

entrepreneurial ecosystem that ensures that entrepreneurs are aware of available services and how to access them.

A key component to developing an ecosystem is rural areas is access to broadband technology, which allows entrepreneurs and their support system to interact electronically. In addition, networking opportunities should be provided to allow those interested in starting businesses or who have a fledgling business underway to connect with one another and share ideas and resources.

Additionally, all existing programs should be inventoried to determine what support is available, what gaps exist and if there is duplication of effort. This inventory would then be the basis to align existing programs and create new ones to ensure that a comprehensive entrepreneurship ecosystem is developed and nurtured.

The region should provide and promote tools to support small businesses with tasks such as developing business plans, accessing financing, navigating government regulations, and marketing their product. To further support development of new businesses, the region could establish Start-up Zones to provide tax incentives to start-up businesses in designated

areas. These zones might also focus on selected types of start-ups that have a greater opportunity for success. For example, given the current economic struggles in the region, e-commerce may be a better choice because it relies on purchases from outside the region. Offering specific programs to support e-commerce start-ups would potentially boost success of that entrepreneurial sector in the region.

**Recommendation 4 – Government Contracts** 

The federal government has a history of assisting regions like East Kentucky that have suffered economically as the result of losing one industry or major installation that has been impacted by government policies. East Kentucky must develop a targeted strategy to engage Kentucky's congressional delegation and key state leaders to pursue opportunities for government contracts that would create new investment and jobs in the region.

To ensure a focused approach to pursuing federal contracts, the region should identify a limited number of sectors for which the area has the resources to compete and explore the associated contract opportunities. This could include potential re-use of abandoned mines and surrounding property for new purposes.



## **MARKETING**

As the training opportunities and business recruitment strategies are implemented, both will need to be supported by marketing efforts. Following are specific recommendations for marketing the assets of the East Kentucky workforce:

## Recommendation 1 – Develop Messaging

The creation of new regional organizations such as SOAR and One East Kentucky have provided opportunities to promote and market the region for economic and business development. To focus that marketing effort, a series of key messages should be developed about the region and its potential for development of new business sectors. The messages at right are general messages about the entire EKY region, which could then be localized for use by local and regional economic development organizations across the area.

To further support the marketing of the region, workforce snapshots should be developed using information contained in this report. These snapshots should provide a quick overview of the data important in the site selection process and be specific to the industry sectors being recruited to the area.

## **KEY MESSAGES**

- The East Kentucky workforce is rooted in the challenging coal industry, which leads to a population with a strong work ethic, loyalty to employers and broad skill sets.
- Unemployment data does not adequately tell the story of the East Kentucky workforce, which has a significant level of underemployed and discouraged workers that are not included in unemployment rates.
- Employer satisfaction with the workforce is very high, with 80 percent of East Kentucky employers being satisfied or highly satisfied with their current workforce.
- The cost of the East Kentucky workforce is viewed as a value by employers, with many saying the cost of labor is in line with or less expensive compared to quality.
- While much of the regional workforce possesses a wide variety of technical skills, many do not hold the related credentials but are eager to obtain additional training to enhance their job skills.
- The coal industry workforce possesses a variety of transferable skills that are important to the metal, plastics, wood and transportation equipment manufacturing sectors, as well as the transportation/warehousing industry.

Similar to the key messages, these snapshots can be localized to focus on the specific strengths and assets of the local workforce. A sample snapshot for the 27-county region is found below as a starting point for local marketing tools.

To further enhance the marketing of the workforce, a profile of the coal worker should also be created. This will provide a means for highlighting the broad-based skills of the coal workforce and how those skills can be easily transferred to other sectors. Additionally, it will give potential employers a look at the coal worker's culture and how that impacts their strong work ethic and loyalty as an employee.

SOAR and its associated redevelopment authority should create a social media EKY Works! marketing campaign featuring the regional workforce and its assets available to new companies locating in the region.

## EAST KENTUCKY WORKFORCE SNAPSHOT

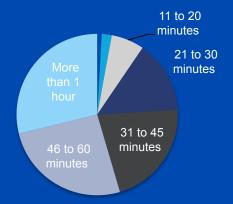
The East Kentucky regional economy has been rooted in the coal industry for generations. With the decline of coal, the region seeks new opportunities and creative solutions to bring back more prosperous times. The people of East Kentucky have a nearly indescribable spirit of perseverance, hard work, tenacity, ingenuity and dedication, while collectively fostering one of the most humble cultures within the borders of our country.

## **Quantifying the Workforce**

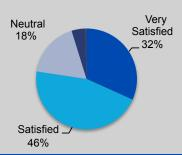
187,759 Labor Force \$17.53 Avg Hourly Earnings WILLINGNESS TO COMMUTE

25.3
Average
Commute
Time

18,076
Mining
Unemployment



## OVERALL EMPLOYER SATISFACTION



## **Workforce Quality**

"Our people are intuitive, energetic and care about their work. They are as good as any people you will deal with."

East Kentucky Employer

"If we post a job for operators, we will get 1,500 applicants. And the majority of them are qualified."

East Kentucky Employer

Give us a call to learn more about how EKY Works.

JARED ARNETT 606.424.2048 jared@soar-ky.org



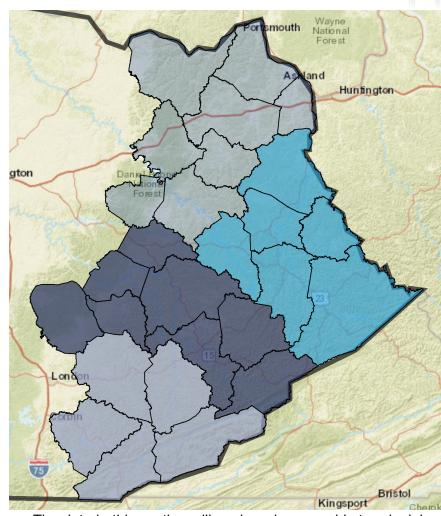
www.soar-ky.org

## LABOR MARKET PROFILES



The 27-county East Kentucky Works region covers the eastern one-third of the Commonwealth of Kentucky. With a population of 570,000, the region is largely rural and projected to experience declining population over the next five years. The labor market for the large region has been examined in its entirety, as well as in four sub-regions. The sub-regions are as follows:

SUB-	SUB-	SUB-	SUB-
<b>REGION 1</b>	<b>REGION 2</b>	<b>REGION 3</b>	<b>REGION 4</b>
• Bell	Breathitt	• Floyd	• Boyd
• Clay	• Jackson	• Johnson	• Carter
• Harlan	• Knott	• Lawrence	• Elliott
• Knox	• Lee	Magoffin	Greenup
• Leslie	• Letcher	• Martin	• Lewis
	• Owsley	• Pike	• Menifee
	• Perry		• Morgan
	• Wolfe		• Rowan



The data in this section will explore demographic trends, labor force size and quality, commuting patterns, employment by sector and by occupation, and transferable skills for occupations that are in rapid decline in the region.

Following is an overview of the primary labor market.

#### LABOR MARKET PROFILES

TRAVEL TIME TO WORK

Average Commute to Work in Minutes



Commuting Patterns. While commuting patterns and an understanding of the willingness of a workforce to commute is an important factor in understanding labor draw areas, the situation in the East Kentucky Works region is unique. With the decline of the coal industry and very high unemployment rates, the workforce in the area is currently willing to commute much longer distances that they might have been 12 to 18 months ago. Additionally, the region's terrain and transportation infrastructure impact how commuting patterns are reviewed.

For those reasons, U.S. Census Bureau data for travel time to work is included in this study, but is a relatively insignificant data point for consideration at this time.

Travel time to work is part of the Census Bureau's Journey to Work dataset. The average travel time to work for all residents of the region is 25.3 minutes, with similar times seen in each of the sub-regions. The greatest number of East Kentucky residents drive 10 to 14 minutes to work, but almost 20,000, or 32.2%, travel 30 minutes or more one way to work.

	EKY REGION	SUB-REGION 1	SUB-REGION 2	SUB-REGION 3	SUB-REGION 4	KENTUCKY	US
<5 minutes	3,593	1,861	1,959	2,356	9,769	68,994	4,261,513
5-9 minutes	7,721	5,360	3,938	5,997	23,016	211,018	13,665,098
10-14 minutes	9,695	5,260	4,397	6,300	25,652	283,094	19,118,214
15-19 minutes	9,060	5,288	4,707	7,626	26,681	312,620	20,908,743
20-24 minutes	8,100	3,727	4,736	6,170	22,733	279,800	19,975,565
25-29 minutes	3,368	1,358	1,793	2,881	9,400	116,344	8,356,337
30-34 minutes	7,054	3,597	4,028	6,488	21,167	217,564	18,463,798
35-39 minutes	1,891	784	1,082	1,253	5,010	45,457	3,769,500
40-44 minutes	1,712	722	956	1,111	4,501	49,897	5,037,201
45-59 minutes	3,702	2,640	2,604	4,304	13,250	106,676	10,409,233
60-89 minutes	3,062	1,897	1,875	2,908	9,742	62,070	7,742,141
90 minutes or more	2,337	705	1,340	1,914	6,296	33,843	3,458,214

22.9

25.3

26.2

26.4

Source: U.S. Census Bureau American Community Survey

22.8

25.3

25.7



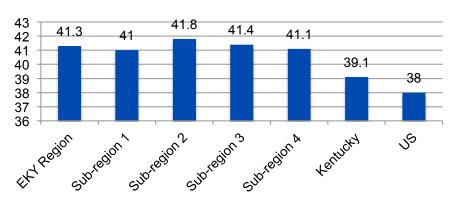
**Population**. Following is an overview of population trends for East Kentucky and each of the sub-regions, compared to the Commonwealth and the U.S. Currently, the EKY region and each sub-region is projected to see population declines over the next five years, with the broad region at -1.84%. Sub-region 2 is projected to see the greatest decline at -2.53%,

while sub-region 4 has the smallest at -0.79%. The EKY region and each sub-region lags behind both the Commonwealth and the U.S., which are expected to see population increases through 2021.

POPULATION							
	EKY REGION	SUB-REGION 1	SUB-REGION 2	SUB-REGION 3	SUB-REGION 4	KENTUCKY	us
2016 Population	570,171	118,422	111,461	163,915	176,374	4,451,244	323,427,948
2021 Population	559,701	115,879	108,643	160,205	174,974	4,515,387	331,657,555
Projected Change	1.84%	-2.15%	-2.53%	-2.26%	-0.79%	1.44%	2.54%
						Source: EMSI Class	of Worker 2016.2

Age. The East Kentucky region and each sub-region all have populations that are significantly older than the Commonwealth or the U.S. Each geography shows a median age above 41, with sub-region 2 the highest at 41.8 years. The Commonwealth median age is 39.1, while the U.S. is the lowest at 38.0.

## **MEDIAN AGE**



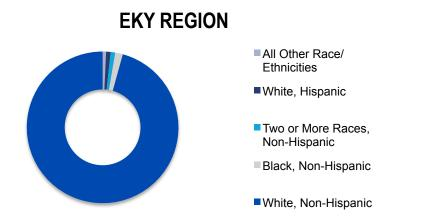
**EKYWORKS** 

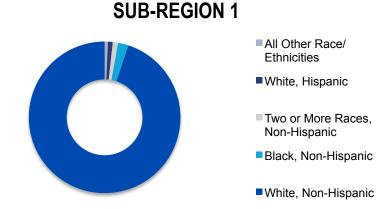
## LABOR MARKET PROFILES

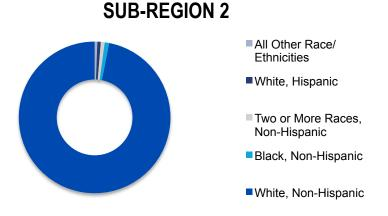


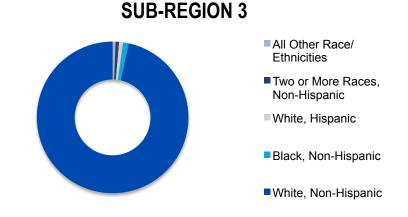
Racial Composition. Following is an overview of the racial composition of East Kentucky and each of the sub-regions,

compared with the Commonwealth of Kentucky and the U.S.



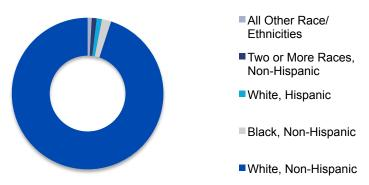




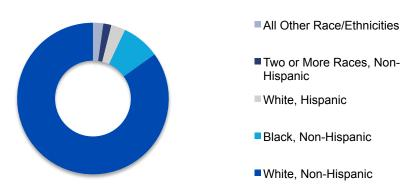




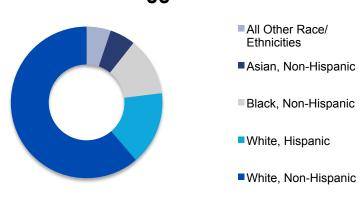




## **KENTUCKY**



## US



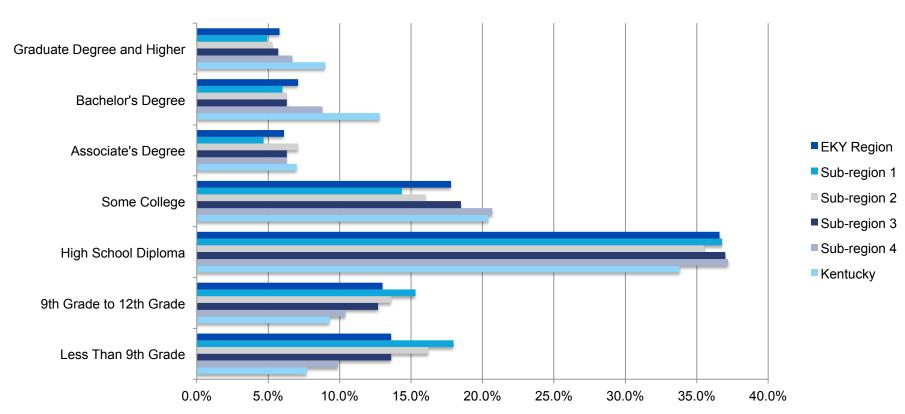
l'm ready to work. We don't want a handout. We just want to work and contribute."



Educational Attainment. Educational attainment of residents in the East Kentucky region is lower than the Commonwealth. Sub-region 1 has the greatest number of residents age 25 plus with less than a high school diploma, while sub-region 4 has a higher percentage of residents holding a Bachelor's Degree or

higher. Nineteen percent of residents in the broader region have earned an associate's, bachelor's or graduate degree, compared to 28.8 percent for Kentucky.

## **EDUCATIONAL ATTAINMENT**



## LABOR MARKET PROFILES

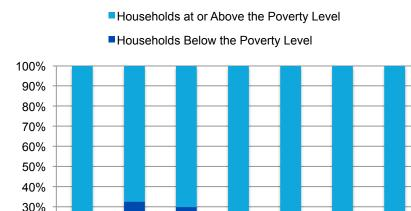
Income and Poverty. East Kentucky's income levels are significantly lower than those for the Commonwealth of Kentucky and the United States across all income measures. While the per capita income average in East Kentucky is slightly above \$19,000, the Commonwealth average is more than \$24,000. Sub-region 1 has the lowest averages for all income measures, while sub-region 4 has the highest.

Similarly, poverty rates throughout the region are above those for Kentucky and the US, with sub-region 1 have the highest percentage of households below the poverty level and sub-region 4 having the lowest.

Cost of living data is available at the county level and has been provided for each of the 27 counties in the region. The overall cost of living index is below the Commonwealth in every county, with Breathitt, Harlan, Leslie and Magoffin having the lowest overall index at 73, while Rowan has the highest at 85. The overall index for Kentucky is 88. Housing costs are extremely low throughout the region, with index

values ranging from 29 to 62, while most other index components are on par with the Kentucky values.

## **POVERTY LEVEL**



EKYWORKS PAGE 26

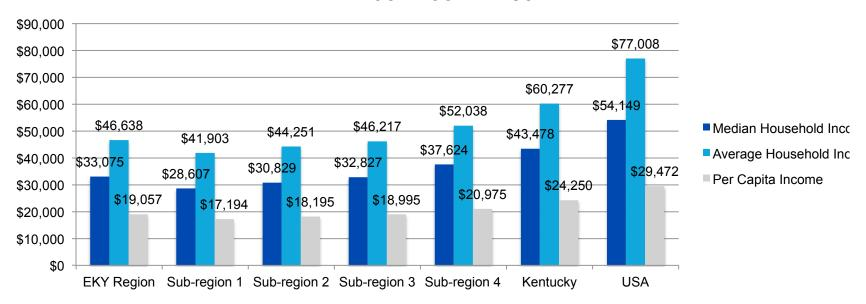
20%

10%

0%



## **INCOME COMPARISON**



COST OF LIVING							
	OVERALL	GROCERY	HEALTH	HOUSING	UTILITIES	TRANSPORTATION	MISCELLANEOUS
Bell	76	93	98	38	92	95	94
Boyd	82	93	94	58	91	95	93
Breathitt	73	93	96	30	91	93	95
Carter	78	92	95	45	95	96	93
Clay	75	92	98	34	92	95	93
Elliott	77	93	95	41	91	96	92
Floyd	77	90	95	42	95	94	96
Greenup	81	92	95	54	92	94	95
Harlan	73	91	97	30	91	95	94
Jackson	76	91	98	37	92	97	93
Johnson	80	93	97	47	91	97	95
Knott	75	91	94	34	93	97	95
Knox	79	91	98	46	93	94	95



## **COST OF LIVING**

	OVERALL	GROCERY	HEALTH	HOUSING	UTILITIES	TRANSPORTATION	MISCELLANEOUS
Lawrence	79	91	99	44	91	97	9
Lee	74	91	99	34	91	96	9
Leslie	73	92	98	30	92	95	9:
Letcher	75	93	98	33	93	95	99
Lewis	76	93	97	36	93	95	94
Magoffin	73	93	97	29	90	95	90
Martin	78	94	96	46	95	95	92
Menifee	77	92	97	40	94	94	94
Morgan	78	93	99	41	92	97	99
Owsley	76	93	97	36	92	96	9.
Perry	76	94	96	38	94	94	94
Pike	76	93	98	37	91	96	94
Rowan	85	93	99	62	91	97	9'
Wolfe	74	93	95	30	91	95	90
Kentucky	88	92	97	74	93	95	9
US	100	100	100	100	100	100	10

EKYWORKS PAGE 28

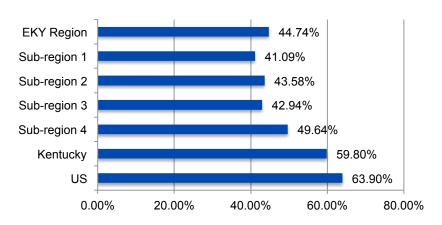


Labor Force. The East Kentucky regional labor force has declined by almost 20 percent since 2006 and now totals 187,759. Total employment in the region has declined by more than 21 percent during the same period. The regional unemployment rate was at 8.8 percent for April 2016, the most recent month available. In April, sub-region 3 had the highest unemployment rate at 10.2 percent, while sub-region 4 was at 7.3%. The declining labor force and unemployment rate are both impacted by long-term unemployment and discouraged workers leaving the labor force.

The regional labor participation rate is also lower than the Kentucky and US rates at 44.74 percent. Again, the

participation rate may reflect discouraged workers leaving the workforce.

## LABOR PARTICIPATION RATE



LABOR FORCE								
		EKY REGION	SUB-REGION 1	SUB-REGION 2	SUB-REGION 3	SUB-REGION 4	KENTUCKY	US
	2006	233,234	42,787	44,021	63,692	82,734	2,029,231	151,428,000
Labor Force	2011	216,526	40,533	41,461	60,524	74,008	2,056,410	153,617,000
	April 2016	187,759	34,689	34,354	52,087	66,629	1,968,567	158,924,000
	2006	216,810	39,370	40,670	59,420	77,350	1,913,472	144,427,000
Total Employment	2011	191,632	35,415	36,621	54,082	65,514	1,862,928	139,869,000
	April 2016	171,262	31,561	31,149	46,793	61,759	1,876,399	151,004,000
	2006	7.0%	8.0%	7.6%	6.7%	6.5%	5.7%	4.6%
Unemployment Rate	2011	11.5%	12.6%	11.7%	10.6%	11.5%	9.4%	8.9%
	April 2016	8.8%	9.0%	9.3%	10.2%	7.3%	4.7%	5.0%
Labor Participation Rate		44.74%	41.09%	43.58%	42.94%	49.64%	59.80%	63.90%

# EMPLOYMENT PROFILE



5

operators, we will get 1,500 applicants. And the majority of them are qualified."

Understanding the make-up of the workforce from both an industry sector and an occupational perspective is critical to

selling the skills of the workforce. Following is an examination of the East Kentucky region workforce by sector and occupation.

Employment by Sector. While coal mining has long been a critical component of the East Kentucky workforce, it does not currently dominate employment. The mining sector represents four percent of regional jobs, while government is the largest sector at 23 percent, followed by health care at 19 percent and retail trade at 15 percent. Sub-regions 2 and 3 are somewhat more dependent on the coal industry, with each having six percent of jobs in that sector.

EMPLOYMENT BY SEC	EMPLOYMENT BY SECTOR													
NAICS DESCRIPTION	EKY RE	GION	SUB-REC	SUB-REGION 1 SUB-RE		SUB-REGION 2		SUB-REGION 3		GION 4	кү		US	
	JOBS	%	JOBS	%	JOBS	%	JOBS	%	JOBS	%	JOBS	%	JOBS	%
Crop and Animal Production	184	0%	39	0%	32	0%	29	0%	84	0%	12,053	1%	1,385,058	1%
Mining, Quarrying, and Oil and Gas Extraction	6,053	4%	1,229	4%	1,609	6%	2,897	6%	318	1%	12,594	1%	674,795	0%
Utilities	1,078	1%	217	1%	204	1%	388	1%	270	0%	6,654	0%	562,208	0%
Construction	4,894	3%	465	2%	462	2%	1,477	3%	2,491	4%	80,726	4%	6,899,132	5%
Manufacturing	8,472	5%	1,675	6%	334	1%	1,090	2%	5,373	9%	245,466	12%	12,323,252	8%
Wholesale Trade	3,612	2%	378	1%	626	2%	1,429	3%	1,179	2%	75,570	4%	5,926,054	4%
Retail Trade	24,934	15%	4,706	16%	3,912	14%	8,036	17%	8,280	14%	213,766	11%	15,864,346	11%
Transportation and Warehousing	5,405	3%	498	2%	852	3%	1,629	3%	2,426	4%	97,681	5%	4,901,217	3%
Information	1,931	1%	269	1%	355	1%	753	2%	554	1%	24,700	1%	2,768,064	2%
Finance and Insurance	4,267	3%	733	2%	710	3%	1,317	3%	1,506	3%	76,026	4%	5,890,257	4%



EMPLOYMENT BY SE	EMPLOYMENT BY SECTOR													
NAICS DESCRIPTION	EKY REGION		SUB-REC	SION 1	SUB-REG	SION 2	SUB-REGION 3		SUB-REG	GION 4	KY		us	
	JOBS	%	JOBS	%	JOBS	%	JOBS	%	JOBS	%	JOBS	%	JOBS	%
Real Estate and Rental and Leasing	1,088	1%	186	1%	171	1%	350	1%	381	1%	18,974	1%	2,151,529	1%
Professional, Scientific, and Technical Services	4,875	3%	1,208	4%	566	2%	1,602	3%	1,499	3%	75,455	4%	8,890,562	6%
Management of Companies and Enterprises	592	0%	189	1%	183	1%	88	0%	132	0%	20,141	1%	2,249,324	2%
Administrative and Support and Waste Management and Remediation Services	5,447	3%	725	2%	1,073	4%	1,422	3%	2,227	4%	126,686	6%	9,012,798	6%
Educational Services	1,743	1%	667	2%	224	1%	642	1%	209	0%	31,160	2%	3,725,303	3%
Health Care and Social Assistance	31,637	19%	5,599	19%	6,806	24%	8,601	18%	10,631	18%	244,270	12%	19,046,140	13%
Arts, Entertainment, and Recreation	777	0%	92	0%	53	0%	312	1%	320	1%	21,330	1%	2,216,926	1%
Accommodation and Food Services	13,250	8%	2,403	8%	1,762	6%	3,748	8%	5,337	9%	168,159	8%	13,208,210	9%
Other Services (except Public Administration)	4,920	3%	835	3%	715	3%	1,422	3%	1,947	3%	69,698	4%	5,817,384	4%
Government	37,637	23%	7,440	25%	7,652	27%	9,730	21%	12,815	22%	362,854	18%	24,308,609	16%
Unclassified Industry	17	0%	<10	0%	<10	0%	<10	0%	<10	0%	410	0%	271,034	0%
TOTALS	162,812		29,555		28,301		46,970		57,986		1,984,376		148,092,204	

Location Quotient. In addition to the percentage of jobs by sector, the concentration of employment compared to the national economy was also examined. A location quotient (LQ) quantifies how concentrated employment in a sector is, with an LQ greater than 1 indicating the sector is more concentrated in the location region compared to the U.S., while an LQ below 1 would signal a sector that is less concentrated. The table below illustrates

location quotients for East Kentucky, each sub-region and the Commonwealth of Kentucky. The mining sector has a very high location quotient at 8.16 for the 27-county region, with sub-region 3 at 13.54. Sub-region 4 is much lower at 1.20. Utilities, retail trade, health care and government also have LQs above a 1 in East Kentucky.



#### **LOCATION QUOTIENT BY SECTOR EKY REGION SUB-REGION 1 SUB-REGION 2 SUB-REGION 3 SUB-REGION 4 KENTUCKY** Crop and Animal Production 0.12 0.14 0.12 0.07 0.15 0.65 Mining, Quarrying, and Oil and Gas Extraction 9.13 1.20 8.16 12.48 13.54 1.39 Utilities 1.74 1.93 1.90 2.17 1.22 0.88 Construction 0.65 0.34 0.35 0.92 0.87 0.67 0.63 0.68 0.14 0.28 1.49 Manufacturing 1.11 Wholesale Trade 0.55 0.32 0.55 0.76 0.51 0.95 Retail Trade 1.49 1.29 1.60 1.33 1.01 1.43 Transportation and Warehousing 0.91 1.05 1.49 1.00 0.51 1.26 Information 0.49 0.67 0.86 0.67 0.63 0.51 Finance and Insurance 0.66 0.62 0.63 0.71 0.65 0.96 Real Estate and Rental and Leasing 0.46 0.43 0.42 0.51 0.45 0.66 Professional, Scientific, and Technical Services 0.50 0.68 0.33 0.57 0.43 0.63 Management of Companies and Enterprises 0.42 0.43 0.12 0.67 0.24 0.15 Administrative and Support and Waste Management and 0.55 0.40 0.62 0.50 0.63 1.05 Remediation Services **Educational Services** 0.43 0.90 0.31 0.54 0.14 0.62 Health Care and Social Assistance 1.51 1.47 1.87 1.42 1.43 0.96 Arts, Entertainment, and Recreation 0.32 0.21 0.12 0.44 0.37 0.72 Accommodation and Food Services 0.91 0.91 0.70 1.03 0.95 0.89 Other Services (except Public Administration) 0.77 0.72 0.64 0.77 0.85 0.89 Government 1.41 1.53 1.65 1.26 1.35 1.11 Unclassified Industry 0.06 0.05 0.01 0.08 0.07 0.11 Source: EMSI Class of Worker 2016.2

EKYWORKS PAGE 33



**Employment by Occupation**. Occupations with the most workers in the East Kentucky region include office and administrative support occupations, health care practitioners and technical occupations, and sales and related occupations. Life, physical and

social science occupations and farming, fishing and forestry occupations have the fewest jobs in the region. The following table provides additional information about employment by occupation.

EMPLOYMENT BY OC	EMPLOYMENT BY OCCUPATION													
OCCUPATION	OCCUPATION EKY REGIO				SUB-REC	SION 2	SUB-REGION 3		SUB-REGION 4		KY		US	
	JOBS	%	JOBS	%	JOBS	%	JOBS	%	JOBS	%	JOBS	%	JOBS	%
Management Occupations	6,477	4%	1,208	4%	1,138	4%	1,851	4%	2,281	4%	87,113	4%	7,274,405	5%
Business and Financial Operations Occupations	3,817	2%	685	2%	597	2%	1,130	2%	1,404	2%	71,025	4%	7,339,114	5%
Computer and Mathematical Occupations	1,194	1%	422	1%	153	1%	230	0%	389	1%	34,213	2%	4,214,810	3%
Architecture and Engineering Occupations	1,540	1%	245	1%	228	1%	462	1%	606	1%	24,878	1%	2,521,873	2%
Life, Physical, and Social Science Occupations	801	0%	130	0%	116	0%	232	0%	323	1%	10,029	1%	1,208,590	1%
Community and Social Service Occupations	4,105	3%	940	3%	961	3%	993	2%	1,210	2%	33,575	2%	2,475,589	2%
Legal Occupations	865	1%	165	1%	122	0%	342	1%	236	0%	9,613	0%	1,087,731	1%
Education, Training, and Library Occupations	13,179	8%	2,729	9%	2,672	9%	3,484	7%	4,294	7%	109,823	6%	8,696,712	6%
Arts, Design, Entertainment, Sports, and Media Occupations	833	1%	150	1%	148	1%	233	0%	301	1%	17,866	1%	1,999,039	1%
Healthcare Practitioners and Technical Occupations	15,855	10%	2,753	9%	3,057	11%	4,603	10%	5,443	9%	127,244	6%	8,302,478	6%
Healthcare Support Occupations	6,248	4%	985	3%	1,276	5%	1,746	4%	2,241	4%	54,082	3%	4,293,811	3%
Protective Service Occupations	4,484	3%	851	3%	866	3%	1,263	3%	1,505	3%	36,962	2%	3,496,211	2%
Food Preparation and Serving Related Occupations	15,289	9%	2,862	10%	2,229	8%	4,234	9%	5,963	10%	174,837	9%	13,087,674	9%



#### **EMPLOYMENT BY OCCUPATION OCCUPATION EKY REGION** SUB-REGION 1 SUB-REGION 2 **SUB-REGION 3 SUB-REGION 4** KY US **JOBS** % **JOBS** % **JOBS** % **JOBS** % **JOBS** % **JOBS** % % **JOBS** Building and Grounds Cleaning 5.332 3% 3% 952 3% 3% 3% 887 1.536 1.957 60.546 3% 4,970,875 3% and Maintenance Occupations Personal Care and Service 1,035 4.529 3% 886 3% 1.102 4% 2% 1.506 3% 56.855 3% 5.010.981 3% Occupations Sales and Related Occupations 16,449 10% 2.967 10% 2.506 9% 5.223 11% 5.754 10% 180.814 9% 14.901.628 10% Office and Administrative Support 24,321 15% 4,459 15% 4,428 16% 7,143 15% 8.291 14% 298,798 15% 23,582,205 16% Occupations Farming, Fishing, and Forestry 292 0% 0% 49 0% 0% 0% 1% 68 55 120 10.784 1.114.086 1% Occupations Construction and Extraction 7.663 5% 1.235 4% 1.387 5% 2.765 6% 2.276 4% 71.801 4% 5.797.013 4% Occupations Installation, Maintenance, and 4% 4% 7,218 4% 1,210 4% 1,225 4% 2,343 5% 2,440 84.784 5,639,206 4% Repair Occupations **Production Occupations** 7.722 5% 1.380 5% 615 2% 1.562 3% 4.165 7% 197.379 10% 9.177.085 6% Transportation and Material 12.821 8% 7% 8% 1.968 7% 2,125 3.994 9% 4.734 8% 177,095 9% 9,802,435 Moving Occupations Military Occupations 1,777 1% 370 1% 348 1% 514 1% 545 1% 54,260 3% 2,098,652 1% **TOTALS** 162,812 29,555 28,301 46,970 57,986 1,984,376 148.092.204 Source: EMSI Class of Worker 2016.2

Occupational Location Quotients. While the mining sector has a very high location quotient in the region, occupational location quotients do not indicate a similar dominance. This is likely because mining occupations are found in several

occupational groups. Health care practitioners and technical occupations have the highest LQ at 1.74, while farming, fishing and forestry occupations are lowest at 0.24.



## LOCATION QUOTIENT BY OCCUPATION

	EKY REGION	SUB-REGION 1	SUB-REGION 2	SUB-REGION 3	SUB-REGION 4	KENTUCKY
Management Occupations	0.81	0.83	0.82	0.80	0.80	0.89
Business and Financial Operations Occupations	0.47	0.47	0.43	0.49	0.49	0.72
Computer and Mathematical Occupations	0.26	0.50	0.19	0.17	0.24	0.61
Architecture and Engineering Occupations	0.56	0.49	0.47	0.58	0.61	0.74
Life, Physical, and Social Science Occupations	0.60	0.54	0.50	0.60	0.68	0.62
Community and Social Service Occupations	1.51	1.90	2.03	1.26	1.25	1.01
Legal Occupations	0.72	0.76	0.58	0.99	0.55	0.66
Education, Training, and Library Occupations	1.38	1.57	1.61	1.26	1.26	0.94
Arts, Design, Entertainment, Sports, and Media Occupations	0.38	0.38	0.39	0.37	0.39	0.67
Healthcare Practitioners and Technical Occupations	1.74	1.66	1.93	1.75	1.67	1.14
Healthcare Support Occupations	1.32	1.15	1.56	1.28	1.33	0.94
Protective Service Occupations	1.17	1.22	1.30	1.14	1.10	0.79
Food Preparation and Serving Related Occupations	1.06	1.10	0.89	1.02	1.16	1.00
Building and Grounds Cleaning and Maintenance Occupations	0.98	0.89	1.00	0.97	1.01	0.91
Personal Care and Service Occupations	0.82	0.89	1.15	0.65	0.77	0.85
Sales and Related Occupations	1.00	1.00	0.88	1.11	0.99	0.91
Office and Administrative Support Occupations	0.94	0.95	0.98	0.96	0.90	0.95
Farming, Fishing, and Forestry Occupations	0.24	0.31	0.23	0.16	0.28	0.72
Construction and Extraction Occupations	1.20	1.07	1.25	1.50	1.00	0.92
Installation, Maintenance, and Repair Occupations	1.16	1.08	1.14	1.31	1.11	1.12
Production Occupations	0.77	0.75	0.35	0.54	1.16	1.61
Transportation and Material Moving Occupations	1.19	1.01	1.13	1.28	1.23	1.35
Military Occupations	0.77	0.88	0.87	0.77	0.66	1.93

EKY**WORKS** 

**PAGE 37** 

**Earnings by Sector**. The average annual earnings for all industries in the East Kentucky region is almost \$46,000, which is approximately 13 percent lower than Kentucky's average and almost 28 percent lower than the U.S. Earnings in the mining sector average \$75,000 for the region, with sub-

regions 2 and 3 averaging \$76,000. However, all subregion averages are below the Commonwealth and the U.S. for mining. The following table provides additional details about average earnings.

AVERAGE EARNINGS BY SECTOR							
	EKY REGION	SUB- REGION 1	SUB- REGION 2	SUB- REGION 3	SUB- REGION 4	KENTUCKY	US
Crop and Animal Production	\$25,259	\$19,324	\$16,549	\$57,128	\$20,368	\$33,885	\$36,223
Mining, Quarrying, and Oil and Gas Extraction	\$75,006	\$71,999	\$76,303	\$76,346	\$67,853	\$81,754	\$121,875
Utilities	\$102,673	\$84,762	\$80,388	\$100,040	\$137,703	\$112,634	\$135,745
Construction	\$56,755	\$44,149	\$40,266	\$47,410	\$67,706	\$60,614	\$67,418
Manufacturing	\$67,917	\$46,394	\$44,411	\$54,428	\$78,826	\$69,680	\$79,188
Wholesale Trade	\$60,189	\$37,278	\$60,595	\$60,339	\$67,138	\$69,919	\$84,294
Retail Trade	\$28,309	\$26,714	\$28,752	\$28,656	\$28,669	\$30,900	\$35,493
Transportation and Warehousing	\$63,902	\$51,161	\$54,222	\$59,684	\$72,749	\$60,389	\$62,342
Information	\$52,355	\$47,240	\$48,955	\$56,073	\$51,962	\$63,554	\$112,607
Finance and Insurance	\$48,748	\$46,777	\$45,832	\$52,206	\$48,057	\$78,042	\$116,624
Real Estate and Rental and Leasing	\$37,475	\$38,376	\$35,952	\$41,500	\$34,020	\$45,170	\$61,652
Professional, Scientific, and Technical Services	\$55,473	\$37,150	\$56,625	\$58,563	\$66,503	\$70,460	\$102,701
Management of Companies and Enterprises	\$64,936	\$79,865	\$55,032	\$57,544	\$62,291	\$114,523	\$137,791
Administrative and Support and Waste Management and Remediation Services	\$33,150	\$32,437	\$28,133	\$31,485	\$36,863	\$33,535	\$43,609
Educational Services	\$33,425	\$24,294	\$32,758	\$46,150	\$24,207	\$32,714	\$47,600
Health Care and Social Assistance	\$53,188	\$45,687	\$47,663	\$57,869	\$56,888	\$55,340	\$56,501
Arts, Entertainment, and Recreation	\$17,356	\$10,377	\$19,463	\$19,436	\$16,981	\$26,007	\$42,120
Accommodation and Food Services	\$15,886	\$15,048	\$16,227	\$15,999	\$16,071	\$17,908	\$22,247
Other Services (except Public Administration)	\$25,984	\$20,879	\$26,253	\$29,234	\$25,701	\$29,255	\$35,153
Government	\$48,921	\$50,384	\$46,049	\$50,926	\$48,263	\$59,973	\$71,580
Unclassified Industry	\$59,264	Insf. Data	Insf. Data	Insf. Data	Insf. Data	\$62,734	\$58,466
AVERAGE ALL INDUSTRIES	\$45,853	\$40,948	\$43,489	\$46,941	\$48,626	\$52,477	\$63,246

**Earnings by Occupation**. Management and legal occupations have the highest average hourly earnings in the region, while food preparation and serving and personal care and service occupations have the lowest earnings. The

average hourly earnings of all occupations is \$17.53, which is below Kentucky at \$19.13 and the U.S. at \$22.57.

		SUB-	SUB-	SUB-	SUB-		
	EKY REGION	REGION 1	REGION 2	REGION 3	REGION 4	KENTUCKY	US
Management Occupations	\$37.04	\$35.41	\$35.53	\$38.59	\$37.37	\$43.29	\$53.83
Business and Financial Operations Occupations	\$24.16	\$22.72	\$22.98	\$24.45	\$25.18	\$28.66	\$34.91
Computer and Mathematical Occupations	\$25.31	\$25.12	\$22.55	\$25.18	\$26.63	\$30.92	\$40.20
Architecture and Engineering Occupations	\$29.59	\$28.03	\$28.23	\$29.09	\$31.20	\$33.22	\$39.27
Life, Physical, and Social Science Occupations	\$24.27	\$24.59	\$23.03	\$24.08	\$24.75	\$26.16	\$33.63
Community and Social Service Occupations	\$17.82	\$17.64	\$17.24	\$18.59	\$17.79	\$19.57	\$21.82
Legal Occupations	\$32.09	\$30.09	\$33.44	\$33.43	\$30.77	\$34.87	\$49.14
Education, Training, and Library Occupations	\$21.38	\$21.09	\$20.87	\$21.65	\$21.68	\$23.37	\$24.79
Arts, Design, Entertainment, Sports, and Media Occupations	\$15.56	\$14.18	\$14.62	\$14.86	\$17.31	\$19.76	\$26.86
Healthcare Practitioners and Technical Occupations	\$28.77	\$26.15	\$26.74	\$28.78	\$31.06	\$31.73	\$36.57
Healthcare Support Occupations	\$11.74	\$10.94	\$11.32	\$12.22	\$11.95	\$12.94	\$13.87
Protective Service Occupations	\$14.95	\$14.56	\$14.77	\$14.63	\$15.55	\$16.76	\$21.29
Food Preparation and Serving Related Occupations	\$9.05	\$8.83	\$9.22	\$9.31	\$8.90	\$9.60	\$10.75
Building and Grounds Cleaning and Maintenance Occupations	\$10.46	\$10.36	\$10.16	\$10.43	\$10.68	\$11.18	\$12.72
Personal Care and Service Occupations	\$10.17	\$10.04	\$9.95	\$10.56	\$10.14	\$10.67	\$12.02
Sales and Related Occupations	\$12.35	\$12.00	\$12.02	\$12.28	\$12.76	\$16.03	\$18.80
Office and Administrative Support Occupations	\$13.55	\$13.05	\$13.02	\$13.87	\$13.87	\$15.44	\$17.12
Farming, Fishing, and Forestry Occupations	\$13.36	\$13.34	\$13.55	\$14.06	\$12.99	\$12.95	\$12.38
Construction and Extraction Occupations	\$21.51	\$21.53	\$21.96	\$21.76	\$20.87	\$20.49	\$22.48
Installation, Maintenance, and Repair Occupations	\$18.89	\$17.81	\$18.96	\$19.73	\$18.55	\$20.57	\$21.73
Production Occupations	\$15.01	\$12.87	\$14.07	\$14.32	\$16.14	\$16.69	\$17.10
Transportation and Material Moving Occupations	\$16.53	\$15.78	\$16.73	\$17.05	\$16.30	\$16.14	\$16.64
Military Occupations	\$13.88	\$13.74	\$13.88	\$13.91	\$13.93	\$13.87	\$18.1
AVERAGE ALL OCCUPATIONS	\$17.53	\$16.68	\$17.20	\$17.93	\$17.81	\$19.13	\$22.57

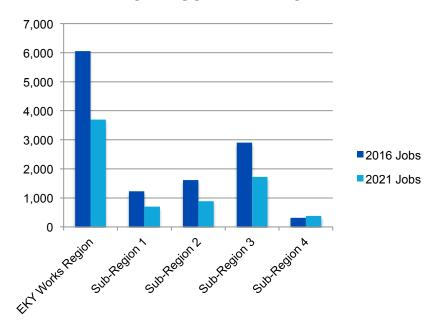
EKYWORKS PAGE 38

Occupational Employment in Key Sectors. As the mining industry continues to decline, it is critical to understand the occupations employed in that sector, as well as occupations in other key sectors that might utilize similar skills. Following is an exploration of occupational employment in the mining, manufacturing, construction, and transportation and warehousing sectors.

Mining Sector. Employment in mining currently totals approximately 6,000 in the East Kentucky region, with that number projected to fall below 4,000 by 2021. In the mining sector, extraction workers represent the largest occupation, followed by construction trades workers and material moving workers. Top executives and engineers have the highest median earnings, with financial clerks and other production occupations reporting the lowest earnings. All of the top 15

mining occupations are projected to decline by 30 percent or more by 2021.

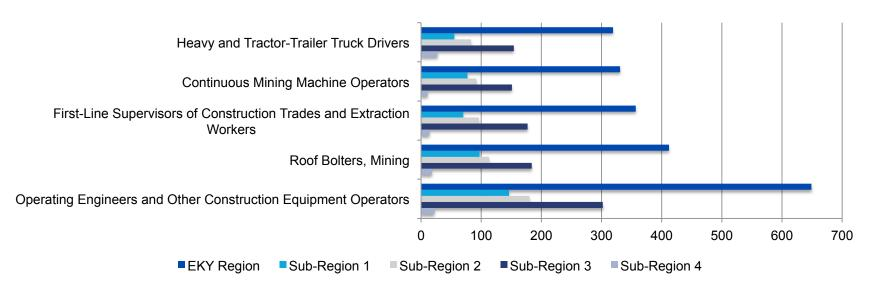
#### MINING INDUSTRY EMPLOYMENT



TOP 15 (	OCCUPATIONS BY EMPLOYMENT IN MINING				
soc	DESCRIPTION	2016 JOBS	2021 JOBS	% CHANGE	MEDIAN EARNINGS
47-5000	Extraction Workers	1,353	808	(40%)	\$23.28
47-2000	Construction Trades Workers	1,041	587	(44%)	\$19.31
53-7000	Material Moving Workers	921	500	(46%)	\$14.25
49-9000	Other Installation, Maintenance, and Repair Occupations	384	236	(39%)	\$17.60

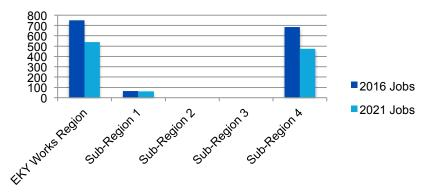
TOP 15 OCCUPATIONS BY EMPLOYMENT IN MINING							
SOC	DESCRIPTION	2016 JOBS	2021 JOBS	% CHANGE	MEDIAN EARNINGS		
47-1000	Supervisors of Construction and Extraction Workers	357	221	(38%)	\$29.3		
53-3000	Motor Vehicle Operators	329	231	(30%)	\$14.77		
49-3000	Vehicle and Mobile Equipment Mechanics, Installers, and Repairers	252	142	(44%)	\$15.7		
51-9000	Other Production Occupations	173	109	(37%)	\$13.58		
17-2000	Engineers	138	83	(40%)	\$33.6		
11-1000	Top Executives	101	72	(29%)	\$35.1		
51-4000	Metal Workers and Plastic Workers	91	59	(35%)	\$15.6		
49-1000	Supervisors of Installation, Maintenance, and Repair Workers	82	48	(41%)	\$24.7		
13-1000	Business Operations Specialists	73	49	(33%)	\$22.5		
43-3000	Financial Clerks	65	44	(32%)	\$13.2		
51-1000	Supervisors of Production Workers	60	38	(37%)	\$22.6		

## MINING INDUSTRY TOP OCCUPATIONS



Primary Metals Sector. Employment in Primary Metals totals more than 700 in the region and is projected to lose more than 200 jobs over the next five years. The sector is concentrated in sub-region 4, with sub-regions 2 and 3 having no jobs in the sector. Industrial machinery mechanics and rolling machine setters, operators, and tenders are the largest occupational groups in the sector, with both expected to decline by approximately 30 percent. None of the top 15 occupations are projected to grow through 2021. The highest median earnings are paid to electricians and crane and tower operators, while

# PRIMARY METALS INDUSTRY EMPLOYMENT

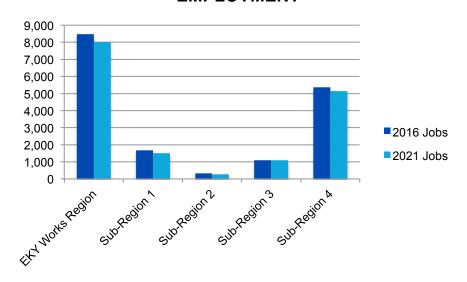


cutting, punching and press machine setters and helpers – production workers earn the least.

SOC	DESCRIPTION	2016 JOBS	2021 JOBS	% CHANGE	MEDIAN EARNINGS
49-9041	Industrial Machinery Mechanics	84	60	(29%)	\$20.3
51-4023	Rolling Machine Setters, Operators, and Tenders, Metal and Plastic	70	48	(31%)	\$18.52
51-4052	Pourers and Casters, Metal	49	27	(45%)	\$22.8
51-1011	First-Line Supervisors of Production and Operating Workers	41	29	(29%)	\$22.6
51-9198	HelpersProduction Workers	35	25	(29%)	\$12.1
51-4051	Metal-Refining Furnace Operators and Tenders	34	26	(24%)	\$19.3
51-4021	Extruding and Drawing Machine Setters, Operators, & Tenders, Metal & Plastic	27	17	(37%)	\$16.2
51-9061	Inspectors, Testers, Sorters, Samplers, and Weighers	25	18	(28%)	\$15.2
53-7021	Crane and Tower Operators	21	14	(33%)	\$23.6
53-7051	Industrial Truck and Tractor Operators	20	13	(35%)	\$15.1
49-9071	Maintenance and Repair Workers, General	18	15	(17%)	\$13.8
47-2111	Electricians	15	13	(13%)	\$25.3
51-4121	Welders, Cutters, Solderers, and Brazers	15	11	(27%)	\$14.5
51-4031	Cutting, Punching, & Press Machine Setters, Operators, & Tenders, Metal & Plastic	12	<10	(25%)	\$11.7
51-4191	Heat Treating Equipment Setters, Operators, and Tenders, Metal and Plastic	12	<10	(42%)	\$17.0

Manufacturing Sector. Employment in manufacturing totals more than 8,000 in the region and is projected to see a slight decline over the next five years. More than 5,000 of those manufacturing jobs are in sub-region 4, with sub-region 2 having only about 300 jobs in manufacturing. Other production occupations and metal and plastics workers are the largest occupational groups in the sector, with both expected to decline. Food processing workers and woodworkers are the only occupations among the top 15 that are projected to grow through 2021. The highest median earnings are paid to top executives and operations specialties managers, while food processing workers and textile, apparel, and furnishings workers earn the least.

# MANUFACTURING INDUSTRY EMPLOYMENT



# SOC DESCRIPTION 2016 JOBS 2021 JOBS % CHANGE 51-9000 Other Production Occupations 1,600 1,538 (4%) 51-4000 Metal Workers and Plastic Workers 867 739 (15%) 53-7000 Material Moving Workers 863 812 (6%) 40,0000 Other legislation Maintanance and Papeir Occupations 577 551 (5%)

51-9000	Other Production Occupations	1,600	1,538	(4%)	\$13.58
51-4000	Metal Workers and Plastic Workers	867	739	(15%)	\$15.60
53-7000	Material Moving Workers	863	812	(6%)	\$14.25
49-9000	Other Installation, Maintenance, and Repair Occupations	577	551	(5%)	\$17.60
51-2000	Assemblers and Fabricators	569	499	(12%)	\$12.52
51-1000	Supervisors of Production Workers	437	411	(6%)	\$22.61
51-3000	Food Processing Workers	418	440	5%	\$9.81
51-6000	Textile, Apparel, and Furnishings Workers	368	331	(10%)	\$9.96
53-3000	Motor Vehicle Operators	275	267	(3%)	\$14.77
51-7000	Woodworkers	246	249	1%	\$11.24
43-5000	Material Recording, Scheduling, Dispatching, and Distributing Workers	184	176	(4%)	\$12.51

**MEDIAN EARNINGS** 

**Operations Specialties Managers** 

11-3000



\$34.88

TOP 15 O	CCUPATIONS BY EMPLOYMENT IN MANUFACTURIN	IG			
soc	DESCRIPTION	2016 JOBS	2021 JOBS	% CHANGE	MEDIAN EARNINGS
17-2000	Engineers	176	167	(5%)	\$33.68
47-2000	Construction Trades Workers	161	157	(2%)	\$19.31
11-1000	Top Executives	149	145	(3%)	\$35.19

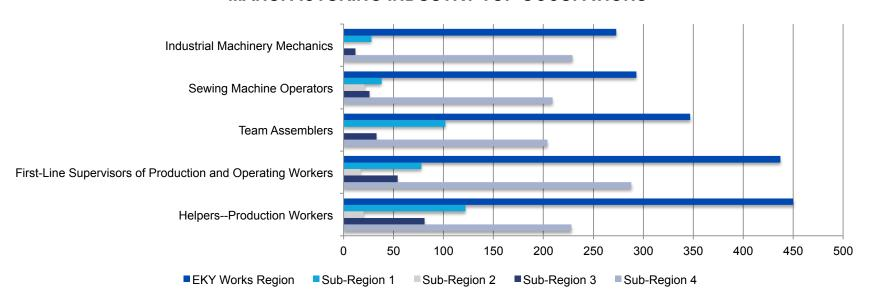
144

135

Source: EMSI Class of Worker 2016.2

(6%)

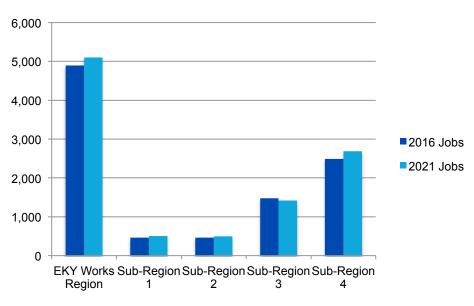
#### MANUFACTURING INDUSTRY TOP OCCUPATIONS



Construction Sector. Regional construction employment, which currently totals just under 5,000, is projected to grow slightly over the next five years. Construction trade workers represent the largest occupational group in the sector, followed by other installation, maintenance, and repair occupations. All but two of the top 15 occupational groups are expected to grow through 2021, with helpers, construction trades and financial clerks projected to decline. Top executives and other management occupations have the highest median earnings in the sector, with other office and administrative support workers and financial clerks seeing the lowest earnings.

Other Construction and Related Workers

#### **CONSTRUCTION INDUSTRY EMPLOYMENT**



#### TOP 15 OCCUPATIONS BY EMPLOYMENT IN CONSTRUCTION % CHANGE SOC **DESCRIPTION 2016 JOBS 2021 JOBS MEDIAN EARNINGS** 47-2000 **Construction Trades Workers** 2,457 2,556 4% \$19.31 49-9000 Other Installation, Maintenance, and Repair Occupations 395 5% \$17.60 375 Supervisors of Construction and Extraction Workers 47-1000 370 391 6% \$29.35 47-3000 Helpers, Construction Trades 192 185 (4%)\$13.35 11-9000 Other Management Occupations 170 188 \$30.41 11% 53-3000 Motor Vehicle Operators 166 181 9% \$14.77 43-6000 Secretaries and Administrative Assistants 129 130 1% \$13.33 43-3000 Financial Clerks (3%)\$13.24 114 111 11-1000 Top Executives \$35.19 110 115 5% 43-9000 \$12.38 Other Office and Administrative Support Workers 99 100 1% 53-7000 Material Moving Workers 78 84 8% \$14.25

68

75

10%

47-4000

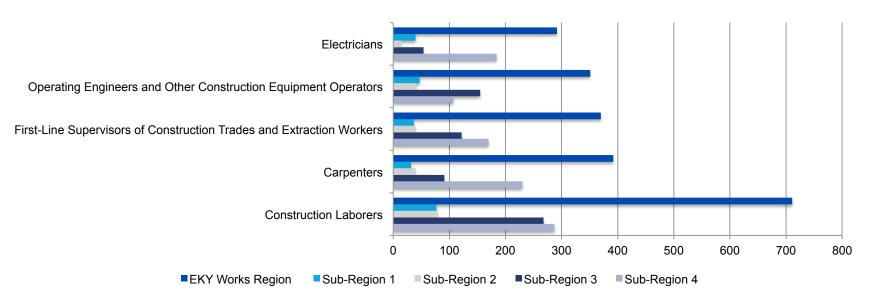
\$13.93



## **TOP 15 OCCUPATIONS BY EMPLOYMENT IN CONSTRUCTION**

soc	DESCRIPTION	2016 JOBS	2021 JOBS	% CHANGE	MEDIAN EARNINGS
13-1000	Business Operations Specialists	62	65	5%	\$22.53
49-3000	Vehicle and Mobile Equipment Mechanics, Installers, and Repairers	54	59	9%	\$15.71
51-4000	Metal Workers and Plastic Workers	52	53	2%	\$15.60
				Source: EMS	I Class of Worker 2016.2

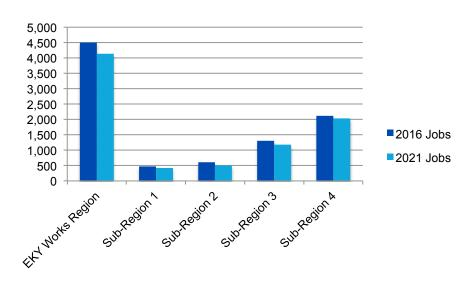
#### **CONSTRUCTION INDUSTRY TOP OCCUPATIONS**





Transportation/Warehousing Sector. Employment in transportation and warehousing is approximately 4,500 in the region, with more than 2,000 of those jobs in sub-region 4. The sector is expected to lose almost 500 jobs over the next five years. Heavy and tractor-trailer truck drivers dominate the occupational profile, followed by laborers and freight, stock and material movers. All of the top 15 occupations are projected to decline, with the exception of captains, mates and pilots of water vessels, which also has the highest earnings in the sector. Other top earners are general and operations managers and railroad conductors and yardmasters, with laborers and freight, stock and material movers and office clerks earning the least.

# TRANSPORTATION & WAREHOUSING INDUSTRY EMPLOYMENT



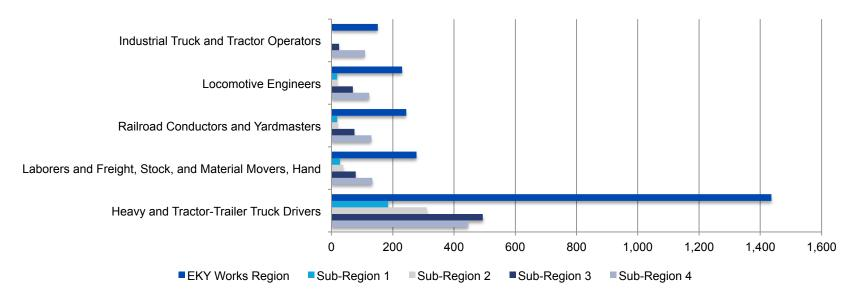
TOP 15 (	TOP 15 OCCUPATIONS BY EMPLOYMENT IN TRANSPORTATION/WAREHOUSING								
soc	DESCRIPTION	2016 JOBS	2021 JOBS	% CHANGE	MEDIAN EARNINGS				
53-3032	Heavy and Tractor-Trailer Truck Drivers	1,436	1,264	(12%)	\$16.01				
53-7062	Laborers and Freight, Stock, and Material Movers, Hand	278	250	(10%)	\$10.38				
53-4031	Railroad Conductors and Yardmasters	244	234	(4%)	\$29.73				
53-4011	Locomotive Engineers	231	222	(4%)	\$28.67				
53-7051	Industrial Truck and Tractor Operators	151	122	(19%)	\$15.16				
53-4021	Railroad Brake, Signal, and Switch Operators	120	115	(4%)	\$17.92				
49-3043	Rail Car Repairers	98	92	(6%)	\$24.02				
53-3033	Light Truck or Delivery Services Drivers	96	88	(8%)	\$13.15				
53-1031	First-Line Supervisors of Transportation and Material-Moving Machine and	92	84	(9%)	\$24.38				



## TOP 15 OCCUPATIONS BY EMPLOYMENT IN TRANSPORTATION/WAREHOUSING

soc	DESCRIPTION	2016 JOBS	2021 JOBS	% CHANGE	MEDIAN EARNINGS
	Vehicle Operators				
49-3031	Bus and Truck Mechanics and Diesel Engine Specialists	89	79	(11%)	\$15.83
11-1021	General and Operations Managers	60	57	(5%)	\$32.90
43-9061	Office Clerks, General	55	52	(5%)	\$12.08
47-4061	Rail-Track Laying and Maintenance Equipment Operators	53	52	(2%)	\$22.02
53-5021	Captains, Mates, and Pilots of Water Vessels	53	59	11%	\$44.06
43-5032	Dispatchers, Except Police, Fire, and Ambulance	52	52	0%	\$15.63

#### TRANSPORTATION & WAREHOUSING INDUSTRY TOP OCCUPATIONS



f data

Compatible Occupations. As previously discussed, the deep decline of the mining industry requires exploration of new opportunities for thousands of workers. One approach is to determine other occupations that utilize similar skills to those found in the mining industry. Following is information on nine of the top mining occupations, along with potential compatible occupations and the top knowledge and skills competencies for each. The occupations explored include the following:

#### **KEY MINING OCCUPATIONS**

- Operating Engineer
- Construction Laborer
- Supervisor of Extraction Workers
- Roof Bolter, Mining
- Continuous Mining Machine Operator
- Load Machine Operator
- Mine Cutting Machine Operator
- Mine Shuttle Operator
- Helper Extraction Worker

Knowledge refers to information of a factual or procedural nature which impacts job performance, while skills competencies relate to

the proficient manual, verbal or mental manipulation of data or things and can be readily measured by a performance test. Abilities are those competencies that relate to performing an observable activity at the present time. All occupations have a defined set of KSAs.

Operating Engineer. More than 1,200 operating engineers are currently employed in the mining sector in East Kentucky, with median hourly earnings of \$17.37. Many of the compatible occupations for this position are in the heavy construction sector, with six of the ten top occupations paying higher earnings than those earned by operating engineers.





## **OPERATING ENGINEER**

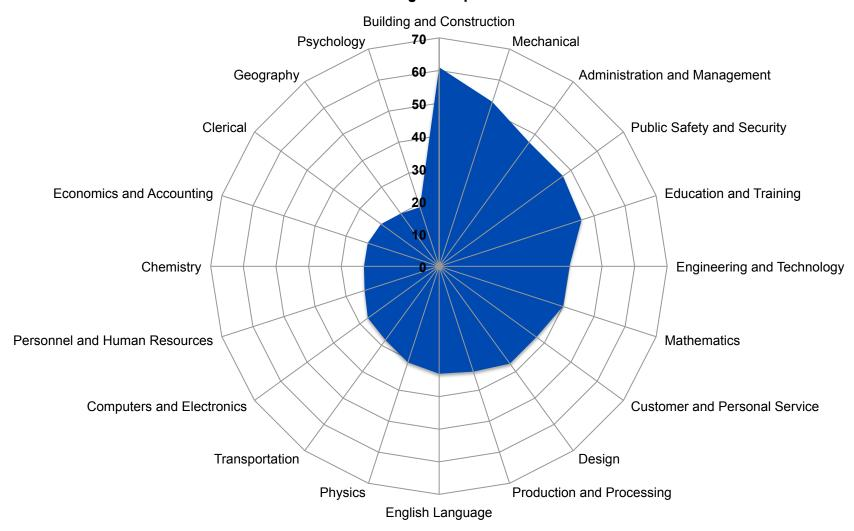
#### **Top Compatible Occupations**

OCCUPATION	MEDIAN HOURLY EARNINGS	2016 JOBS	2021 JOBS	2016-2021 CHANGE	2016-2021 ESTIMATED ANNUAL OPENINGS	COMPATIBILITY INDEX
Paving, Surfacing, and Tamping Equipment Operators	\$12.58	116	121	5	4	97
Crane and Tower Operators	\$23.64	73	67	(6)	3	97
Earth Drillers, Except Oil and Gas	\$18.65	65	52	(13)	2	97
Pile-Driver Operators	\$24.19	<10	<10	0	0	97
Dredge Operators	\$21.88	<10	<10	0	0	96
Hoist and Winch Operators	\$17.36	<10	<10	(2)	0	96
Welding, Soldering, and Brazing Machine Setters, Operators, and Tenders	\$13.70	19	15	(4)	1	96
Rail-Track Laying and Maintenance Equipment Operators	\$22.02	61	60	(1)	2	96
Logging Equipment Operators	\$17.30	44	35	(9)	1	96
Industrial Truck and Tractor Operators	\$15.16	670	623	(47)	18	96



## **OPERATING ENGINEER**

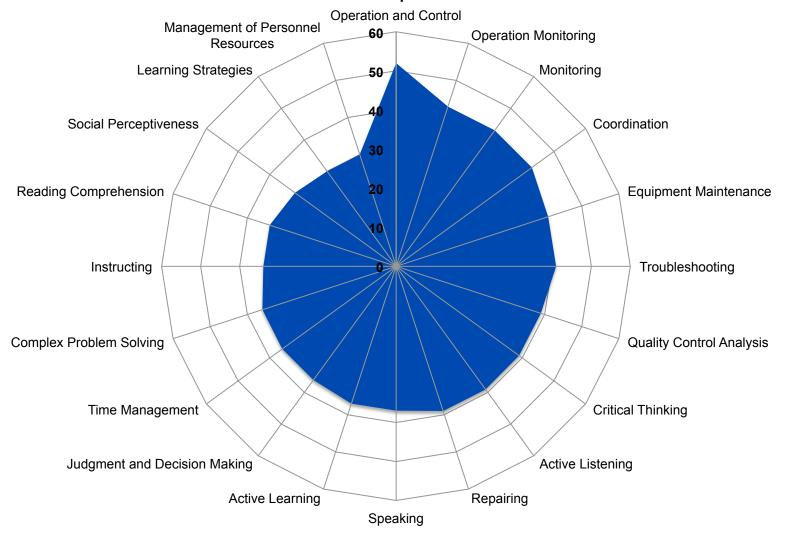
#### **Knowledge Competencies**





#### **OPERATING ENGINEER**

#### **Skills Competencies**



Construction Laborer. With almost 1,000 jobs and median earnings of \$17.54, the construction laborer occupation is expected to see limited growth over the next five years. Compatible occupations are found in the mining and construction sectors, with six of the ten compatible occupations earning less than the construction laborer.



## **CONSTRUCTION LABORER**

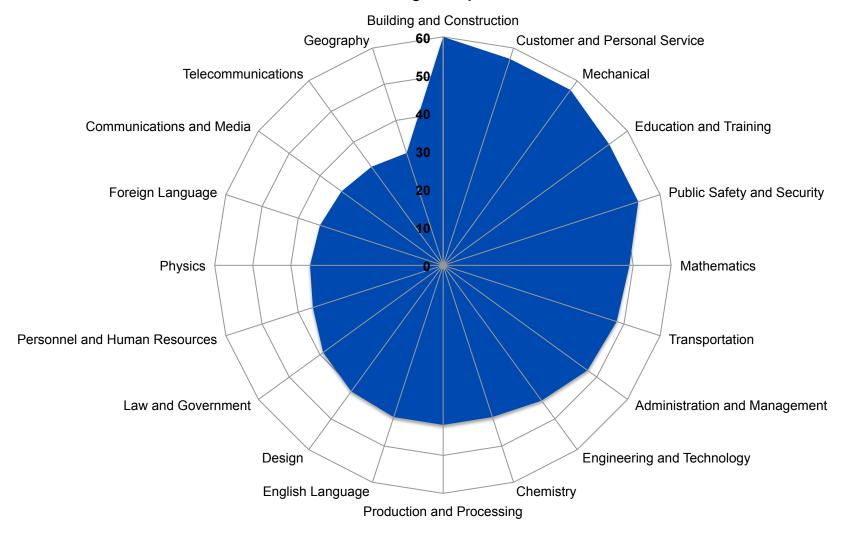
#### **Top Compatible Occupations**

EARNINGS			CHANGE	ESTIMATED ANNUAL OPENINGS	COMPATIBILITY INDEX
\$19.04	13	18	5	1	96
\$13.11	45	45	0	1	96
\$16.20	113	139	26	7	96
\$12.23	74	69	(5)	2	96
\$23.57	279	124	(155)	2	96
\$24.26	82	77	(5)	1	96
\$14.33	14	15	1	1	96
\$12.58	116	121	5	4	95
\$20.59	<10	<10	0	0	95
\$11.68	<10	<10	0	0	95
	\$13.11 \$16.20 \$12.23 \$23.57 \$24.26 \$14.33 \$12.58 \$20.59	\$13.11 45 \$16.20 113 \$12.23 74 \$23.57 279 \$24.26 82 \$14.33 14 \$12.58 116 \$20.59 <10	\$13.11 45 45 \$16.20 113 139 \$12.23 74 69 \$23.57 279 124 \$24.26 82 77 \$14.33 14 15 \$12.58 116 121 \$20.59 <10 <10	\$13.11	\$13.11



#### **CONSTRUCTION LABORER**

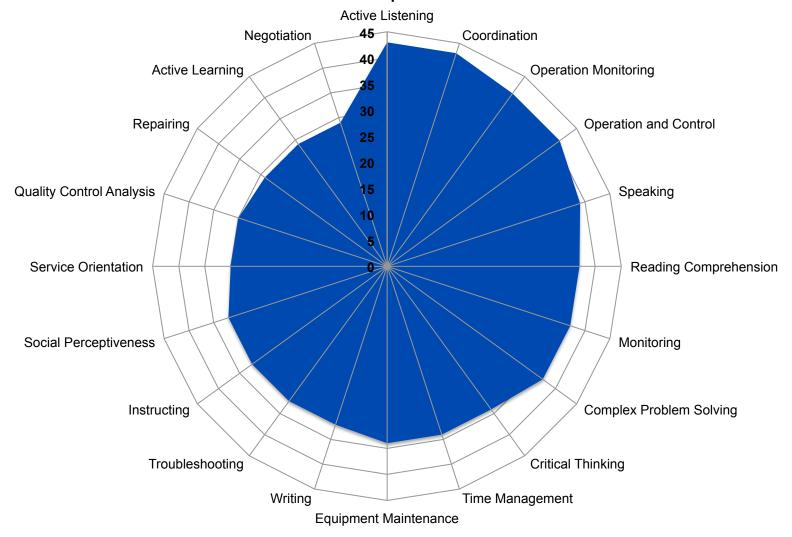
#### **Knowledge Competencies**





## **CONSTRUCTION LABORER**

#### **Skills Competencies**



Supervisor of Extraction Workers. The mining industry employs more than 900 supervisors of extraction workers, but more than 100 of those positions are expected to be eliminated over the next five years. With high median earnings of \$29.35, compatible occupations span several sectors, including production, transportation and energy. However, only solar energy installation managers have comparable earnings.



#### **SUPERVISOR OF EXTRACTION WORKERS**

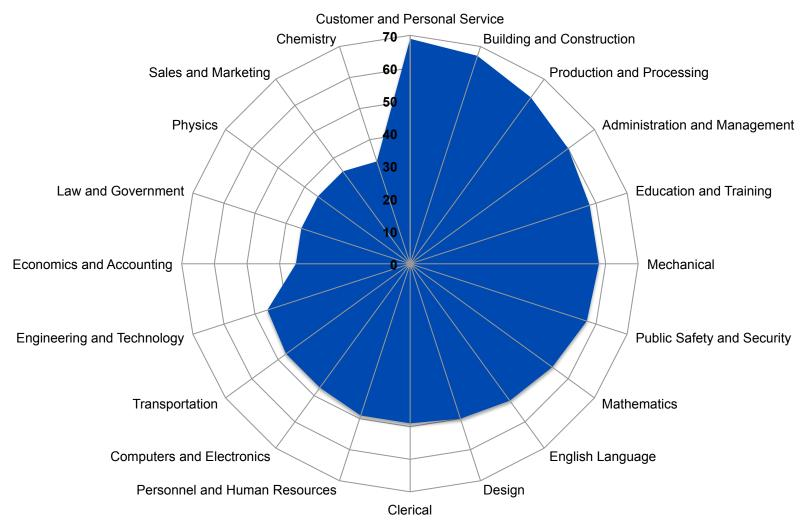
Top	Compatible	<b>Occupations</b>
-----	------------	--------------------

OCCUPATION	MEDIAN HOURLY Earnings	2016 JOBS	2021 JOBS	2016-2021 CHANGE	2016-2021 ESTIMATED ANNUAL OPENINGS	COMPATIBILITY INDEX
Solar Energy Installation Managers	\$29.35	906	790	(116)	13	96
First-Line Supervisors of Landscaping, Lawn Service, and Groundskeeping Workers	\$15.70	79	82	3	3	96
First-Line Supervisors of Production and Operating Workers	\$22.61	727	677	(50)	13	96
Non-Destructive Testing Specialists	\$19.68	36	36	0	1	94
Freight and Cargo Inspectors	\$33.61	32	31	(1)	1	94
First-Line Supervisors of Helpers, Laborers, and Material Movers, Hand	\$19.06	151	143	(8)	5	94
First-Line Supervisors of Transportation and Material-Moving Machine and Vehicle Operators	\$24.38	331	309	(22)	11	94
Recycling Coordinators	\$19.06	151	143	(8)	5	94
Weatherization Installers and Technicians	\$16.13	22	22	0	1	94
Mechanical Engineering Technicians	\$18.45	16	15	(1)	1	94
					Source: EMSI Cla	ss of Worker 2016.2



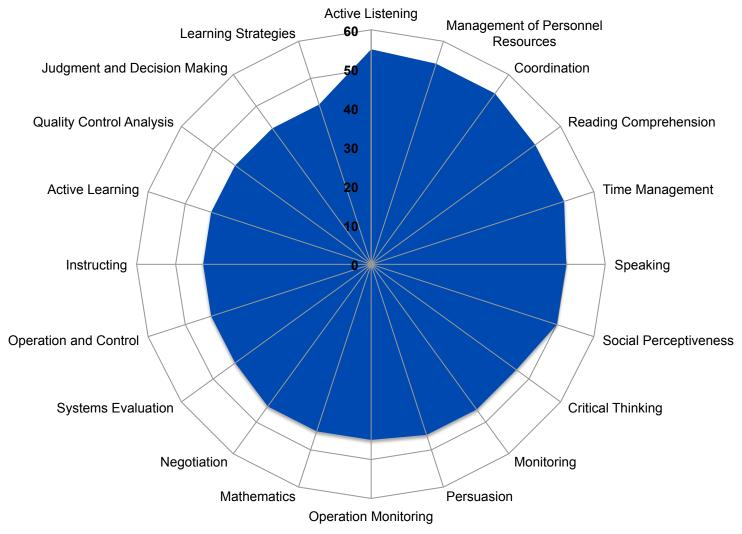
## SUPERVISOR OF EXTRACTION WORKERS

## **Knowledge Competencies**

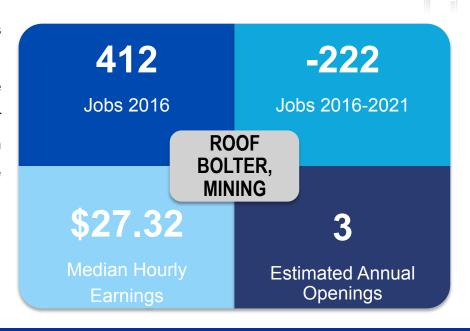


#### SUPERVISOR OF EXTRACTION WORKERS

## **Skills Competencies**



Roof Bolter, Mining. Approximately 400 mining industry positions are roof bolters, who have median hourly earnings of \$27.32. However, more than half of these positions are projected to be eliminated by 2021. Many of the top compatible occupations for roof bolters are also in the mining industry, with the transportation and heavy construction sectors. None of the compatible occupations have earnings as high as those paid to roof bolters.



## **ROOF BOLTER, MINING**

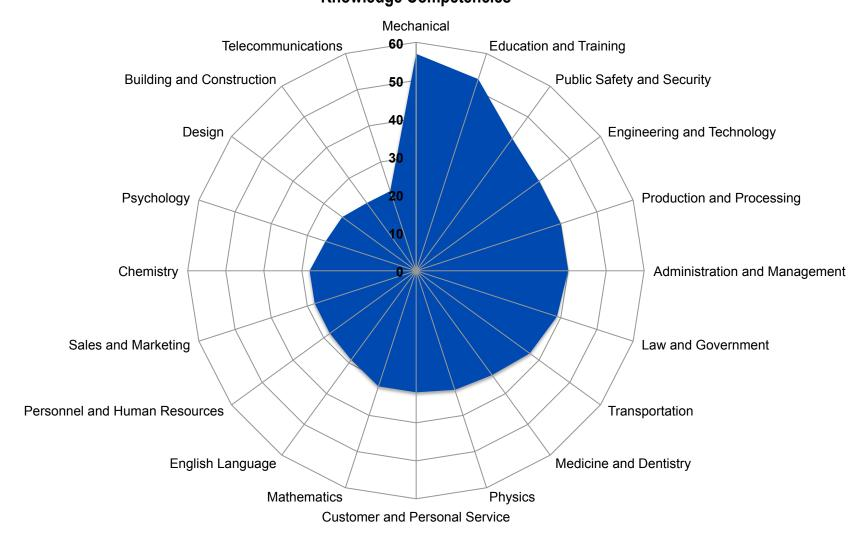
#### **Top Compatible Occupations**

OCCUPATION	MEDIAN HOURLY EARNINGS	2016 JOBS	2021 JOBS	2016-2021 CHANGE	2016-2021 ESTIMATED ANNUAL OPENINGS	COMPATIBILITY INDEX
Loading Machine Operators, Underground Mining	\$23.57	279	124	(155)	2	96
Mine Cutting and Channeling Machine Operators	\$27.00	172	87	(85)	2	96
Roustabouts, Oil and Gas	\$12.23	74	69	(5)	2	96
Rock Splitters, Quarry	\$19.04	13	18	5	1	95
Paving, Surfacing, and Tamping Equipment Operators	\$12.58	116	121	5	4	95
HelpersExtraction Workers	\$15.04	149	118	(31)	3	95
Industrial Truck and Tractor Operators	\$15.16	670	623	(47)	18	95
Tree Trimmers and Pruners	\$11.87	145	153	8	7	95
Hoist and Winch Operators	\$17.36	<10	<10	(2)	0	95
Rail-Track Laying and Maintenance Equipment Operators	\$22.02	61	60	(1)	2	95

**EKYWORKS** 



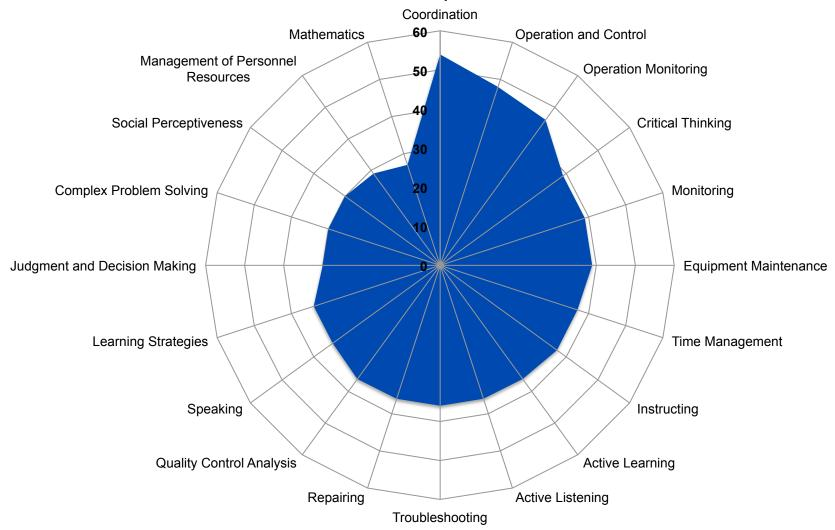
# ROOF BOLTERS, MINING Knowledge Competencies





## **ROOF BOLTERS, MINING**

#### **Skills Competencies**



Continuous Mining Machine Operator. While current employment of continuous mining machine operators is at more than 300, more than half of those jobs are expected to be eliminated by 2021. Median hourly earnings for the occupation are



**PAGE 61** 

#### **CONTINUOUS MINING MACHINE OPERATOR**

industry, others are in transportation and construction.

#### **Top Compatible Occupations**

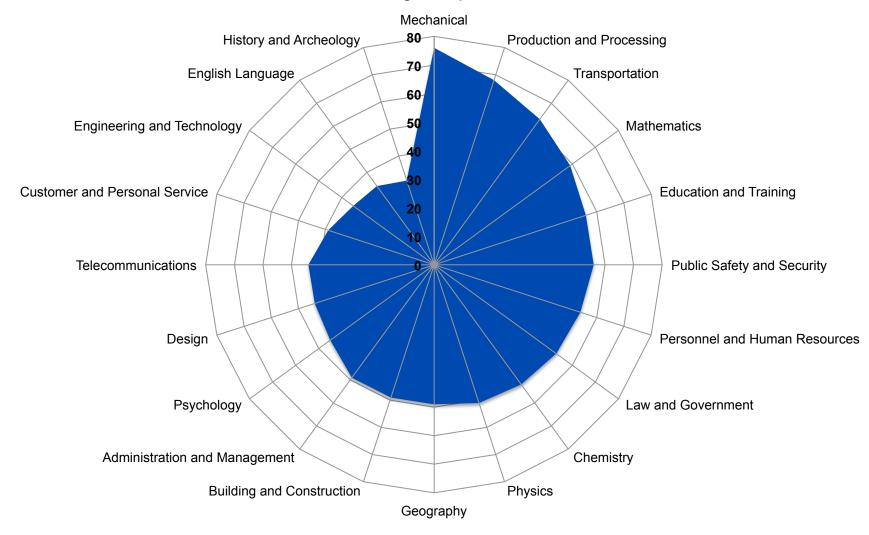
OCCUPATION	MEDIAN HOURLY EARNINGS	2016 JOBS	2021 JOBS	2016-2021 CHANGE	2016-2021 ESTIMATED ANNUAL OPENINGS	COMPATIBILITY INDEX
Pile-Driver Operators	\$24.19	<10	<10	0	0	93
Rail-Track Laying and Maintenance Equipment Operators	\$22.02	61	60	(1)	2	93
Highway Maintenance Workers	\$11.84	447	439	(8)	12	93
Loading Machine Operators, Underground Mining	\$23.57	279	124	(155)	2	92
Roof Bolters, Mining	\$27.32	412	190	(222)	3	92
Paving, Surfacing, and Tamping Equipment Operators	\$12.58	116	121	5	4	92
Derrick Operators, Oil and Gas	\$22.26	15	15	0	1	92
Riggers	\$15.47	13	14	1	1	92
Pump Operators, Except Wellhead Pumpers	\$17.44	12	12	0	1	92
Crane and Tower Operators	\$23.64	73	67	(6)	3	91
					Source: EMSI Cla	ss of Worker 2016.2

**EKYWORKS** 



## CONTINUOUS MINING MACHINE OPERATOR

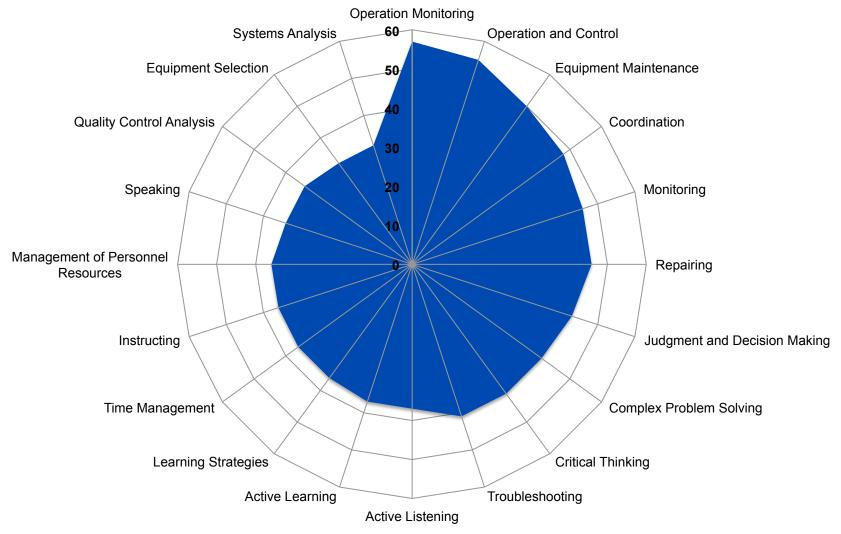
#### **Knowledge Competencies**



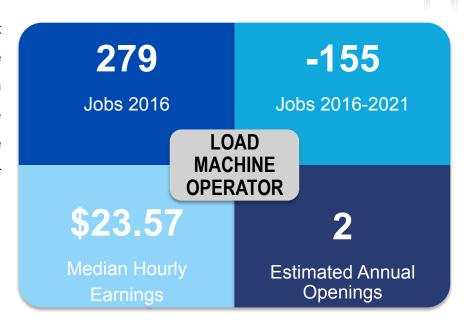


## **CONTINUOUS MINING MACHINE OPERATOR**

## **Skills Competencies**



Load Machine Operator. While load machine operators represent only 279 positions, the median hourly earnings are at \$23.57. Like with other mining occupations, the load machine operator position is projected to lose more than half of its total employment over the next five years. The construction and mining sectors dominate the compatible occupations, with only roof bolters having higher median earnings.



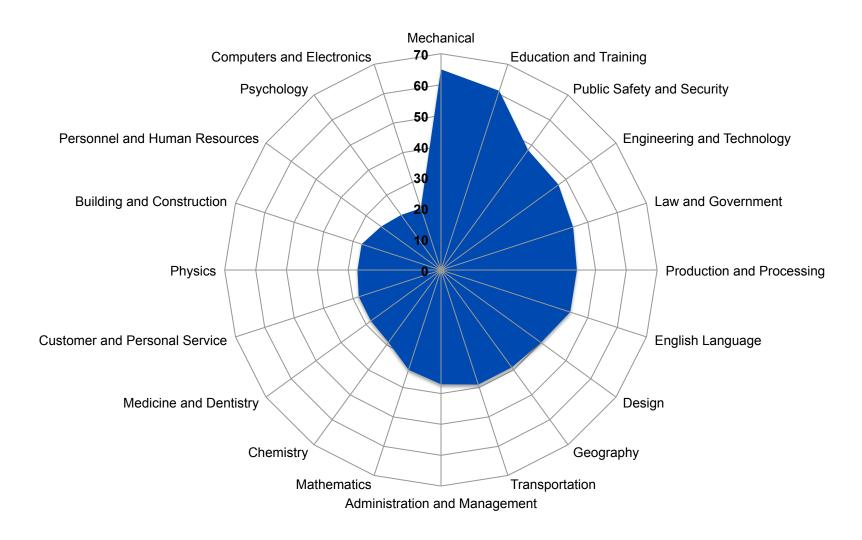
## **LOAD MACHINE OPERATOR**

#### **Top Compatible Occupations**

OCCUPATION	MEDIAN HOURLY EARNINGS	2016 JOBS	2021 JOBS	2016-2021 CHANGE	2016-2021 ESTIMATED ANNUAL OPENINGS	COMPATIBILITY INDEX
Rock Splitters, Quarry	\$19.04	13	18	5	1	96
Wellhead Pumpers	\$22.22	12	12	0	1	95
Paving, Surfacing, and Tamping Equipment Operators	\$12.58	116	121	5	4	95
Operating Engineers and Other Construction Equipment Operators	\$17.37	1,234	958	(276)	21	95
Refractory Materials Repairers, Except Brickmasons	\$20.55	<10	<10	(1)	0	95
Pile-Driver Operators	\$24.19	<10	<10	0	0	95
Recycling and Reclamation Workers	\$11.89	285	278	(7)	8	95
Welding, Soldering, and Brazing Machine Setters, Operators, and Tenders	\$13.70	19	15	(4)	1	95
Roustabouts, Oil and Gas	\$12.23	74	69	(5)	2	95
Roof Bolters, Mining	\$27.32	412	190	(222)	3	95
					Source: EMSI Cla	ss of Worker 2016.2

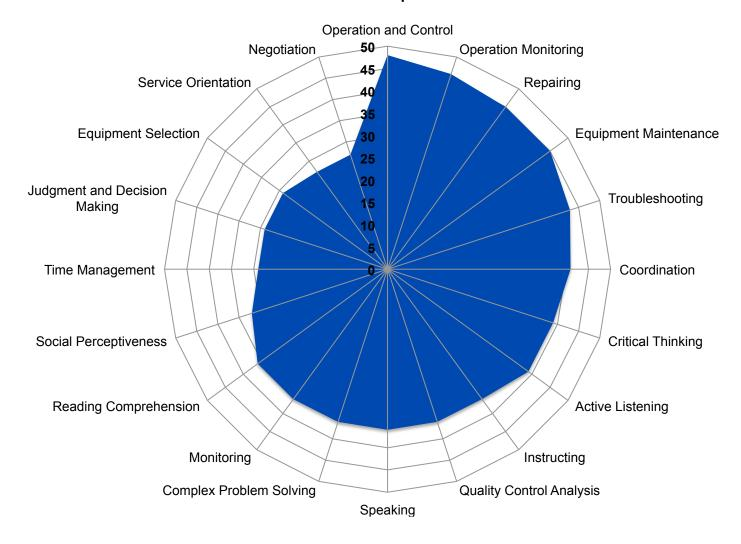


# LOAD MACHINE OPERATOR Knowledge Competencies





# LOAD MACHINE OPERATOR Skills Competencies



Mine Cutting Machine Operator. The mining sector in East Kentucky currently employs more than 170 mine cutting machine operators, with that number expected to decline by 85 over the next five years. With median hourly earnings of \$27.00, compatible occupations, which are found in several sectors, do not pay as well as the mine cutting machine operator position. Dredge operators are the highest paying compatible occupation at \$21.88.

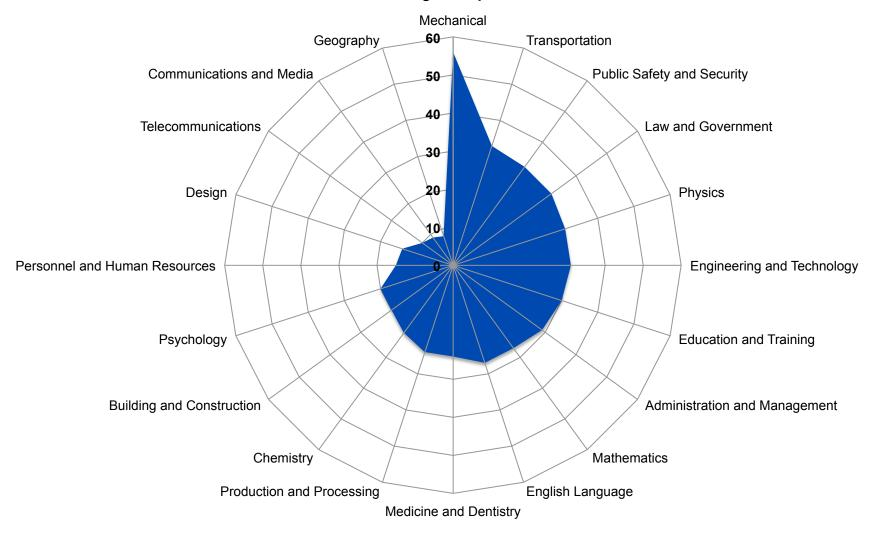


#### MINE CUTTING MACHINE OPERATOR **Top Compatible Occupations MEDIAN** 2016-2021 COMPATIBILITY 2016-2021 **OCCUPATION** HOURLY **2016 JOBS 2021 JOBS ESTIMATED** CHANGE **INDEX EARNINGS ANNUAL OPENINGS Hoist and Winch Operators** 97 \$17.36 <10 <10 (2) 0 Logging Equipment Operators 44 35 (9)1 97 \$17.30 Helpers--Extraction Workers \$15.04 149 118 3 97 (31)**Dredge Operators** <10 <10 0 97 \$21.88 0 Refractory Materials Repairers, Except Brickmasons <10 <10 (1) 0 96 \$20.55 Packaging and Filling Machine Operators and Tenders 239 241 96 \$10.49 2 11 Coating, Painting, and Spraying Machine Setters, Operators, \$12.49 118 115 (3) 3 96 and Tenders Sawing Machine Setters, Operators, and Tenders, Wood \$11.82 138 133 (5) 6 96 Molding and Casting Workers \$12.46 31 29 (2) 1 96 Extruding, Forming, Pressing, and Compacting Machine 3 \$17.34 83 86 96 Setters, Operators, and Tenders Source: EMSI Class of Worker 2016.2



#### MINE CUTTING MACHINE OPERATOR

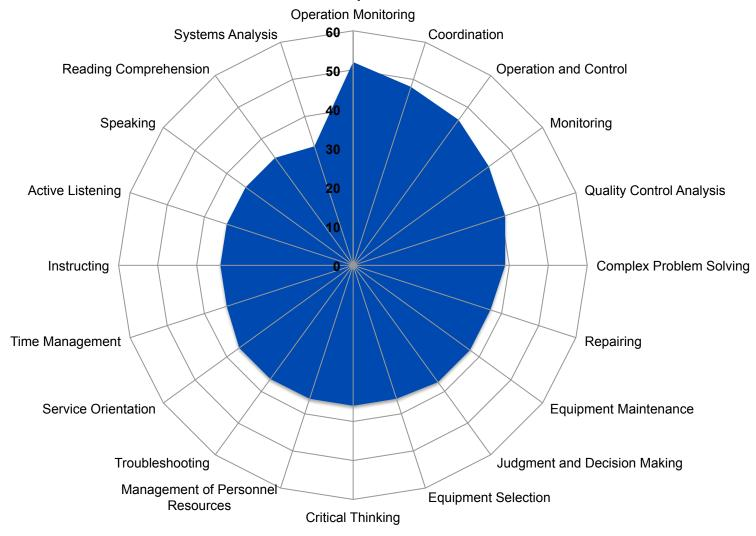
## **Knowledge Competencies**





#### MINE CUTTING MACHINE OPERATOR

#### **Skills Competencies**



Mine Shuttle Operator. While mine shuttle operators represent only 172 positions in East Kentucky, the median hourly earnings are at \$26.95. Jobs in this occupation code are projected to decline by 50 percent through 2021. Compatible occupations are found in various manufacturing sectors, as well as agriculture and transportation. However, earnings for most are much lower than those paid to mine shuttle operators.



## MINE SHUTTLE OPERATOR

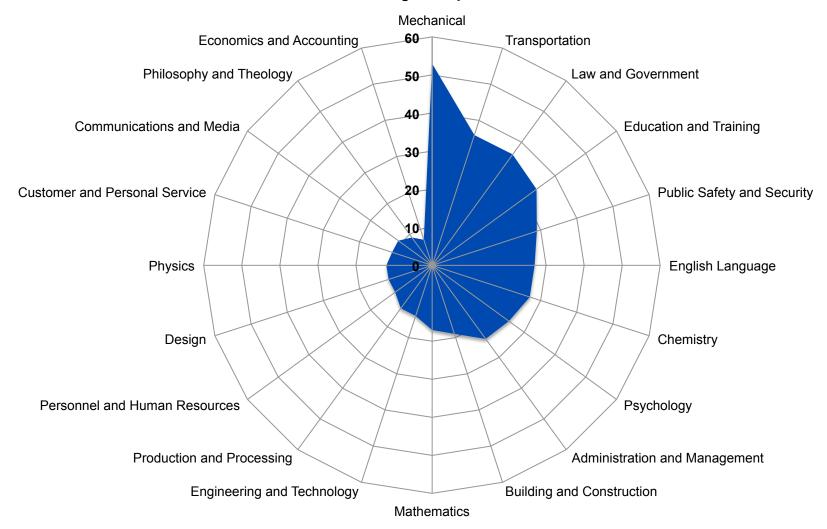
#### **Top Compatible Occupations**

OCCUPATION	MEDIAN HOURLY EARNINGS	2016 JOBS	2021 JOBS	2016-2021 CHANGE	2016-2021 ESTIMATED ANNUAL OPENINGS	COMPATIBILITY INDEX
HelpersProduction Workers	\$12.11	711	644	(67)	24	93
Coil Winders, Tapers, and Finishers	\$13.39	<10	<10	(5)	0	93
Laborers and Freight, Stock, and Material Movers, Hand	\$10.38	1,982	1,991	9	71	93
Pourers and Casters, Metal	\$22.89	49	27	(22)	1	93
Cleaners of Vehicles and Equipment	\$9.46	306	318	12	15	92
Sawing Machine Setters, Operators, and Tenders, Wood	\$11.82	138	133	(5)	6	92
Dishwashers	\$8.63	268	273	5	14	92
Farmworkers and Laborers, Crop	\$11.60	125	135	10	6	92
Welding, Soldering, and Brazing Machine Setters, Operators, and Tenders	\$13.70	19	15	(4)	1	92
Industrial Truck and Tractor Operators	\$15.16	670	623	(47)	18	92



#### MINE SHUTTLE OPERATOR

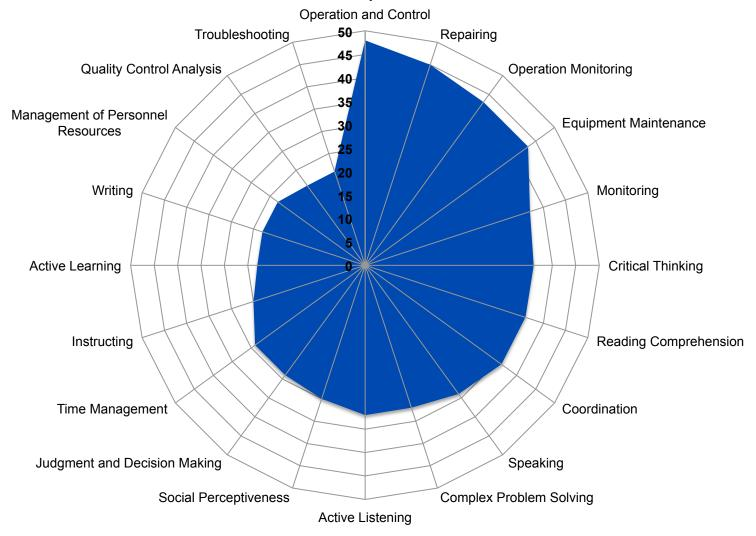
#### **Knowledge Competencies**





#### MINE SHUTTLE OPERATOR

#### **Skills Competencies**



#### EMPLOYMENT PROFILE

Helper – Extraction Workers. As an entry-level position in the mining industry, helper – extraction workers is an occupation that has fewer than 150 jobs, with lower median hourly earnings of \$15.04. While this occupation is projected to decline, the job losses are less than those projected for other mining occupations. Compatible occupations are found in the manufacturing and transportation sectors, as well as mining, with four of them paying more than \$20.00 per hour.



## **HELPERS – EXTRACTION WORKERS**

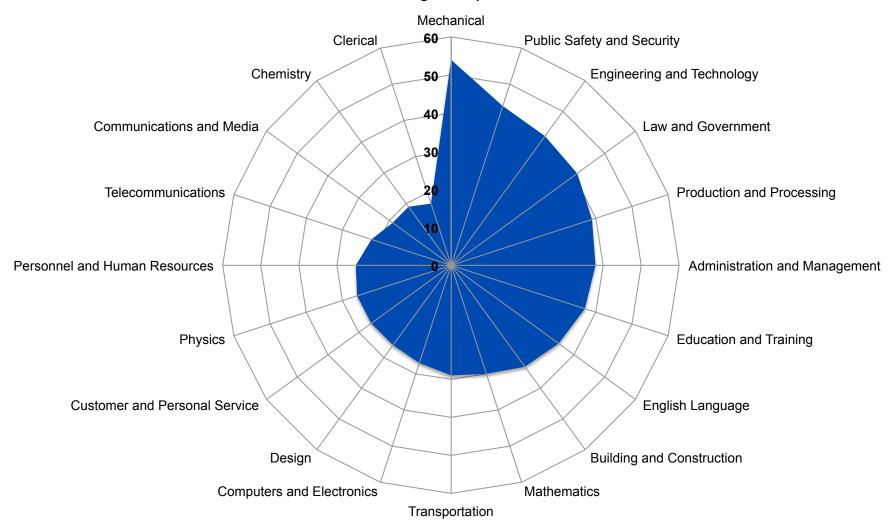
#### **Top Compatible Occupations**

OCCUPATION	MEDIAN HOURLY EARNINGS	2016 JOBS	2021 JOBS	2016-2021 CHANGE	2016-2021 ESTIMATED ANNUAL OPENINGS	COMPATIBILITY INDEX
Mine Cutting and Channeling Machine Operators	\$27.00	172	87	(85)	2	97
Rail Car Repairers	\$24.02	100	95	(5)	3	97
Rail-Track Laying and Maintenance Equipment Operators	\$22.02	61	60	(1)	2	97
Molding and Casting Workers	\$12.46	31	29	(2)	1	96
Hoist and Winch Operators	\$17.36	<10	<10	(2)	0	96
Coating, Painting, and Spraying Machine Setters, Operators, and Tenders	\$12.49	118	115	(3)	3	96
Excavating and Loading Machine and Dragline Operators	\$20.88	290	185	(105)	3	96
Fence Erectors	\$12.63	36	40	4	2	96
Paving, Surfacing, and Tamping Equipment Operators	\$12.58	116	121	5	4	96
Roustabouts, Oil and Gas	\$12.23	74	69	(5)	2	96



### **HELPERS - EXTRACTION WORKERS**

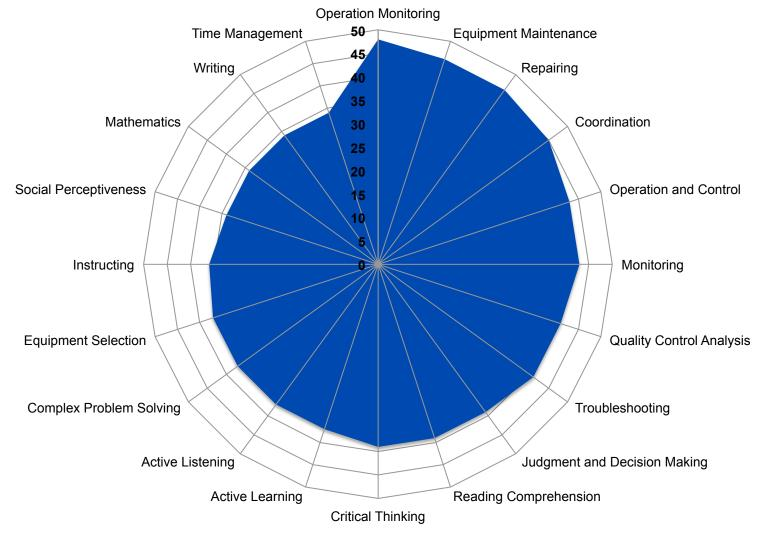
#### **Knowledge Competencies**





#### **HELPERS - EXTRACTION WORKERS**

### **Skills Competencies**



Compatible Occupation Sectors. The compatible occupations identified for the above mining occupations were further examined to determine those that have the greatest opportunity for transferable skills. In order to develop employment opportunities in those compatible occupation categories, it is important to know which industry sectors employ the compatible occupations.

The information below provides a listing of industries nationally that employ the compatible occupations that present the greatest opportunity for mining workers. The data includes the percent of the occupation found in each of the top sectors, as well as the percent of total jobs for that occupation code in the sector.

Metal and equipment manufacturing, as well as transportation equipment manufacturing offer significant transferable skills opportunities. Plastics, wood products, and transportation and warehousing also employ several of the compatible occupations.

## WELDING, SOLDERING, & BRAZING MACHINE SETTERS, OPERATORS, & TENDERS

#### **Top Industries for Employment**

NAICS	INDUSTRY	% OF OCCUPATION IN INDUSTRY	% OF TOTAL JOBS IN INDUSTRY
336510	Railroad Rolling Stock Manufacturing	9.9%	18.7%
336390	Other Motor Vehicle Parts Manufacturing	4.2%	1.6%
332710	Machine Shops	3.0%	0.6%
332322	Sheet Metal Work Manufacturing	2.7%	1.4%
333120	Construction Machinery Manufacturing	2.6%	2.1%
336370	Motor Vehicle Metal Stamping	2.4%	1.6%
336350	Motor Vehicle Transmission and Power Train Parts Manufacturing	2.4%	1.6%
332312	Fabricated Structural Metal Manufacturing	2.3%	1.4%
333111	Farm Machinery and Equipment Manufacturing	2.3%	2.1%
333132	Oil and Gas Field Machinery and Equipment Manufacturing	2.2%	2.1%
		Sourc	e: EMSI Class of Worker 2016.2

**EKYWORKS** 



## WELDERS, CUTTERS, SOLDERERS, & BRAZERS

#### **Top Industries for Employment**

NAICS	industry	% OF OCCUPATION IN INDUSTRY	% OF TOTAL JOBS IN INDUSTRY
811310	Commercial and Industrial Machinery and Equipment (except Automotive and Electronic) Repair and Maintenance	4.3%	8.0%
561320	Temporary Help Services	3.6%	0.5%
332322	Sheet Metal Work Manufacturing	3.4%	12.5%
336611	Ship Building and Repairing	3.1%	11.3%
332710	Machine Shops	3.0%	4.2%
332312	Fabricated Structural Metal Manufacturing	3.0%	12.5%
336211	Motor Vehicle Body Manufacturing	2.1%	12.9%
332321	Metal Window and Door Manufacturing	2.0%	12.5%
236220	Commercial and Institutional Building Construction	1.9%	1.2%
333120	Construction Machinery Manufacturing	1.8%	10.0%
	· · · · · · · · · · · · · · · · · · ·	Source	e: EMSI Class of Worker 2016.2

## MOLDING, COREMAKING, & CASTING MACHINE SETTERS, OPERATORS, & TENDERS, METAL & PLASTIC

#### **Top Industries for Employment**

NAICS	industry	% OF OCCUPATION IN INDUSTRY	% OF TOTAL JOBS IN INDUSTRY
326199	All Other Plastics Product Manufacturing	22.8%	10.2%
326113	Unlaminated Plastics Film and Sheet (except Packaging) Manufacturing	3.1%	10.2%
561320	Temporary Help Services	3.1%	0.1%
326150	Urethane and Other Foam Product (except Polystyrene) Manufacturing	2.8%	10.2%
326111	Plastics Bag and Pouch Manufacturing	2.6%	10.2%
326160	Plastics Bottle Manufacturing	2.5%	10.2%
331511	Iron Foundries	2.4%	8.4%
326140	Polystyrene Foam Product Manufacturing	2.4%	10.2%
326122	Plastics Pipe and Pipe Fitting Manufacturing	2.1%	10.2%
336390	Other Motor Vehicle Parts Manufacturing	1.9%	1.6%
		Sourc	e: EMSI Class of Worker 2016.2



# COATING, PAINTING, & SPRAYING MACHINE SETTERS, OPERATORS, & TENDERS

#### **Top Industries for Employment**

NAICS	industry	% OF OCCUPATION IN INDUSTRY	% OF TOTAL JOBS IN INDUSTRY
332813	Electroplating, Plating, Polishing, Anodizing, and Coloring	7.9%	12.1%
332812	Metal Coating, Engraving (except Jewelry and Silverware), and Allied Services to Manufacturers	7.5%	12.1%
337110	Wood Kitchen Cabinet and Countertop Manufacturing	3.2%	2.6%
332811	Metal Heat Treating	2.6%	12.1%
326199	All Other Plastics Product Manufacturing	2.3%	0.7%
332322	Sheet Metal Work Manufacturing	2.1%	1.8%
332312	Fabricated Structural Metal Manufacturing	1.8%	1.8%
322211	Corrugated and Solid Fiber Box Manufacturing	1.4%	1.4%
333120	Construction Machinery Manufacturing	1.2%	1.7%
332321	Metal Window and Door Manufacturing	1.2%	1.8%
	· · · · · · · · · · · · · · · · · · ·	Source	e: EMSI Class of Worker 2016.2

## **INDUSTRIAL TRUCK & TRACTOR OPERATORS**

#### **Top Industries for Employment**

NAICS	industry	% OF OCCUPATION IN INDUSTRY	% OF TOTAL JOBS IN INDUSTRY
493110	General Warehousing and Storage	16.8%	12.6%
561320	Temporary Help Services	9.4%	1.8%
444110	Home Centers	2.8%	2.3%
484121	General Freight Trucking, Long-Distance, Truckload	1.6%	1.7%
424410	General Line Grocery Merchant Wholesalers	1.4%	3.2%
493120	Refrigerated Warehousing and Storage	1.3%	12.6%
424490	Other Grocery and Related Products Merchant Wholesalers	1.3%	3.2%
561330	Professional Employer Organizations	1.2%	1.8%
452910	Warehouse Clubs and Supercenters	1.0%	0.4%
488510	Freight Transportation Arrangement	1.0%	2.7%
		Sourc	e: EMSI Class of Worker 2016.2



# SAWING MACHINE SETTERS, OPERATORS, & TENDERS, WOOD

#### **Top Industries for Employment**

NAICS	industry	% OF OCCUPATION IN INDUSTRY	% OF TOTAL JOBS IN INDUSTRY
321113	Sawmills	33.3%	19.9%
321920	Wood Container and Pallet Manufacturing	7.6%	6.2%
321911	Wood Window and Door Manufacturing	6.4%	6.2%
337110	Wood Kitchen Cabinet and Countertop Manufacturing	4.8%	2.0%
321918	Other Millwork (including Flooring)	4.7%	6.2%
321114	Wood Preservation	3.7%	19.9%
321999	All Other Miscellaneous Wood Product Manufacturing	3.3%	6.2%
321214	Truss Manufacturing	3.3%	5.8%
321991	Manufactured Home (Mobile Home) Manufacturing	2.8%	6.2%
337121	Upholstered Household Furniture Manufacturing	2.2%	1.6%
	<u> </u>	Source	e: EMSI Class of Worker 2016.

# EDUCATION & TRAINING INVENTORY



6

Understanding the educational and training programs that prepare workers for job opportunities is an essential component of assessing a regional workforce.

Following is data on both K-12 and post-secondary education and training opportunities available in the 27-county region

and beyond. All public elementary and secondary school districts were reviewed, along with post-secondary training, certificate and degree programs within the region, as well as programs in Ohio, Tennessee, Virginia and West Virginia that are in proximity to the region.

We're good leaders if given the opportunity, because that's the way we were taught when we were younger."

#### **District Overview**

County	District	Total Enrollment	Number of facilities	Spending per Student	% Free Lunch	% Reduced Lunch	Average Teacher Salary	Attendance Rate	Dropout Rate
Bell	Bell County	1,248	8	\$10,850	69.00%	6.10%	\$47,805	92	0.60%
Bell	Middlesboro Independent	487	5	\$10,465	68.60%	4.20%	\$48,895		3.00%
Bell	Pineville Independent	2,831	1	\$10,761	64.50%	6.20%	\$49,027	93.3	0.00%
Clay	Clay County	3,261	11	\$11,592	72.30%	3.90%	\$48,047	90.7	2.40%
Harlan	Harlan County	3,953	9	\$10,667	77.90%	2.90%	\$46,940	91	1.50%
Harlan	Harlan Independent	703	3	\$9,433	56.20%	2.30%	\$48,165	93.7	0.30%
Knox	Barbourville Independent	675	1	\$9,024	59.30%	4.00%	\$48,363	92.5	0.00%
Knox	Knox County	4,406	12	\$11,233	78.30%	3.80%	\$46,918	91.9	1.60%
Leslie	Leslie County	1,690	6	\$11,608	67.00%	4.10%	\$51,143	92.2	0.10%
Breathitt	Breathitt County	1,960	8	\$10,789	74.50%	4.10%	\$52,909		2.70%
Breathitt	Jackson Independent	376	1	\$10,261	55.60%	5.60%	\$49,583	92.3	0.00%
Jackson	Jackson County	2,118	7	\$11,618	69.50%	4.60%	\$48,773	91.9	1.80%
Knott	Knott County	2,290	7	\$11,728	74.50%	4.10%	\$49,957		1.80%
Lee	Lee County	984	3	\$10,300	73.90%	3.50%	\$49,508		0.60%
Letcher	Jenkins Independent	479	1	\$12,687	78.90%	4.40%	\$44,475		0.00%
Letcher	Letcher County	3,097	10	\$10,788	63.90%	6.40%	\$48,532	91.8	0.40%
Owsley	Owsley County	728	2	\$14,065	84.90%	0.70%	\$49,602		0.30%
Perry	Hazard Independent	931	3	\$9,275	56.70%	4.40%	\$47,377	93.3	0.20%
Perry	Perry County	4,004	13	\$10,414	71.20%	4.60%	\$50,454	93.2	1.20%
Wolfe	Wolfe County	1,304	7	\$11,661	76.70%	4.00%	\$49,779	93.6	0.30%
Floyd	Floyd County	5,902	15	\$10,765	68.60%	6.60%	\$48,893	94.1	2.00%
Johnson	Johnson County	3,681	9	\$10,846	64.40%	4.00%	\$50,164		0.20%
Johnson	Paintsville Independent	788	3	\$10,878	37.30%	7.00%	\$50,577		0.00%
Lawrence	Lawrence County	2,461	6	\$10,237	65.90%	3.50%	\$45,538	92.9	1.30%
Magoffin	Magoffin County	1,975	5	\$13,122	87.40%	1.10%	\$49,479		0.60%

#### **District Overview**

County	District	Total Enrollment	Number of facilities	Spending per Student	% Free Lunch	% Reduced Lunch	Average Teacher Salary	Attendance Rate	Dropout Rate
Martin	Martin County	1,965	6	\$10,909	69.00%	2.80%	\$47,779		0.80%
Pike	Pike County	8,716	21	\$11,041	64.80%	5.70%	\$51,498	93.1	1.30%
Pike	Pikeville Independent	1,225	2	\$10,797	34.60%	2.30%	\$56,397	95.4	0.70%
Boyd	Ashland Independent	3,040	8	\$10,130	53.30%	5.80%	\$49,668	95	0.80%
Boyd	Boyd County	3,168	10	\$10,830	54.50%	6.50%	\$46,518		0.30%
Boyd	Fairview Independent	795	2	\$10,855	62.10%	10.10%	\$44,431		1.80%
Carter	Carter County	4,537	12	\$9,863	62.60%	5.30%	\$47,125	94.7	0.20%
Eliott	Elliott County	1,049	4	\$10,029	76.70%	2.40%	\$45,823		0.40%
Greenup	Greenup County	2,829	7	\$9,747	59.10%	5.60%	\$45,828	94.2	2.00%
Greenup	Raceland-Worthington Independent	1,034	5	\$8,826	42.90%	5.00%	\$50,012	95.8	0.00%
Greenup	Russell Independent	2,167	4	\$9,277	38.30%	4.10%	\$53,552	96	0.00%
Lewis	Lewis County	2,249	7	\$9,908	66.40%	4.40%	\$46,563	93.5	0.30%
Menifee	Menifee County	1,084	3	\$9,269	75.10%	3.60%	\$46,541	94	0.40%
Morgan	Morgan County	2,022	7	\$10,133	67.80%	5.30%	\$47,936	93.7	2.20%
Rowan	Rowan County	3,115	12	\$9,681	57.90%	4.20%	\$49,060	93.5	0.20%
	State	655,642		\$10,426	54.40%	5.60%	\$51,143	94.5	1.50%

EKYWORKS PAGE 83

#### **Workforce Readiness**

County	District	Graduation Rate (4-year)	% of Students in College	% of Students in Vocational Training	Work Keys (Graduating Preparatory Students Meeting Benchmark)	ACT Composite	# of AP Students Taking Test	% of AP Students Scoring 3-5 on Test
Bell	Bell County	90.2	64.10%	0%	6	18.3	113	24.3
Bell	Middlesboro Independent	91.2	27.20%	5.80%	3	18.4	11	38.9
Bell	Pineville Independent	87.8	N/A	N/A	0	18.9	N/A	N/A
Clay	Clay County	81.3	41.10%	0.90%	20	17.5	142	18.4
Harlan	Harlan County	87.5	70.40%	1.30%	0	18.2	N/A	N/A
Harlan	Harlan Independent	90.7	81.10%	0.00%	0	20.5	14	54.2
Knox	Barbourville Independent	91.9	66.70%	2.20%	7	17.7	N/A	N/A
Knox	Knox County	88.3	36.40%	1.60%	43	17.3	278	13.8
Leslie	Leslie County	100	65.40%	1.90%	0	18.9	47	20.9
Breathitt	Breathitt County	89.1	54.30%	3.10%	39	16.6	29	34.5
Breathitt	Jackson Independent	96	82.60%	4.30%	0	19.6	N/A	N/A
Jackson	Jackson County	87.9	41.10%	0.90%	34	17.7	75	16.7
Knott	Knott County	91.2	64.50%	4.40%	0	18.8	17	43.5
Lee	Lee County	94.6	57.10%	1.20%	0	17.5	N/A	N/A
Letcher	Jenkins Independent	84	74.40%	7.00%	0	17.7	N/A	N/A
Letcher	Letcher County	93.3	65.80%	7.30%	20	17.8	N/A	N/A
Owlsley	Owlsley County	89.6	40.00%	26.00%	0	17.6	N/A	N/A
Perry	Hazard Independent	93.1	84.00%	6.70%	5	20.6	N/A	N/A
Perry	Perry County	91.7	59.20%	0.40%	0	18.1	102	44.8
Wolfe	Wolfe County	90.9	53.10%	9.40%	16	17.1	N/A	N/A
Floyd	Floyd County	93.9	53.60%	10.80%	0	17.9	118	29.3
Johnson	Johnson County	N/A	44.90%	6.10%	80	18.9	116	30.4

#### **Workforce Readiness**

County	District	Graduation Rate (4-year)	% of Students in College	% of Students in Vocational Training	Work Keys (Graduating Preparatory Students Meeting Benchmark)	ACT Composite	# of AP Students Taking Test	% of AP Students Scoring 3-5 on Test
Johnson	Paintsville Independent	97.9	51.90%	28.80%	0	20.7	60	29.5
Lawrence	Lawrence County	92.6	54.20%	0.00%	28	18.1	38	40
Magoffin	Magoffin County	N/A	43.00%	2.50%	50	17.3	20	30.8
Martin	Martin County	91.4	39.70%	16.00%	0	17.6	27	38.7
Pike	Pike County	91	53.50%	17.20%	98	18.1	116	31.6
Pike	Pikeville Independent	N/A	75.30%	2.40%	1	20.6	128	33
Boyd	Ashland Independent	89.7	64.60%	4.70%	57	19.8	91	61.4
Boyd	Boyd County	93.4	42.70%	3.30%	0	18.7	29	29.3
Boyd	Fairview Independent	93.8	71.90%	1.60%	6	18.8	N/A	N/A
Carter	Carter County	98.8	46.50%	4.90%	0	18.2	295	18.7
Eliott	Elliott County	91.6	39.7	12.70%	0	17.5	N/A	N/A
Greenup	Greenup County	93.1	57.90%	0.50%	22	17.7	89	6.3
Greenup	Raceland-Worthington Independent	96.6	63.40%	3.70%	18	19.2	N/A	N/A
Greenup	Russell Independent	98.6	86.50%	0	0	21.7	126	61.8
Lewis	Lewis County	97	45.50%	13.00%	50	18.5	N/A	N/A
Menifee	Menifee County	96.4	48.40%	4.80%	14	17.9	N/A	N/A
Morgan	Morgan County	87	46.30%	9.60%	33	18.3	48	21.8
Rowan	Rowan County	98.7	48.90%	14.60%	37	19.4	85	32.4
	State	88	57.90%	5.50%	8,810	19.4	31,772	48

EKYWORKS PAGE 85

TECHNICAL TRAINING								
		Enrollment (Full-time	D 0" 1	<b>-</b> W		Selected Prog	grams Offer	ed
Name	Туре	equivalent)	Degrees Offered	Tuition	CDL	Electrical	EMT	Welding
KENTUCKY								
Ashland Community & Technical College	Public, 2 year	2,015.2	Diploma, Certificate, Associate Degree	\$147/hour <sup>1</sup>		X		Х
Big Sandy Community & Technical College	Public, 2 year	2,433.3	Diploma, Certificate, Associate Degree	\$147/hour <sup>2</sup>	Х	X		Х
Bluegrass Community & Technical College	Public, 2 year	6,452.6	Diploma, Certificate, Associate Degree	\$147/hour <sup>3</sup>		Х		Х
Hazard Community & Technical College	Public, 2 year	1,787.9	Diploma, Certificate, Associate Degree	\$147/hour <sup>4</sup>	Х	Х		Х
Maysville Community & Technical College	Public, 2 year	2,067.3	Diploma, Certificate, Associate Degree	\$147/hour <sup>5</sup>	Х	Х		Х
Somerset Community College	Public, 2 year	4,053.7	Diploma, Certificate, Associate Degree	\$147/hour		Х		Х
Southeast Kentucky Community & Technical College	Public, 2 year	1,860.3	Diploma, Certificate, Associate Degree	\$147/hour <sup>6</sup>		Х		Х
OHIO								
ABLE/ORC Collins Career Center	Workforce Training	N/A	Certificate	N/A		X	Х	Х
Scioto County Career Tech Center	Workforce Training	N/A	Certificate	N/A		Х	X	Х
TENNESSEE								
TCAT – Jackson					Х	Х		Х
TCAT – Morristown								X
TCAT – Knoxville								X
TCAT – Oneida								Х
VIRGINIA								
Mountain Empire Community College	Public, 2 year	1,745	Diploma, Certificate, Associate Degree	\$149.25/ho ur		Х	Χ	Х
WEST VIRIGINA								
Southern West Virginia Community & Technical College				\$133/hour				

Ashland Community & Technical College offers 30 programs of study. These programs of study include diesel technology, electrical technology, welding technology and emergency medical services – paramedic. The emergency medical services – paramedic program admission is limited to those with EMT certification. <sup>7</sup>

Big Sandy Community & Technical College offers 28 different programs of study. Diesel technology, electrical technology, and welding are offered at Big Sandy Community & Technical College.

Bluegrass Community & Technical College offers more than 200 degree, diploma and certificate options. Some of those programs are computerized manufacturing and machining, electrical technology, paramedic technology and welding technology. <sup>8</sup> The welding technology program is currently at capacity and interested students are encouraged to join a waitlist.

Bluegrass Community & Technical College offers students with low English, reading or math test scores the opportunity to

participate in an Academic Boot Camp to reduce or eliminate the need for developmental courses. There are a total of four workshops offered free of charge and students have the opportunity to retest upon completion of the workshops. <sup>10</sup>

Maysville Community & Technical College offers 27 programs of study. These programs of study include computerized manufacturing & machining, construction technology, diesel technology, welding technology and manufacturing industrial technology that includes a focus of electrical technology or industrial maintenance technology. <sup>11</sup>

Maysville offers an accelerated welding program that allows students to complete 700 lab hours in six months. Classes begin every six weeks and meet four days a week. <sup>12</sup>

**Somerset Community College** offers more than 30 programs of study. Those include computerized manufacturing & machining, construction technology, diesel technology, electrical technology and welding technology. <sup>13</sup>

Southeast Kentucky Community & Technical College offers more than 50 different two-year, diploma or certificate programs. <sup>14</sup> Programs include welding and electrical technology.

The Emergency Medical Services-Paramedic Program offers students completing the four semester program a certificate. In addition to course work, students complete a filed internship and

summation in their final semester. Preference to applicants to the program may be given to those employed as an EMT at a licensed advanced life support ambulance service or emergency department. <sup>15</sup>

Following is a comprehensive listing of programs offered in Kentucky.

KENTUCKY TECHN	ICAL SCHO	DLS PROGRA	MS							
Program	Locations Offered									
	Ashland Community & Technical College	Big Sandy Community & Technical College	Bluegrass Community & Technical College	Hazard Community & Technical College	Maysville Community & Technical College	Somerset Community College	Southeast Kentucky Community & Technical College			
3 D Modeler			X							
Aesthetician/Esthetician & Skin Care Specialist			X							
Accounting Technology/Technician and Bookkeeping						X				
Acoustical Carpenter				X						
Advanced Imaging in Radiography						X				
Agricultural Production Operations, General	X				X					
Agricultural Technician				X						
Aircraft Powerplant Technology/Technician						X				
Animation, Interactive Technology, Video Graphics and Special Effects		X		X		X				
Appliance Installation and Repair						Х				

Program	Locations Offered								
	Ashland Community & Technical College	Big Sandy Community & Technical College	Bluegrass Community & Technical College	Hazard Community & Technical College	Maysville Community & Technical College	Somerset Community College	Southeast Kentucky Community & Technical Collec		
Technology/Technician									
Applied Horticulture/Horticultural Operations, General	X	Х	X		X				
Applied Engineering Technology					X				
Architectural Drafting and Architectural CAD/CADD			Х						
Audio Recording				X					
Autobody/Collision Repair Technology		Х	Х	Х	Х	Х	Х		
Automobile/Automotive Mechanics Technology/Technician	X	Х	X	X	X	X	Х		
Biology Technician/Biotechnology Laboratory Technician			X						
Bricklayer Trainee						X			
Broadband Technology		X							
Building/Property Maintenance and Management			X						
Business Administration and Management, General	X	X	X	X	X	X	X		
Career Exploration/Awareness Skills				X					
Carpentry/Carpenter	X		X	X	X	X	X		
Ceramic Arts and Ceramics							X		
Certified Medical Technician						X			
Chemical Fechnology/Technician									
Civil Engineering Technology/Technician		Х							
Clinical/Medical Laboratory			X	X	X	X	X		

Program	Locations Offered						
	Ashland Community & Technical College	Big Sandy Community & Technical College	Bluegrass Community & Technical College	Hazard Community & Technical College	Maysville Community & Technical College	Somerset Community College	Southeast Kentucky Community & Technical Colleg
Technician							
Communications Technology/Technician		X				X	
Computer and Information Sciences, General		X	Х	Х	X	Х	Х
Computer Graphics					X		
Corrections			X				
Cosmetology/Cosmetologist, General	X	X		X	X	X	
Criminal Justice/Law Enforcement Administration	X	X	X	X	Х	X	X
Child Care Provider/Assistant	Х	X	Х	Х	Х	Х	X
Chemical Technology/Technician	Х						
Cinematography and Film/Video Production			Х				
Construction Technology		X					
Construction/Heavy Equipment/Earthmoving Equipment Operation							X
Construction Forms Helper				X			
Crafts/Craft Design, Folk Art and Artistry				X			
Culinary Arts/Chef Training	Х	X			X	Х	
Dental Assisting	Х	X	Х				
Dental Laboratory Technology/Technician			X				
Diagnostic Medical Sonography/Sonographer and Ultrasound Technician	X						
Diesel Mechanics Technology/Technician	Х	X	Х	Х	X	X	Х

Program	Locations Offered	1					
	Ashland Community & Technical College	Big Sandy Community & Technical College	Bluegrass Community & Technical College	Hazard Community & Technical College	Maysville Community & Technical College	Somerset Community College	Southeast Kentucky Community & Technical Colleg
Digital Forensics		X		X		Χ	X
Digital Game and Simulation Design					X		
Drafting and Design Technology/Technician, General	X	Х	X	X	X	X	X
Drama and Dramatics/Theatre Arts, General			X				
Dry Waller				X			
Educational/Instructional Media Design			X		X	X	X
Electrical and Electronic Engineering Technologies/Technicians, Other		X	X		X	X	X
Electrocardiogram Technician				Х			
Electromechanical and Instrumentation and Maintenance Technologies/Technicians, Other		X	X				
Electrician	X	X	X	X	X	X	X
Electronic Health Records Specialist		X	X	X		X	
Emergency Medical Technology/Technician (EMT Paramedic)	X		X	X	Х	X	Х
Energy Management and Systems Technology/Technician		Х	X		Х		
Engineering-Related Fields, Other							Х

Program	Locations Offered											
	Ashland Community & Technical College	Big Sandy Community & Technical College	Bluegrass Community & Technical College	Hazard Community & Technical College	Maysville Community & Technical College	Somerset Community College	Southeast Kentucky Community & Technical Colleg					
Engineering and Electronics Technology		X			Х							
Environmental Engineering Technology/Environmental Technology			X									
Equestrian/Equine Studies			X									
Executive Assistant/Executive Secretary	X	X	X	X	X	Х	X					
Fine/Studio Arts				X								
Fire Science/Fire-fighting	X	X	X	X	X	X						
Funeral Service & Mortuary Science						X	X					
Geographic Information Science			X									
Graphic Communications, General		X				Х						
Graphic Design		X				X						
Green Building Technology				X								
Ground Transportation, Other						Х						
Health Foundations	X											
Health Information Technology				Х								
Health Science Technology		X										
Heating, Air Conditioning, Ventilation and Refrigeration Maintenance Technology/Technician (HAC, HAC	X	X	X	X	X	X	X					
Historic Preservation & Conservation							X					
Homeland Security			X									
Human Services		X	Х	X			Х					

Program	Locations Offered	k					
	Ashland Community & Technical College	Big Sandy Community & Technical College	Bluegrass Community & Technical College	Hazard Community & Technical College	Maysville Community & Technical College	Somerset Community College	Southeast Kentucky Community & Technical Colleg
Industrial Mechanics and Maintenance Technology	Х	X	Х	Х	Х	Х	Х
International Logistics					X		
Laser and Optical Technology/Technician		Х					
Logistics Technology					X		
Liberal Arts and Sciences/Liberal Studies	X	X	X	X	X	X	X
Licensed Practical/Vocational Nurse Training.	X		X	X	X	X	X
Lineman	X						
Machine Shop Technology	X	X	X		X	X	X
Mason/Masonry		X	X		X	X	
Medical Administrative/Executive Assistant and Medical Secretary	Х	X	Х	X	X	X	Х
Medical/Clinical Assistant			X		X	X	X
Medical Coding Specialist				X			
Medical Information Technology	X		X				
Medical Scribe		X	X				
Medium and Heavy Truck Technician				X			
Mining Technology/Technician		Х		Х			Х
Mobile Apps Development		X		X		X	X
Motorcycle Maintenance and Repair Technology/Technician		X					
Multi/Interdisciplinary Studies, Other	Х	Х	Х	Х	Х	Х	Х
NCCER Skill Standard Level				X			X

Program	Locations Offered	d					
	Ashland Community & Technical College	Big Sandy Community & Technical College	Bluegrass Community & Technical College	Hazard Community & Technical College	Maysville Community & Technical College	Somerset Community College	Southeast Kentucky Community & Technical Colleg
l							
Nuclear Medical Technology/Technologist			Х				
Nursing Assistant-Advanced		X			X		
Occupational Safety and Health Technology/Technician	Х						
Painter Interior Finish				X			
Paralegal Technology						X	
Paramedic Technology			X				
Personal Trainer		X					
Pharmacy Technician/Assistant	X		X			X	
Phlebotomist	X				X		
Physical Therapist Assistant		X		X	X	X	X
Plastics Engineering Technology/Technician					X		
Plumbing Technology/Plumber					Х	Х	
Programming			X				
Psychiatric Mental Health Technician		X					
Public/Applied History and Archival Administration							Х
Real Estate			X		X		
Real Estate Pre-Brokerage Management							Х
Regional Studies (U.S., Canadian, Foreign)				Х			Х
Registered Nursing/Registered Nurse		X	Х	X	X	Х	X
Release of Information Data Specialist				Х			
Residential Roofer				X			

Program	Locations Offered									
	Ashland Community & Technical College	Big Sandy Community & Technical College	Bluegrass Community & Technical College	Hazard Community & Technical College	Maysville Community & Technical College	Somerset Community College	Southeast Kentucky Community & Technical College			
Respiratory Care Therapy/Therapist	X	X	X		X	Х	X			
Securities Services Administration/Management			Х							
Security and Loss Prevention			Х							
Small Engine Mechanics and Repair Technology/Technician			X		X					
Supply Chain Management					X					
Surgical Technology/Technologist	X	X	Х	X	Х	Х	X			
Surveying Technology/Surveying		X		Х			Х			
Truck and Bus Driver/Commercial Vehicle Operation		Х		X	X					
Veterinary Assistant			Х		Х					
Visual Communications: Advertising and Design		Х				Х				
Volumetric Medical Imaging			X	X		Χ	X			
Web Administration			Х							
Web Programming			X							
Webpage, Digital/Multimedia and Information Resources Design			X							
Welding Technology/Welder	Х	Х	X		Х	X	X			
Workplace Safety Specialist				Х	Х					

**Collins Career Center** is located in Chesapeake, Ohio and offers workforce training. Tuition is by program and short term, diploma

17

and certificate programs are offered. Some of the programs is based on WorkKeys scores. include electrical, EMT and welding. <sup>16</sup> Admission to the programs

Collins Career Center
Trade and Industrial
Auto Body Repair
Auto Mechanics
Electricity
HVAC
Industrial Maintenance
Welding
Allied Health Programs
Cardiac Sonography I, II
Clinical Medical Assisting
Computed Tomography
Dental Hygiene I, II
Exercise Science I, II
General Sonography I, II
Medical Administration/Coding and Billing Specialist
Medical Laboratory Tech I, II
MRI Tech
Paramedic
Patient Care Technician
Pharmacy Technician
Phlebotomy Technician
Practical Nursing
Radiology Technician I, II
Respiratory Therapy I, II
RN
Surgical Technology
Protective Services
Law Enforcement
Human Services
Cosmetology
Short Term Programs
Advanced Airway

**EKYWORKS** 

Collins Career Center
Advanced Medical Coding/Billing
Blood Borne Pathogen
Certified Nursing Assistant
CPR
EKG
EMT
Firefighters
First Responder
IV Therapy
Medical Coding/Billing
Medical Terminology
Stationary Steam Plan
Additional Programs
CADD
Computer Tech
Dental Assistant
Dialysis
Diesel
Electroneurdiagnostic Tech
Massage Therapy
Nail Technician

Scioto County Career Tech Center offers short-term and full-time workforce training programs including emergency medical technician, electricity and welding. <sup>18</sup>

# Scioto County Career Tech Center

Short-term Programs

Emergency Medical Technician (Basic)

Nurse Aide

Phlebotomy

Full-time Programs

Automotive Technology

Scioto County Career Tech Center
Dental Assisting
Industrial/Constructional Electricity
Industrial Maintenance
Information Technology Professional
Managing Cosmetology
Medical Office Technology
Medium/Heavy Truck Technology
Patient Care Technician
Pharmacy Technician
Power Line Mechanic
Practical Nursing
Southern Ohio Police Academy
Surgical Technology
Welding

The Tennessee College of Applied Technology has

locations throughout the state. The following table is a

comprehensive list of programs offered at their Jackson, Morristown, Knoxville and Oneida/Huntsville locations.

TCAT (Tennessee College of Applied Technology)									
Program	Locations Offered								
	Jackson	Morristown	Knoxville	Oneida/Huntsville					
Administrative Office Technology	X	X	X	X					
Advanced Manufacturing Technology	X								
Automotive Technology	X	X	X	X					
Aviation Maintenance Technology		X							
Collision Repair Technology	X	X	X	X					
Computer Information Systems	X								
Computer Information Technology	X	X	X	X					
Cosmetology			X	X					
Dental Assisting			X						
Diesel Powered Equipment Technology			X						
Drafting and CAD Technology	X	X							
Health Information Management	Х								

TCAT (Tennessee College of Applied Technology)					
Program	Locations Offered				
	Jackson	Morristown	Knoxville	Oneida/Huntsville	
HVAC/Refrigeration	X	Х	X		
Industrial Electricity	X	X	X		
Industrial Maintenance Technology	X	X	X		
Machine Tool Technology	X	X	X	X	
Medical Assistant			X		
Multimedia Design Technology		X			
Pharmacy Technician				X	
Pipefitting and Plumbing Technology		X	X		
Powerline Construction and Maintenance Technology				X	
Practical Nursing	X	X	X	X	
Surgical Technology	X		X		
Technology Foundations				X	
Tool and Die	X				
Truck Driving	X		X		
Welding	Х	X	X	X	

Mountain Empire Community College (Big Stone Gap, VA)

Mountain Empire Community College offers an emergency medical technician, electricity and welding certificates. <sup>19</sup>

Following is a full list of programs offered at Mountain Empire Community College.

Mountain Empire Community College	
Certificates	
3-D Design	
Administration of Justice Corrections	
Administration of Justice Law Enforcement	
Air Conditioning and Refrigeration	
Building Construction – Flectrical	

Mountain Empire Community College
Cardiopulmonary Science
Chemical Process Operator
Child Development
Clerical Assistant
Clinical Research Coordinator
Computed Tomography
Computer Software Specialist
Construction
Corrections Management and Supervision
Dental Hygiene
Electricity
Emergency Medical Technician Basic, Intermediate, Paramedic
Energy Technology Electrical, HVAC
Funeral Services Assistant
General Education
Geographical Information Systems
Health Sciences
Help Desk Support
Industrial Maintenance
Information Technology Readiness
Law Enforcement Management and Supervision
Legal Office Assisting
Medical Office Coding and Procedures
Machinery Maintenance
Medical Receptionist & Transcriptionist
Medical Records Technician
Nursing Assistant
Nursing – LPN
Old Time Music
Pre-Pharmacy
Pharmacy Technician
Phlebotomy
Radiology
Real Estate
Small Business Management
Software Development I
Software Development II
Wastewater Plant Operator

Mountain Empire Community College
Water Plant Operator
Welding
Associate
Administrative Support Technology
Administrative Support Technology – Medical Office Specialist
Business Administration
Computer Networking Technology
Computer Software Specialist
Computer-Aided Drafting and Design Mapping Specialization
Computer-Aided Drafting and Design Technology
Computerized Manufacturing Technology Electromechanical Technology Specialization, Industrial Electronics Specialization
Correctional Services
Emergency Medical Services Technology
Energy Technology
Energy Technology – Energy Specialization
Environmental Science
Environmental Science Water/Wastewater Specialization
Forest Science
Health Information Management
General Studies
General Studies – Software Engineering Specialization
Management
Medical Laboratory Technology
Nursing
Occupational Therapy Assistant
Paralegal Studies
Physical Therapy Assistant
Police Science
Pre-teacher
Radiography Technology
Respiratory Therapy
Science

## HIGHER EDUCATION

Science, Engineering

Welding

EKYWORKS PAGE 101

Name	Туре	Enrollment (Full- time equivalent)	Degrees Offered	Tuition
KENTUCKY				
East Kentucky University	4-year, Public	16,305	Certificates, Associate, Bachelors, Master's, Doctorate	\$330/hour
Morehead State University	4-year, Public	11,000	Certificates, Associate, Bachelors, Master's, Doctorate	\$356/hour
University of Pikeville	4-year, Private <sup>20</sup>	1,847 <sup>21</sup>	Associate, Bachelors, Master's, Doctorate <sup>22</sup>	\$785/hour <sup>23</sup>
University of the Cumberlands	4-year, Private	N/A	Associate, Bachelors, Master's, Doctorate <sup>24</sup>	N/A
Union College	4-year, Private	1,089 <sup>25</sup>	Bachelors, Master's, Doctorate	\$345/hour <sup>26</sup>
Kentucky Christian University	4-year, Private	613	Bachelors, Master's <sup>27</sup>	\$605/hour <sup>28</sup>
Clear Creek Baptist Bible College	4-year, Private	N/A	Certificates, Associate, Bachelors <sup>29</sup>	\$270/hour <sup>30</sup>
Alice Lloyd College	4-year, Private	N/A	Bachelors <sup>31</sup>	\$212/hour <sup>32</sup>
Kentucky Mountain Bible College	4-year, Private	N/A	Associate, Bachelors	\$225/hour <sup>33</sup>

East Kentucky University is a public four-year university located in Richmond. In addition to many bachelor, masters and doctoral degrees, Eastern Kentucky University offers workforce training. Certificates are offered in advanced emergency medical care; basic emergency medical care; industrial fire protection; and land surveying. <sup>34</sup>

Morehead State University, located in Morehead, offers 140 undergraduate degree programs and 70 graduate degree programs to their 11,000 students enrolled. <sup>35</sup> Morehead State University does not appear to offer workforce training.

University of Pikeville is a private, liberal arts college located in Pikeville. The University of Pikeville offers 27 majors, 11 pre-professional programs, master's degrees and a doctor of Osteopathic Medicine degree. <sup>36</sup>

University of the Cumberlands offer bachelor's and graduate degrees as well as certificates in more than 15 programs including business administration, criminal justice, education and mission and ministry. Many programs are offered online.

**EKYWORKS** 

#### **EDUCATION & TRAINING INVENTORY**

**Union College** is located in Barbourville and offers 32 majors, 29 minors, nine pre-professional programs, online programs and graduate studies. <sup>38</sup>

Kentucky Christian University is located in Grayson and offers students bachelor's and master degrees. Areas of study include biblical studies, Christian leadership, education and nursing. <sup>39</sup>

Clear Creek Baptist Bible College is located in Pineville.

Degrees offered at Clear Creek Baptist Bible College are

Associate of Arts in Ministry, Certificate in Bible and a

Bachelor of Arts in Ministry. 40

Alice Lloyd College is a liberal arts college that offers students work programs that contribute significantly to their out-of-pocket costs. Bachelor's degrees are offered in arts, science, and education. <sup>41</sup>

**Kentucky Mountain Bible College** is located in Jackson. Students may pursue an associate degree in biblical studies or a Bachelor's degree in religion. <sup>42</sup>

EKYWORKS PAGE 103

# STAKEHOLDER



7

Stakeholder Engagement. Input from stakeholders is a very important component of this workforce study. The stakeholder engagement effort included a series of discussion forums with East Kentucky residents, many of whom are current or former coal miners; interviews with regional employers; and online surveys for both employers and residents. Following are the findings of the stakeholder engagement process.

STAKEHOLDER INTERVIEW SUMMARY

Cultural Characteristics and Phenomena. Through the discovery process including direct conversations with area residents, Boyette unearthed many ideological constructs that have created the cultural characteristics such as individual worldviews, personal and institutional relationships, beliefs, politics, cultural heroes, language and lifestyles that this region of the United States embodies. While Boyette interviewed more than 500 participants, many of the answers and much of the conversation was the same.

Look how many people showed up here. We are hard working and can solve issues that others can't."

The terrain and general landscape has an effect on the general disposition of those that live in the region. Some of the small communities are extremely remote and rarely experience outsiders. This historic community rhythm causes some of the participants to be closed off and skeptical of available resources.

Coal miner jobs have a longstanding reputation of being legacy jobs that are held by a male household member and passed down through generations. This lifestyle has attributed to a household dependent on the male as the



provider. Historically, the female household member was not a member of the workforce; however, because of the recent economic despair, many women have returned to the workforce. The coal mining industry is wrought with mixed feelings by many of the participants. Some want their life to go back to the way it was before the downturn, while others see no future in the coal industry and do not want to return to the mines.

Coal miners believe that the coal mining industry has been a double-edge sword for many years. On one side, the mining companies have provided good, high-paying jobs for eastern Kentuckians but on the other side the coal mining lobby has kept industry from locating in the area because of the fear that manufacturers would attract the talent away from the coal mines. Others stated that they have been mistreated by some companies who have promised a longstanding career in their coalmine only to be told they are being laid off only after a short time of employment. Additionally, some participants said that they are working even harder to keep their job including longer hours and accepting more difficult tasks.

While being a dependable and hard working employee is a common thread throughout this region, some interviewees said that low literacy rates in some areas add to the stigma that the region as a whole is uneducated.

While an unconfirmed statistic, one interviewee indicated that 75 percent of his high schools graduating class was employed by the mining companies. Interviewees said that they realize they must adapt to change in order to survive.

Many interviewees were skeptical of using computer-based processes such as applying online for jobs because of an "off the grid" mentality.

General Commentary. Many coal miners and residents blame the current condition of the economy on the Obama administration and suggested that there should be some type of trade regulation stating that the federal government would only support United States steel companies. However, some realize that the Clean Air Act of 1984, passed during the Regan administration, was the impetus for the current economic downturn in the coal industry. Some believe that regulatory agencies such as the Environmental Protection

EKYWORKS PAGE 103

#### STAKEHOLDER INPUT



Agency (EPA) should be dissolved and that the economy will turn around once the election occurs in the fall of 2016.

Interviewees said that there should be some type of "emergency" clause for unemployment benefits for workers in regions that collapse when an industry for which the region hinges disappears. Notably, many believe that the coal severance tax funds haven't been used to help the region but have been deployed to other state agencies for purposes outside of the scope of the sanctioned funds.

Stakeholders realize that within the region there are assets such as river, railroads and highways that will support some industries but deduce that no company wants to invest in the region.

Interviewees stated several issues that have created barriers to finding jobs including being an aging employee, drug use and competition with recent college graduates. Additionally, the lack of communication infrastructure such as broadband access is a detriment to the region.

Valuable Workforce Characteristics. Consisting of those currently in the workforce or those seeking employment, the

participants stated that they possess the following skills and competencies required by various broad industry categories.<sup>43</sup> Below is a list of many of those skills.

- Bookkeeping/Accounting
- Carpentry
- Communication
- Computer technology
- Construction
- Customer service
- Dedication/loyalty
- Dependability
- Electrical
- Equipment operation
- Hard working
- Heavy equipment operation
- Leadership
- Maintenance
- Management
- Mechanical
- Medical

- Mining
- Project management
- Safety
- Teamwork

Entrepreneurship and Business Startup. Participants expressed an interest in starting their own business when asked if they have ever considered starting a business or working for a startup company. Barriers for starting a business that were given as examples included the current condition of the economy, lack of financing options and lack of ideas. Stakeholders suggested that there are some support services that are needed such as assistance in writing a business plan.

Training for the Future. With a willingness to learn new skills, stakeholders responded with a broad range of interests when asked what types of training they would consider in preparation for a new job. Many realized that they need to seek training.

Additionally, almost all of the participants stated that they are willing to take training courses but currently do not have the time to take classes because they are constantly trying to

- Troubleshooter
- Welding
- Work ethic (driven)

provide for their families. Taking classes and being out of work, what little work they can find, will sacrifice their ability to provide basic human needs such as food, clothing and shelter for their families. Others said that because these are critical times for the region they would like to see some type of "certificate fast track" for certain skills such as welding.

Participants were disappointed that employers do not value their skills and experience but rather only look at applicants that have certificates. Others stated that the training programs are full or at capacity and that they didn't have time to wait. Interviewees said that they would do anything to keep from losing everything (family, house, car, etc.). Some interviewees said that they would consider an internship type arrangement that provided compensation and a path to obtain a full time position. Others said that they have considered going back to school to be licensed to drive a truck but that the reimbursement from the unemployment office prohibits



attending classes because they are unable to front the initial cost.

Interviewees said that the lack of computer access or broadband access creates significant hurdles when applying for jobs online or taking online educational courses.

Types of training that participants were interested in are listed below.

- Commercial Driver's License (CDL)
- Certifications for existing skills
- Computer skills
- Construction management
- Electrical
- Fiber optics installation
- Heavy equipment operation
- Information technology
- Law enforcement
- Leadership
- Lineman
- Management
- Mechanical engineering

- Nursing
- Welding and welding certification

Workforce Migration. When asked about their willingness to relocate for a job or if they would consider staying in the area, participants want to stay in their area for a job. However, many indicated that because there is a lack of jobs in the area that aren't directly related to the coal industry that they will have to consider relocating.

Stakeholders said that they are willing to drive up to four hours and in some instances across state lines for better paying jobs. Interviewees reiterated that they typically work more than 60 hours a week and driving for a job is not an issue. Others stated that they have considered working for extended periods of time out of state and coming home in between work periods so that their families are able to stay in the area.

Some examples of commuting times include traveling for two hours for \$21.00/hour jobs or working in Lexington during the week and coming home on the weekends for \$28.00/hour. Some indicated that they would drive up to 500 miles a day. Others are currently commuting one hour for \$9.30/hour jobs. However, many indicated that while they are familiar with the



road and highways of the area it could become hazardous to drive some of the roads in the area daily. Other said that if the job pays very well, they would consider relocating near the company.

Participants indicated that companies in surrounding states have realized that many former coal miners have more advanced welding and electrical skills and are marketing open positions to the former coal miners. This initiative, while it allows for the coal miner to support his or her family, will cause a long-term talent deficit in the region.

Wage Rate Concerns. Many participants, specifically those that have worked in coalmines said that they historically have been compensated for their skills and abilities with salaries that range from \$60,000 to \$100,000 per year. They then indicated that the jobs that are currently available in the region offer minimum wage compensation and in some cases that wage is lower than the unemployment benefits that the individual receives from the United States Department of Labor (DOL).

**Dreams and Dream Jobs**. A large majority of those interviewed indicated that they simply want a job that allows

them to remain in the environment for which they have been accustomed or raised, affords them the opportunity to raise their children, and provides for a comfortable quality of life. Many stated that they want a job that provides stability and a long-term career. Others stated that they want to use the skills and experience that they have in certain areas such as machinery maintenance and welding for related jobs in the area; however, many of those jobs require a bachelor's degree and seemingly discount experiential on-the-job training. Some interviewees took the opportunity to express dream jobs such as a Corvette test driver, game warden, and guitar maker.

Participants shared their desire for the dream jobs in the areas listed below.

- Certified welder
- Chemical engineer
- Computer technology
- Construction
- Electrician
- Entrepreneur
- Game Warden

#### STAKEHOLDER INPUT

- Health care
- Information technology
- Law enforcement
- Lineman/Electric Utility
- Manufacturing

- Mining
- Something with good benefits
- Something that provides stability
- Teach



#### RESIDENT SURVEY SUMMARY

A total of 1,796 residents of the East Kentucky Works region completed a resident survey. Many were distributed a job fairs and local unemployment offices, the survey was also available online.

Of those residents who responded to the survey, 62 percent were not employed, but looking for work, and 24 percent were employed full time all others were employed part time, self-employed or not employed and not looking for work.

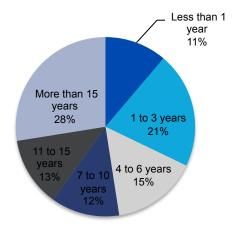
Employed. For those residents who are employed, more than half have been employed with their current employer three years or fewer. Nearly 30 percent have more than 15 years experience in their current field of employment.

For those employed residents, 48 percent would be interested in completing additional training in their current field. Computer training, management, business and office/clerical were the types of training employed residents were most interested in completing.

Fifty-two percent of employed residents have work experience or specialized training that qualifies them for a better job but cannot find that locally.

While employed residents commuted varying distances, 60 percent were interested in commuting more than 30 minutes one-way for a new job.

# HOW MUCH EXPERIENCE DO YOU HAVE IN YOUR CURRENT FIELD OF EMPLOYMENT?



**EKYWORKS** 



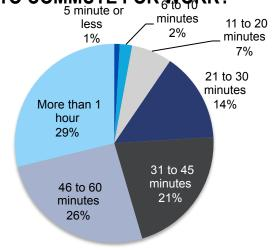
Unemployed. More than half of the unemployed residents were recently laid off or their company shut down. Fortynine percent of those unemployed were employed as recently as three months ago. Many of the respondents' most recent job was in coal mining, retail and health care.

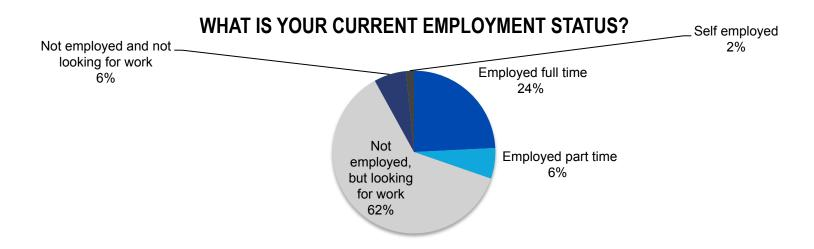
More than half of unemployed residents are willing to accept a new job paying \$14.99 per hour or less and another 24 percent would accept \$15.00 to \$19.99 an hour. When asked how far they were willing to commute one way for work 29 percent said more than one hour and another 26 percent responded 46 to 60 minutes.

Most respondents did not have any limitations on employment options with the exception of lack of job in their field.

Following are the full survey results.

## HOW FAR, ONE WAY, ARE YOU WILLING TO COMMUTE FOR WORK? 5 minute or reserved.





•

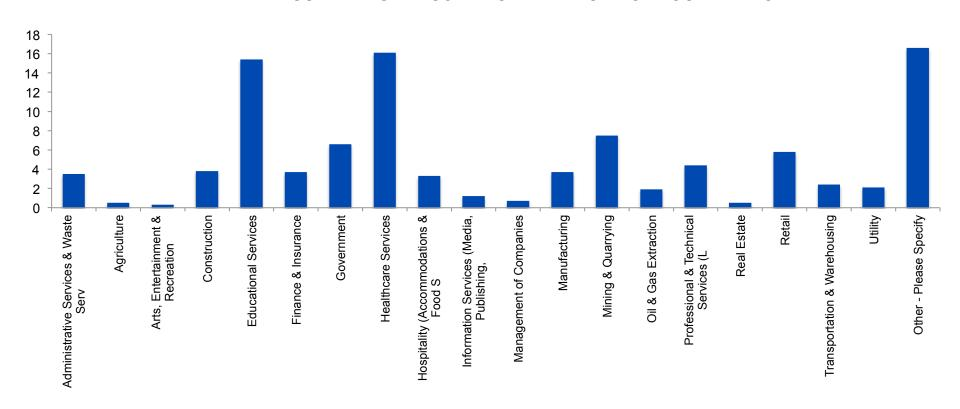
WHAT INDUSTRY BEST DESCRIBES THE NATURE OF YOUR EMPLOYMENT?	
Other - Please Specify	Count
Food Service	7
Non profit	6
Call center	4
Customer Service Rep	3
Social work	3
Career Advisor	2
Case management	2
Community Action	2
Nonprofit Community Development	2
Auto Repair	1
Banking	1
Career Services	1
Cleaning	1
Climber	1
Coal Miner	1
Community Assistance	1
Community Connect Center Funded By USDA	1
Community Outreach	1
Community Services	1
Corrections	1
Cosmetology	1
Counseling	1



WHAT INDUSTRY BEST DESCRIBES THE NATURE OF YOUR EMPLOYMENT?	
Other - Please Specify	Count
County	1
CSR	1
Custodial	1
Data Entry	1
Delivery	1
Disability Services	1
Dollar General	1
Factory Worker	1
Faith/Religion	1
Forestry	1
Graphic Design, Screen Printing, Vinyl Work	1
Head Start	1
Healthcare Research	1
Heavy Equipment Operator	1
Hospital Security	1
Housekeeping/Light Maintenance	1
Human Resources And Accounts Payable At A Durable Medical Equipment Company	1
Human Services	1
Insurance Adjustor	1
Labor Union	1
Market Research	1
Mental Health	1
Metal Recycling	1
Over The Phone Interviewer	1
Personal Assistant	1
Pharmaceuticals	1
Production Planning, Inventory Control, Buyer, And Seller	1
Property Maintenance	1
Sales	1
Security	1
Service	1
Self Contracting/ Handy Man	1
Social Security	1
Substance Abuse Counselor	1
USPS	1
Welder	1
Workforce Investment	1



#### WHAT INDUSTRY BEST DESCRIBES THE NATURE OF YOUR EMPLOYMENT?



WHAT IS YOUR CURRENT JOB TITLE OR WHAT POSITION DO YOU CURRENTLY HOLD?		
Other - Please Specify	Count	
Case Management	3	
Correction Officer	3	
Career Advisor	2	



#### WHAT IS YOUR CURRENT JOB TITLE OR WHAT POSITION DO YOU CURRENTLY HOLD? Other - Please Specify Count Cook 2 **Equipment Operator** 2 2 Interviewer Mechanic 2 Substance Abuse Counselor 2 1 Accountant Administrative Coordinator 1 Affordable Care Act Insurance 1 Americorps VISTA 1 Auctioneering 1 Bouncer 1 **Bus Driver** 1 Car Detailer 1 Case Worker 1 Certified Nurse Aide 1 Civil Servant 1 Climber 1 CAN 1 Commercial Roofing 1 Contract Labor 1



#### WHAT IS YOUR CURRENT JOB TITLE OR WHAT POSITION DO YOU CURRENTLY HOLD? Other - Please Specify Count Cosmetologist 1 Custodial 1 Customer Service Representative 1 Data Entry 1 **Development Coordinator** 1 1 Electrician EMT 1 **Executive Director** 1 Facilitator 1 Factory Worker 1 Fire Fighter 1 Forestry 1 Gas Fracturing Mechanic 1 Gas Station Attendant 1 Government Employed 1 Graphic Designer, Production Associate, And Bookkeeper 1 Grounds Keeping 1 Healthcare- Case Management 1 Housing Counselor 1 Instrumentation Tech 1



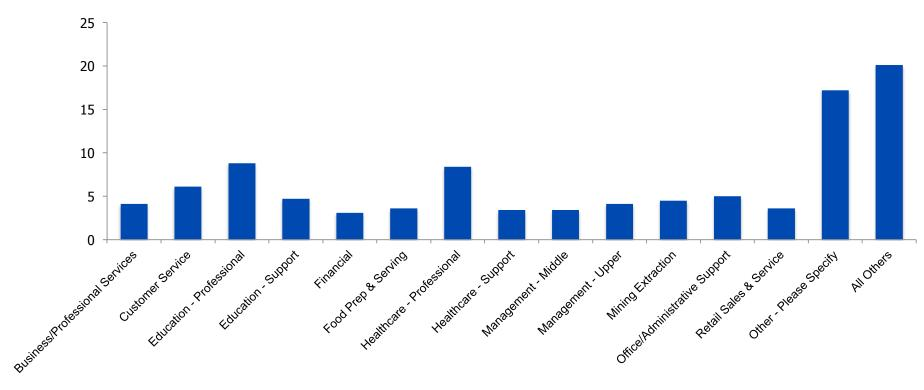
#### WHAT IS YOUR CURRENT JOB TITLE OR WHAT POSITION DO YOU CURRENTLY HOLD? Other - Please Specify Count Insurance Adjustor 1 Intake Worker 1 Kitchen 1 Letter Carrier 1 Licensed Massage Therapist 1 Loss Prevention And Safety 1 Machine Operator 1 Medical Billing 1 Mental Health - Working With Youth 1 Mine Electrician 1 Mining Monitoring 1 Night Stock 1 Office Assistant 1 Office Manager 1 Operations Technician, Housekeeping Supervisor 1 Operator 1 Outreach Worker 1 Owner Director 1 Owner-Operator 1 Pastor 1



#### WHAT IS YOUR CURRENT JOB TITLE OR WHAT POSITION DO YOU CURRENTLY HOLD? Other - Please Specify Count Pharmacy Technician 1 Police Examiner 1 Quality Inspector 1 **Quality Technician** 1 Research 1 1 Sales Service Center Manager 1 Social Work 1 Soft Skills Trainer/Job Clubs Coordinator 1 Software Engineer 1 Senior Account Executive 1 Statistician 1 Substitute Teacher 1 Telemarketing 1 Truck Driving 1 Tutor 1 Unemployed 1 Welder, Pipefitter 1 Workforce Development 1

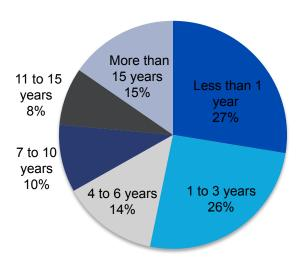


#### WHAT IS YOUR CURRENT JOB TITLE OR WHAT POSITION DO YOU CURRENTLY HOLD?

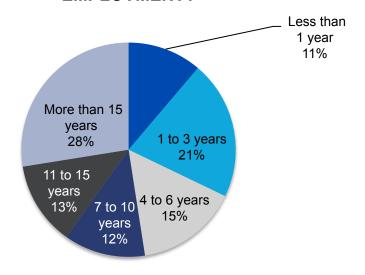




### HOW LONG HAVE YOU BEEN EMPLOYED WITH THIS COMPANY?



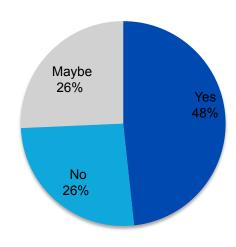
# HOW MUCH EXPERIENCE DO YOU HAVE IN YOUR CURRENT FIELD OF EMPLOYMENT?



EKYWORKS PAGE 119



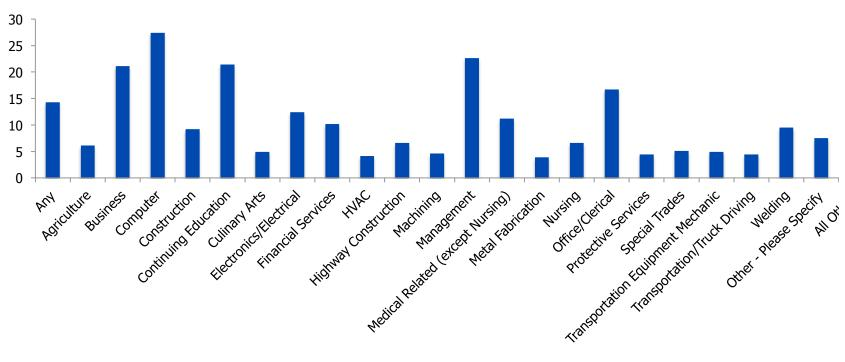
## WOULD YOU BE INTERESTED IN COMPLETING ANY TRAINING IN YOUR CURRENT FIELD OF EMPLOYMENT?



EKYWORKS PAGE 120



## WHAT TYPE OF TRAINING WOULD BE OF INTEREST TO YOU? (PLEASE MARK ALL THAT APPLY.)



WHAT TYPE OF TRAINING WOULD BE OF INTEREST TO YOU? (PLEASE MARK ALL THAT APPLY.)	
Other - Please Specify	
Any Professional Development	Grant writing and management
Billing	Human Resources
Blue prints	Human services

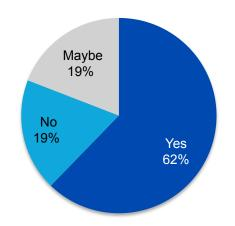


#### WHAT TYPE OF TRAINING WOULD BE OF INTEREST TO YOU? (PLEASE MARK ALL THAT APPLY.)

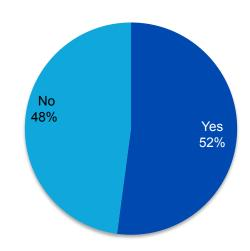
Other - Please Specify	
Carpentry	Leadership Development
Carpentry Work	Library Science
Classes on new techniques, computer program education	Office Work
Community Development	Paralegal
Computers	Photography
Customer/Human Services	Real Estate
Diesel Mechanic	Self-improvement and mentoring others
Educational	Social
Educational /Disabilities Children ages 3-4	Social worker or medical assistant
Educational doctorate	State police training
Educational/Disabilities	Technology
Food Service	Vet technical
Government Programs	



# WOULD YOU BE INTERESTED IN TRAINING TO ACQUIRE NEW JOB SKILLS?

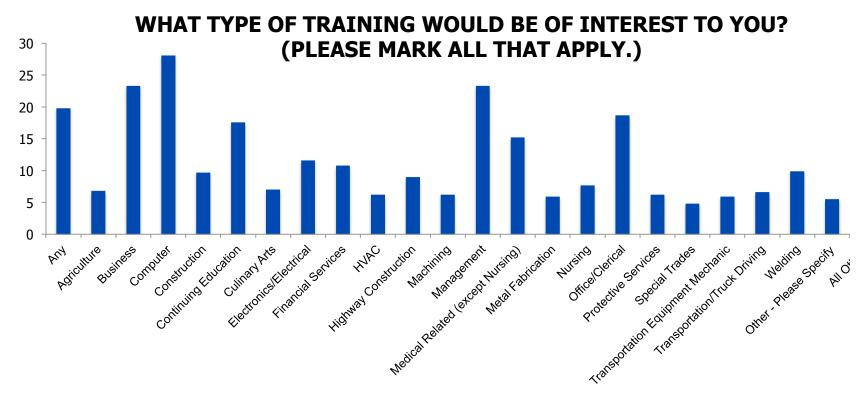


# DO YOU HAVE ANY WORK EXPERIENCE OR SPECIALIZED TRAINING THAT QUALIFIES YOU FOR A BETTER JOB THAN THE ONE YOU HAVE NOW BUT CAN'T FIND THAT EMPLOYMENT LOCALLY?



EKYWORKS PAGE 123





What type of training would be of interest to you? (Please mark all that apply.)	
Other - Please Specify	
Anything in law	Foreign languages
Any Professional Development	Human Resources
Architecture	Interior Design
Billing & Coding	Office work



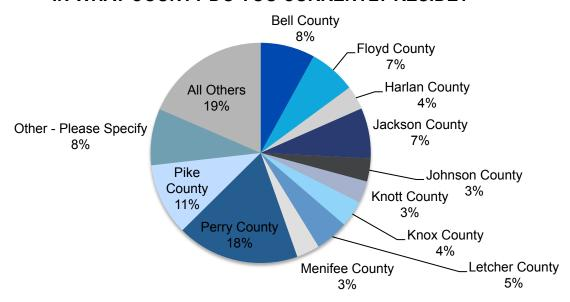
#### What type of training would be of interest to you? (Please mark all that apply.) Other - Please Specify Corrections Paralegal Counseling Plumbing Customer/Human services Real Estate Cutting tree stump removal Sales Education Self-improvement and mentoring others Surveying Educational administration Engineering Tourism Fine and performing arts Vet. Assistant or Forestry

IN WHAT COUNTY DO YOU CURRENTLY RESIDE?	
Value	Percent
Bell County	8.0%
Boyd County	0.5%
Breathitt County	1.9%
Carter County	1.4%
Clay County	1.6%
Elliott County	0.2%
Floyd County	6.9%

#### STAKEHOLDER INPUT

Greenup County	0.4%
Harlan County	3.5%
Jackson County	7.4%
Johnson County	3.4%
Knott County	3.2%
Knox County	3.9%
Lawrence County	1.2%
Lee County	2.8%
Leslie County	1.2%
Letcher County	4.9%
Lewis County	0.2%
Magoffin County	0.5%
Martin County	0.7%
Menifee County	3.4%
Morgan County	2.3%
Owsley County	0.9%
Perry County	18.0%
Pike County	10.6%
Rowan County	2.3%
Wolfe County	0.4%
Other - Please Specify	8.3%

#### IN WHAT COUNTY DO YOU CURRENTLY RESIDE?



IN WHAT COUNTY DO YOU CURRENTLY RESIDE?	
Other - Please Specify	County
Laurel County	5
Mingo County, West Virginia	3
Bath County	2
Estill County	2
Madison County	2
Montgomery County	2

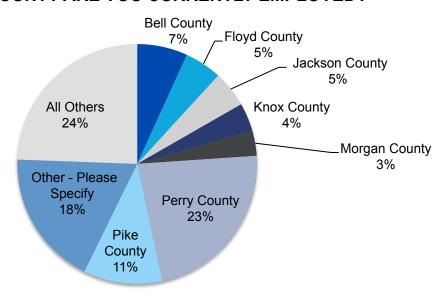


#### IN WHAT COUNTY DO YOU CURRENTLY RESIDE? Other - Please Specify County Whitley County 2 Adair County 1 **Buchanan County** 1 Fayette County 1 Fleming County 1 Logan County, West Virginia 1 Pulaski County 1 Tazewell County, Virginia 1 Warren County 1

•



#### IN WHAT COUNTY ARE YOU CURRENTLY EMPLOYED?



IN WHAT COUNTY ARE YOU CURRENTLY EMPLOYED?	
Value	Percent
Bell County	6.8%
Boyd County	0.7%
Breathitt County	1.8%
Carter County	0.7%
Clay County	1.3%

IN WHAT COUNTY ARE YOU CURRENTLY EMPLOYED?	
Value	Percent
Floyd County	5.0%
Greenup County	0.5%
Harlan County	2.9%
Jackson County	4.9%
Johnson County	2.5%
Knott County	1.3%
Knox County	3.8%
Lawrence County	0.5%
Lee County	2.0%
Leslie County	0.5%
Letcher County	2.2%
Magoffin County	0.5%
Martin County	1.4%
Menifee County	2.2%
Morgan County	3.4%
Owsley County	0.7%
Perry County	22.7%
Pike County	10.6%
Rowan County	2.5%



# IN WHAT COUNTY ARE YOU CURRENTLY EMPLOYED? Value Percent Wolfe County 0.2% Other - Please Specify 18.3%

IN WHAT COUNTY ARE YOU CURRENTLY EMPLOYED?	
Other - Please Specify	County
Laurel County	9
Fayette county	5
Mingo County, West Virginia	3
Montgomery County	3
Whitley County	3
Estill County	2
Logan County, West Virginia	2
Madison County	2
Norton, Virginia	2
Adair County	1
Based in Lexington	1
Bath County	1
Belmont County, Ohio	1



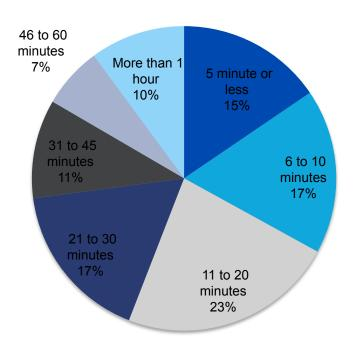
Other - Please Specify         County           Buchanan County         1           Claiborne County, Tennessee         1           Clark County         1           Clark Sburg, West Virginia (Harrison County)         1           Dickenson County, Virginia         1           Employed through Georgia and travel around Eastern Ky         1           Fleming County         1           I have to travel to Harlan, Manchester, Barbourville, Middlesboro, London, Prestonsburg and Tazewell TN         1           Indiana         1           Jefferson City, Tennessee (Jefferson County)         1           Lexington         1           Multiple Counties         1           Multiple Counties         1           Multiple including Laurel         1           Office is in Knott but travel the state         1           Perry County, but work in the Big Sandy Region         1           Probell County         1           Prichard, West Virginia         1           Fulsaki County         1           Falseigh County, West Virginia         1	IN WHAT COUNTY ARE YOU CURRENTLY EMPLOYED?	
Claiborne County, Tennessee       1         Clark County       1         Clark Sburg, West Virginia (Harrison County)       1         Dickenson County, Virginia       1         Employed through Georgia and travel around Eastern Ky       1         Fleming County       1         Hamblen County, TN       1         I have to travel to Harlan, Manchester, Barbourville, Middlesboro, London, Prestonsburg and Tazewell TN       1         Indiana       1         Jefferson City, Tennessee (Jefferson County)       1         Lexington       1         Multiple Counties       1         Multiple including Laurel       1         Office is in Knott but travel the state       1         Perry County, but work in the Big Sandy Region       1         Powell County       1         Prichard, West Virginia       1         Plaski County       1	Other - Please Specify	County
Clark County Clark Sburg, West Virginia (Harrison County) Dickenson County, Virginia Employed through Georgia and travel around Eastern Ky Fleming County Hamblen County, TN I have to travel to Harlan, Manchester, Barbourville, Middlesboro, London, Prestonsburg and Tazewell TN Indiana I didina I didi	Buchanan County	1
Clarksburg, West Virginia (Harrison County)  Dickenson County, Virginia  Employed through Georgia and travel around Eastern Ky  Fleming County  Hamblen County, TN  I have to travel to Harlan, Manchester, Barbourville, Middlesboro, London, Prestonsburg and Tazewell TN  Indiana  Jefferson City, Tennessee (Jefferson County)  Lexington  Multiple Counties  Multiple Counties  1  Office is in Knott but travel the state  Perry County, but work in the Big Sandy Region  Prichard, West Virginia  Pulsaki County  1  Pulsaki County  1  1  1  1  1  1  1  1  1  1  1  1  1	Claiborne County, Tennessee	1
Dickenson County, Virginia  Employed through Georgia and travel around Eastern Ky  Fleming County  Hamblen County, TN  I have to travel to Harlan, Manchester, Barbourville, Middlesboro, London, Prestonsburg and Tazewell TN  Indiana  Jefferson City, Tennessee (Jefferson County)  Lexington  Multiple Counties  Multiple counties  Multiple including Laurel  Office is in Knott but travel the state  Perry County, but work in the Big Sandy Region  Prichard, West Virginia  Pulaski County  1  1  1  1  1  1  1  1  1  1  1  1  1	Clark County	1
Employed through Georgia and travel around Eastern Ky  Fleming County  Hamblen County, TN  I have to travel to Harlan, Manchester, Barbourville, Middlesboro, London, Prestonsburg and Tazewell TN  Indiana  Jefferson City, Tennessee (Jefferson County)  Lexington  Multiple Counties  Multiple including Laurel  Office is in Knott but travel the state  Perry County, but work in the Big Sandy Region  Powell County  Prichard, West Virginia  Pulsaki County  1	Clarksburg, West Virginia (Harrison County)	1
Fleming County Hamblen County, TN  I have to travel to Harlan, Manchester, Barbourville, Middlesboro, London, Prestonsburg and Tazewell TN  Indiana  Jefferson City, Tennessee (Jefferson County)  Lexington  Multiple Counties  Multiple including Laurel  Office is in Knott but travel the state  Perry County, but work in the Big Sandy Region  Powell County  Prichard, West Virginia  Pulaski County  1	Dickenson County, Virginia	1
Hamblen County, TN  I have to travel to Harlan, Manchester, Barbourville, Middlesboro, London, Prestonsburg and Tazewell TN  Indiana  Jefferson City, Tennessee (Jefferson County)  Lexington  Multiple Counties  Multiple including Laurel  Office is in Knott but travel the state  Perry County, but work in the Big Sandy Region  Powell County  Prichard, West Virginia  Pulaski County  1  1  1  1  1  1  1  1  1  1  1  1  1	Employed through Georgia and travel around Eastern Ky	1
I have to travel to Harlan, Manchester, Barbourville, Middlesboro, London, Prestonsburg and Tazewell TN  Indiana  Jefferson City, Tennessee (Jefferson County)  Lexington  Multiple Counties  Multiple including Laurel  Office is in Knott but travel the state  Perry County, but work in the Big Sandy Region  Prichard, West Virginia  Pulaski County  1  1  1  1  1  1  1  1  1  1  1  1  1	Fleming County	1
Indiana 1 1  Jefferson City, Tennessee (Jefferson County) 1 1  Lexington 1 1  Multiple Counties 1 1  Multiple including Laurel 1 1  Office is in Knott but travel the state 1 1  Perry County, but work in the Big Sandy Region 1 1  Prichard, West Virginia 1 1  Pulaski County 1 1	Hamblen County, TN	1
Jefferson City, Tennessee (Jefferson County)  Lexington  Multiple Counties  1  Multiple including Laurel  Office is in Knott but travel the state  1  Perry County, but work in the Big Sandy Region  Powell County  1  Prichard, West Virginia  Pulaski County  1	I have to travel to Harlan, Manchester, Barbourville, Middlesboro, London, Prestonsburg and Tazewell TN	1
Lexington 1  Multiple Counties 1  Multiple including Laurel 1  Office is in Knott but travel the state 1  Perry County, but work in the Big Sandy Region 1  Powell County 1  Prichard, West Virginia 1  Pulaski County 1	Indiana	1
Multiple Counties 1  Multiple including Laurel 1  Office is in Knott but travel the state 1  Perry County, but work in the Big Sandy Region 1  Powell County 1  Prichard, West Virginia 1  Pulaski County 1	Jefferson City, Tennessee (Jefferson County)	1
Multiple including Laurel 1  Office is in Knott but travel the state 1  Perry County, but work in the Big Sandy Region 1  Powell County 1  Prichard, West Virginia 1  Pulaski County 1	Lexington	1
Office is in Knott but travel the state 1 Perry County, but work in the Big Sandy Region 1 Powell County 1 Prichard, West Virginia 1 Pulaski County 1	Multiple Counties	1
Perry County, but work in the Big Sandy Region 1  Powell County 1  Prichard, West Virginia 1  Pulaski County 1	Multiple including Laurel	1
Powell County 1 Prichard, West Virginia 1 Pulaski County 1	Office is in Knott but travel the state	1
Prichard, West Virginia 1 Pulaski County 1	Perry County, but work in the Big Sandy Region	1
Pulaski County 1	Powell County	1
	Prichard, West Virginia	1
Raleigh County, West Virginia 1	Pulaski County	1
	Raleigh County, West Virginia	1



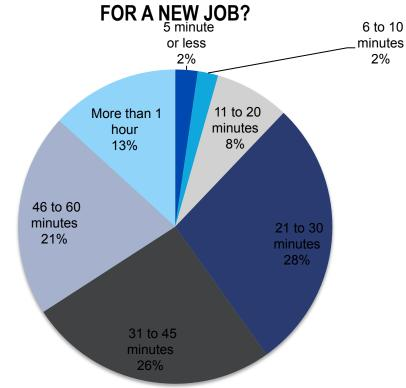
#### IN WHAT COUNTY ARE YOU CURRENTLY EMPLOYED? Other - Please Specify County Rockcastle County 1 Scott county Tazewell County, Virginia 1 Tazewell, Tennessee (Claiborne County) 1 Tennessee Warren County 1 Washington, Virginia (Rappahannock County) 1 Wayne County Weston, West Virginia (Lewis County) West Virginia



### HOW LONG IS YOUR COMMUTE, ONE WAY, TO WORK EACH DAY?



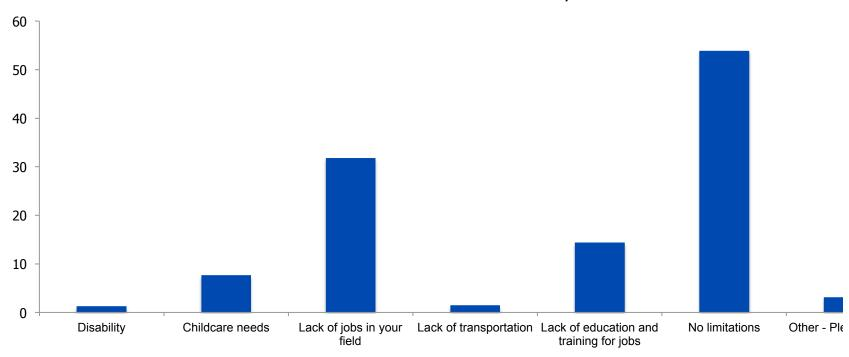
### HOW FAR, ONE WAY, WOULD YOU COMMUTE FOR A NEW JOB?



EKYWORKS PAGE 134



## ARE YOUR EMPLOYMENT OPTIONS LIMITED BY ANY OF THE FOLLOWING? (PLEASE MARK ALL THAT APPLY.)



# ARE YOUR EMPLOYMENT OPTIONS LIMITED BY ANY OF THE FOLLOWING? (PLEASE MARK ALL THAT APPLY.) Other - Please Specify Eldercare responsibilities. I am place-bound at this time. Health related but not officially disabled

High speed Internet

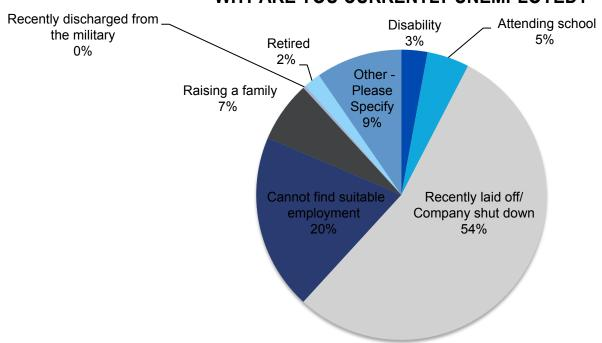


#### ARE YOUR EMPLOYMENT OPTIONS LIMITED BY ANY OF THE FOLLOWING? (PLEASE MARK ALL THAT APPLY.) Other - Please Specify In school Inability to relocate, impractical commutes Insufficient pay Judged before given a chance. Lack of jobs Lower pay in my field in a Perry County Mental health issues Need 6 more years to retire No jobs in ANY field in this county! None Not originally from area Retired on social security Snow/rain

Too much government. Less handouts, more free markets. End wasteful programs like SOAR



#### WHY ARE YOU CURRENTLY UNEMPLOYED?



#### WHY ARE YOU CURRENTLY UNEMPLOYED?

Other - Please Specify

Laid Off/Released/Fired

Discharged

Fired

Fired because of snow



WHY ARE YOU CURRENILY UNEMPLOYED?
Other - Please Specify
Laid off
Lay off
Lay off
Let go
Let go during medical leave for workplace injury
Released
Released from job
Terminated
Injury/Medical Reason
Got hurt on job
Had to miss too much work, due to being involved in a grotesque car wreck last month.
Illness
Injured at work
Medical
Medical leave
Quite/Left Job
Left job
Left job due to death in the family
Left overseas employment
Left previous job after being robbed at gunpoint



WHY ARE YOU CURRENTLY UNEMPLOYED?
Other - Please Specify
Quit
Quit for personal reasons
Quit previous job
Recently quit due to company failures
Recently released from incarceration
Incarcerated
Just got out of prison January the fifth
Recently released from prison
Released from prison
Relocated
Just moved to find better opportunities
Just moved to the area
Moved
Moved from Indiana
Moved from Michigan
Moved here recently
Moved to care for family member
Moved to this area recently
New to Kentucky
Recently moved to area



#### WHY ARE YOU CURRENTLY UNEMPLOYED? Other - Please Specify Recently moved to area Relocated Relocated Relocating Was working out of state and just moved back Seeking work environment or pay Looking for a job that pays better. Need closer work Need sufficient work hours Wasn't happy with the hours that they provided Workplace harassment and manager drug use Seeking higher pay better benefits Was not happy at Schneider Wanted to do more Unable to find work Can not find a job at the time Lack of work Lack of work New teacher, was unable to find employment Not enough jobs

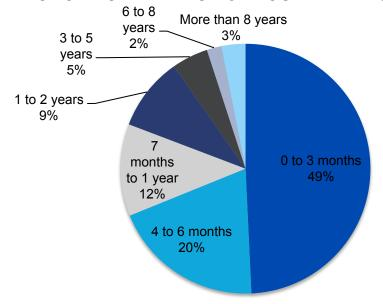


#### WHY ARE YOU CURRENTLY UNEMPLOYED? Other - Please Specify Other 65+ social security Attending school after company shut down Bills Clients Coal miner Company failing to work with employee Company sold out Completed assignment Divorce Family reasons Graduated Have special needs child can't find someone to work with schedule Home maker I worked at a detail shop and not much business Immigrant Just finished school Just out of high school Mines closed Mines shut down



#### WHY ARE YOU CURRENTLY UNEMPLOYED? Other - Please Specify Never worked No transportation Not worked in years OBAMA Personal issues Poor treatment at previous employer Project closure Recently graduated from school Returning from military training Self-employed Taking care of elderly grandfather Taking care of parents Waiting for correspondence from Uhaul to start work

#### HOW LONG HAS IT BEEN SINCE YOU WERE LAST EMPLOYED?



WHAT WAS THE LAST JOB YOU HELD?		
Response	Count	
Coal Mining	136	
Retail	42	
Healthcare (CNA, Medical Asst.)	28	
Clerical, receptionist	27	
Fast Food	26	
Foreman	21	
Customer Service	16	
Steel	16	
Maintenance	15	
Construction	14	
Laborer/factory worker	14	
Warehouse/Distribution	14	
Security	13	
Truck Driver	13	
Mechanic	12	
Housekeeping	10	



WHAT WAS THE LAST JOB YOU HELD?	
Response	Count
Cashier	9
Food Service	9
Education, not teacher	7
Oil and Gas	7
Railroad	7
Welding	7
Daycare worker	6
Manager	6
Equipment Operator	5
Landscaping/lawn care	5
Mine Boss	5
Teacher	5
Electrician	4
Nonprofit	4
Nursing	4
Operator	4
Pastor/Minister	4
Pharmacy technician	4
Self Employed	4
Sykes	4
Carpenter	3
	3
Case worker/Case manager	3
General dynamics information technology	3
Job Shop Never worked	3
Sales Associate	3
Smithfield	3
Aisin automotive	2
Assembly line worker	2
AT&T	2
Boilermaker	2
Car salesman	2
Corrections officer	2
Detail work/car washer	2
Dietary aid	2
Dishwasher	2
Driver	2
Dura-line Dura-line	2
Electronic tech.	2
Heavy equipment operator	2
Human resources	2



WHAT WAS THE LAST JOB YOU HELD?	
Response	Count
Janitor	2
Landman abstractor leasing agent	2
Line man	2
Logging/lumber	2
Marketing	2
Military	2
Painter	2
Printing	2
Rock springs	2
Server	2
Shift leader	2
Substitute teacher	2
Superintendent	2
Technical support	2
All American party rentals	1
Alpha	1
Engineer for American Electric Power	1
Knitter	1
U.S. navy- officer	1
(Ups) driver helper	1
@Home advisor	1
3m factory in cynthiana	1
A&A safety	1
Ac/dc repair	1
Academic consultant at HCTC	1
Account advisor	1
	1
Account manager	1
Activity's assistant	1
Affinity apparel	1
American woodmark	·
Americorps NCCC - environmental stewardship	1
Any thing to do with physical education and sports management	1
Appalachian regional manufacturing	1
Assembly operator	1
Assistant manager for uk summer housing	1
Auto technician	1
B&w resources equipment operator	1
Barge loader	1
BB1 tech cable install	1
Belt examiner	1
Bell ringer - salvation army	1



Response         Count           Bell Whitley/bell theater         1           Big sandy cap         1           Blaylock equipment company         1           Bma         1           Bo loader operator         1           BPM lumber in Hyden, Kentucky         1           Bristol group         1
Bell Whitley/bell theater1Big sandy cap1Blaylock equipment company1Bma1Bo loader operator1BPM lumber in Hyden, Kentucky1Bristol group1
Big sandy cap       1         Blaylock equipment company       1         Bma       1         Bo loader operator       1         BPM lumber in Hyden, Kentucky       1         Bristol group       1
Blaylock equipment company 1 Bma 1 Bo loader operator 1 BPM lumber in Hyden, Kentucky 1 Bristol group 1
Bma1Bo loader operator1BPM lumber in Hyden, Kentucky1Bristol group1
Bo loader operator 1 BPM lumber in Hyden, Kentucky 1 Bristol group 1
BPM lumber in Hyden, Kentucky 1 Bristol group 1
Bristol group 1
Bus driver 1
Cable installation (network/surveillance)
Caster operator 1
Caudill seed 1
Certified dietary manager 1
Clean room technician 1
Cma 1
Coca cola 1
Concrete finishes 1
Conston 1
Coyne textile services ssr 1
Crane operator 1
Crew 1
Crst 1
Cti foods 1
Curd surveying & land contracting 1
D & F Comm - groundsman 1
D&f communication 1
DBA RW Recycling and Landscaping 1
Dcs 1
Deboard Kentucky 1
Delivery driver 1
Deputy clerk 1
Deputy project manager at leonie industries in Kuwait 1
Diesel tech 1
Director of IT
Docks Creek LLC - loading/off loading barges onto train cars
Dr. Mary Oldfield
Draftsman/cad tech 1
Drier/parts dept 1
Ds & 4 intern
DSP at Mending Hearts, INC.
Dtr 1
Dye jet operator textile plant 1



WHAT WAS THE LAST JOB YOU HELD?		
Response	Count	
Electrical engineer	1	
Energy steam power maintenance	1	
Enersys	1	
Engine operations	1	
Engineer technician	1	
Engineering consultant	1	
England's furniture	1	
Factory SEKRI	1	
Fame & martin enterprise	1	
Family pharmacy	1	
Family support worker for Young Child / Every Child Succeeds	1	
Farm	1	
Field manager Rubicon Geological Consulting	1	
Field supervisor	1	
Finance officer	1	
Firefighter	1	
Fivcol home health	1	
Five D Enterprise - highway ad airfield lightning and electrical	1	
Floorhand	1	
Flours bakery	1	
Forklift operator	1	
Fortress	1	
Frenchburg job corp	1	
Funeral Director and Embalmer	1	
Gallaher Group - mail sorter	1	
Gciii	1	
Global marketing (Kirby)	1	
Government-owned location in the Philippines	1	
Greg day storm cleaning	1	
Guardian srg global	1	
Harry and David Seasonal	1	
Hitachi automotive inc.	1	
Hoisting engineer	1	
Holiday inn express	1	
Human services surveyor	1	
	1	
Icg IKIP job program	1	
Instructional assistant	1	
	•	
Insurance company	1	
Insurance examiner	•	
Intellisource	1	



WHAT WAS THE LAST JOB YOU HELD?	
Response	Count
Intern at Ocean City Police Department, MD	1
Job corps	1
Kdmk	1
Kelly services	1
Key services	1
Kingsbrook lifecore center	1
KY Division of Forestry	1
KY staffing - ATCO industries @ SRC Global	1
Labor operator for pine mountain lumbers Pikeville yard	1
Laurel cookie factory	1
Laying block	1
Laying city water line	1
Librarian	1
Lion's apparel, inc	1
Machine operator	1
Manpower for Pregis Corporation	1
Martin fork security	1
Material handler	1
Mendingheards	1
Metal cutter	1
Meterman	1
Mid-south electric	1
Millwright LG Fox	1
Mis director	1
Monitors and evaluation support	1
MRI technologist	1
Msha	1
Nationwide services	1
Nestle foods	1
Nights shift manager at Patriots Travel Center	1
Nightwatching equipment	1
Ns corp	1
Nutritionist	1
O.O.N. at Generations of Middlesboro	1
Oa2 wvdhhr	1
Older worker coordinator	1
Overhead crane	1
Park way pe	1
Parts delivery	1
Parts manager	1
Parts sales	1



WHAT WAS THE LAST JOB YOU HELD?		
Response	Count	
PC Technician / systems administrator	1	
Pca hazard arh	1	
Pec	1	
Perry manufacturing	1	
Pest control service technician	1	
Piano teacher	1	
Pioneer natural resources	1	
Pitman	1	
Plant operator/heavy equipment operator	1	
Plating assembly/builder	1	
Plumbing assistant	1	
Police	1	
Political office	1	
Postmaster	1	
Pre-shift examiner	1	
Professional gasket maker	1	
Program manager, med coordinator, day training manager	1	
Project management for a global pharmaceutical	1	
Quality inspector	1	
Quality tech at Nitto Denko	1	
Recreation specialist at F.C.I.	1	
Repair man	1	
Rescare	1	
Rigger	1	
Roofing	1	
S&G global	1	
Safety coordinator/production manager	1	
Sales	1	
Sanitation	1	
Sawmill work	1	
Seamstress	1	
Senior Account Specialist with Startek	1	
Senior operating technician	1	
Service director for Boyd County ford	1	
Servpro production tech	1	
Shermco inds	1	
Software implementation and customization for Lion	1	
Southern monument co.	1	
Special materials, inc.	1	
Specialized staffing	1	
Specimen technician	1	

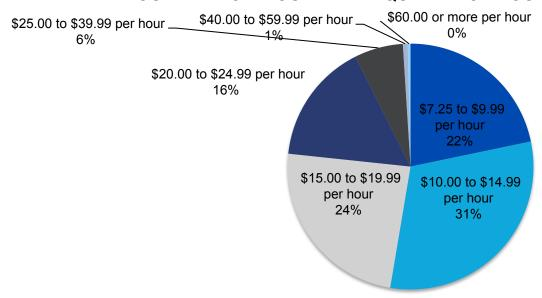


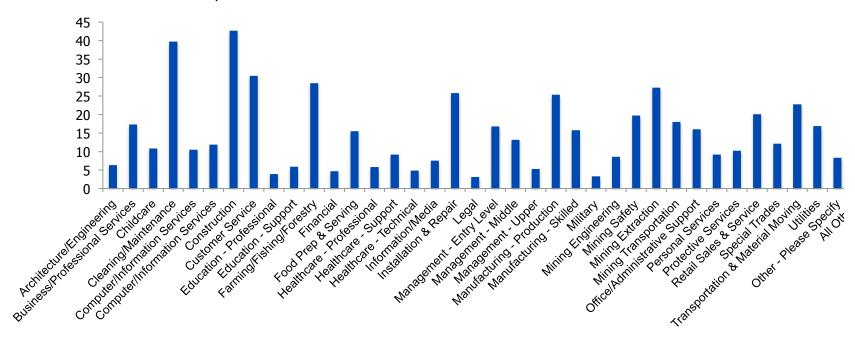
Response         Count           Srg global         1           Srna         1           Starcon - BMA         1	
Srg global         1           Srna         1           Starcon - BMA         1	
Srna1Starcon - BMA1	
Starcon - BMA 1	
Supervisor 1	
Support tech at Alternative Outlook 1	
Surveyor 1	
Sutherland 1	
SVS Ready Mix - driver/operator 1	
Team lead 1	
Tech assistant for Special Procedures 1	
Teco 1	
Telecommunications (fiber optic installer)	
Teller at bank	
Telpro Communications - field tech 1	
TempAppalachian Wireless PBX operator 1	
Ticket sales 1	
Tipple attendent 1	
Tlk, lic 1	
Toyota/employment plus 1	
Trackman 1	
Tramco Services Inc. Electric Motor and Mining Equipment rebuild 1	
Transportation 1	
U S Department of Justice 1	
U.P.S	
Union millwright 1	
Unlimited equipment 1	
Ups 1	
Vaughn septic 1	
Veolio environmental services 1	
Verifications researcher 1	
Vet tech 1	
Vice-president, Europe/Middle East 1	
Virginia Fuel Corporation - Anger Foreman in Roanoke, VA	
Volunteer recruiter - Intocision Call Center 1	
Wall tender 1	
Washer plant operator 1	
Wildcat buildings 1	
Work study 1	
Wright block and precast 1	
Wtw leasing 1	
Wurtland manor 1	



WHAT WAS THE LAST JOB YOU HELD?		
Response	Count	
Xerox	1	
Youth services coordinator	1	
Youth worker for DJJ	1	

#### WHAT HOURLY WAGE WOULD BE REQUIRED FOR YOU TO ACCEPT A NEW JOB?





Value	Percent
Architecture/Engineering	6.3%
Business/Professional Services	17.3%
Childcare	10.8%
Cleaning/Maintenance	39.7%



Value	Percent
Computer/Information Services Professional	10.5%
Computer/Information Services Support/Technician	11.9%
Construction	42.7%
Customer Service	30.5%
Education - Professional	3.9%
Education - Support	5.9%
Farming/Fishing/Forestry	28.5%
Financial	4.7%
Food Prep & Serving	15.5%
Healthcare - Professional	5.8%
Healthcare - Support	9.2%
Healthcare - Technical	4.9%
Information/Media	7.5%
Installation & Repair	25.8%
Legal	3.1%
Management - Entry Level	16.8%
Management - Middle	13.2%
Management - Upper	5.3%



Value	Percent
Manufacturing - Production (unskilled)	25.4%
Manufacturing - Skilled	15.8%
Military	3.3%
Mining Engineering	8.6%
Mining Safety	19.7%
Mining Extraction	27.3%
Mining Transportation	18.0%
Office/Administrative Support	16.0%
Personal Services	9.2%
Protective Services	10.2%
Retail Sales & Service	20.1%
Special Trades	12.1%
Transportation & Material Moving	22.8%
Utilities	16.9%
Other - Please Specify	8.3%



Other - Please Specify	Count
Welding and fabrication	5
Miner/coal	4
CDL license	4
Electrical maintenance and HVAC	3
Electrician	3
Security/Corrections	3
Medical coding or billing	2
Phlebotomist	2
Warehouse worker/laborer	2
Auto mechanic	2
Advisor	1
Any customer service	1
Any kind of work out doors that involves working with your hands	1
Anything	1
Assembly line	1
At risk youth	1
Banquet and special event serving	1
Business Assistant	1
Carpenter	1



Other - Please Specify	Count
Case manager	1
CDC & Telecom	1
Chemical operations	1
CNA	1
Communication	1
Concrete finisher	1
Data Entry	1
Disabled	1
Driver	1
Electrical technician	1
Electricity	1
Environmental biology	1
Equipment	1
Equipment operator	1
Fiber optic installations or CEO installations	1
Fiber Optics, Electrical Equipment Repair	1
Forklift operator	1
Front end loader/operator	1
Graphic design	1



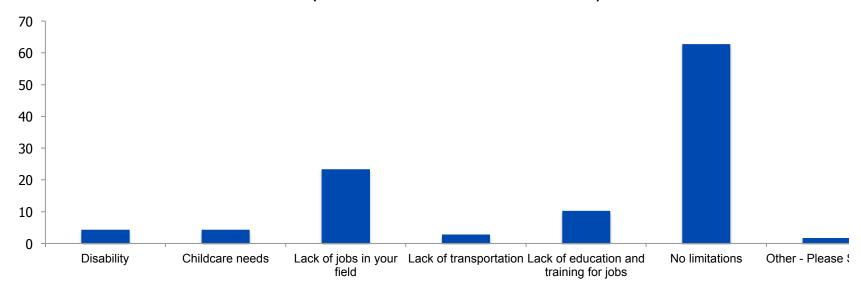
Other - Please Specify	Count
Heavy equipment operator	1
Hi-lo operator	1
Human services	1
I can do anything i set my mind to just need an opportunity!	1
Industrial maintenance/technician	1
Insurance	1
Insurance Agent	1
Leasing minerals for utility company	1
Linemen	1
Manual labor. Recycling companies	1
Meat fabrication and identification	1
Mental Health	1
Nutrition	1
Paralegal	1
Process tech, refinery/chemical plant operations	1
Realtor	1
Receptionist	1
Residential electricity	1
Sales associate	1



Other - Please Specify	Count
Small electronics repair	1
Social work	1
Substitute at Bell Whitley	1
Telemarketing	1
This will be 1st job	1
Tree trimmer	1
Truck parts and automotive parts	1
Vet	1



### ARE YOUR EMPLOYMENT OPTIONS LIMITED BY ANY OF THE FOLLOWING? (PLEASE MARK ALL THAT APPLY.)



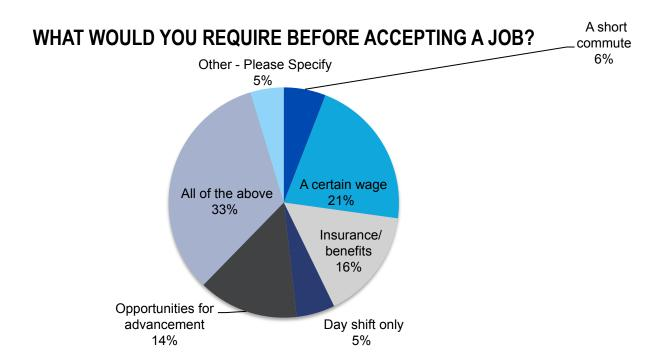
# ARE YOUR EMPLOYMENT OPTIONS LIMITED BY ANY OF THE FOLLOWING? (PLEASE MARK ALL THAT APPLY.) Other - Please Specify Age and family illness Asthma College Convicted felon

**EKYWORKS** 



#### ARE YOUR EMPLOYMENT OPTIONS LIMITED BY ANY OF THE FOLLOWING? (PLEASE MARK ALL THAT APPLY.) Other - Please Specify Felony conviction Felony record Full time student Heavy equipment operator I have Multiple Sclerosis with disabling effects Lack of HELP Lack of jobs in the area Lack of jobs in Perry County, Kentucky Limitations Location Need hours to be while my children are in school No education opportunities for unemployed miners. Retraining not available to miners. Qualifications to get education are out of reach, if you are an unemployed miner you should receive free education regardless of household income. Pregnancy Price of gas School Too far from any jobs to drive





WHAT WOULD YOU REQUIRE BEFORE ACCEPTING A JOB?		
Other - Please Specify	Count	
Any Job/No Requirements		12
Unable to Work		4
Stability		3
Shift Accommodations		3
Full Time		3
Certain Hours		3



#### WHAT WOULD YOU REQUIRE BEFORE ACCEPTING A JOB? Other - Please Specify Count Flexible Hours 2 Retired not looking for work 1 Hourly wage 1 A Challenge 1 Consistent hours 1 Flexible hours 1 Full time 1 Hours that work with my class schedule 1 Days off for school 1 Job not requiring high school diploma 1 Nonunion 1 Not sure 1 1 On bus line

IN WHAT COUNTY DO YOU CURRENTLY RESIDE?		
Value	Percent	
Bell County	8.2%	
Boyd County	9.1%	
Breathitt County	2.9%	



IN WHAT COUNTY DO YOU CURRENTLY RESIDE?			
Value	Percent		
Carter County	3.9%		
Clay County	0.2%		
Floyd County	3.8%		
Greenup County	4.6%		
Harlan County	10.5%		
Johnson County	4.9%		
Knott County	6.2%		
Knox County	0.5%		
Lawrence County	5.0%		
Lee County	0.2%		
Leslie County	4.4%		
Letcher County	3.6%		
Lewis County	0.5%		
Magoffin County	2.3%		
Martin County	1.8%		
Menifee County	1.8%		
Morgan County	1.4%		
Owsley County	0.2%		
Perry County	11.1%		



# IN WHAT COUNTY DO YOU CURRENTLY RESIDE? Value Percent Pike County 1.1% Rowan County 5.2% Wolfe County 0.3% Other - Please Specify 6.7%

IN WHAT COUNTY DO YOU CURRENTLY RESIDE?			
Other - Please Specify	Count		
Lawrence County, Ohio	3		
Scioto County, Ohio	3		
Claiborne County, Tennessee	2		
Wayne County, West Virginia	1		
Fleming County	1		
Mingo County, West Virginia	1		
Bath County	1		
Buchanan County	1		
Cabell County	1		
Gallia County	1		

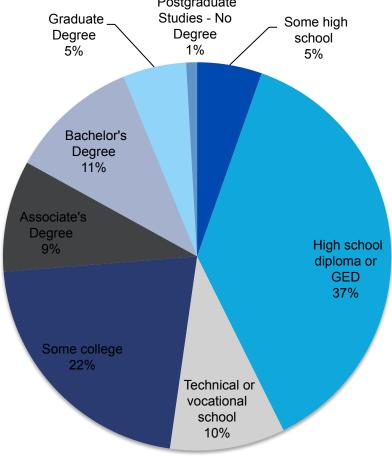
#### STAKEHOLDER INPUT



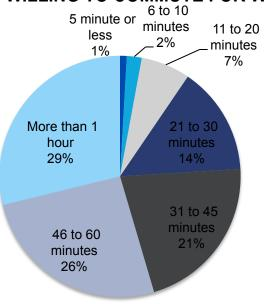
Kanawha County, West Virginia	1
Montgomery County	1
Kenton County	1
Putnam County	1
Sevier County	1
Whitley County	1



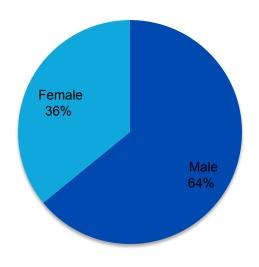
## WHAT IS THE HIGHEST LEVEL OF EDUCATION YOU HAVE COMPLETED?



### HOW FAR, ONE WAY, ARE YOU WILLING TO COMMUTE FOR WORK?



#### WHAT IS YOUR GENDER?





#### **EMPLOYER SURVEY RESULTS**

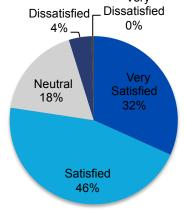
An online survey was designed to gain feedback from employers in the East Kentucky Works regions. The survey was in the field for 10 weeks, from January 20<sup>th</sup> to March 17<sup>r</sup> 2016. A total of 233 employers completed the survey.

Respondents represented all industry sectors and large and small employers. Most (66 percent) have been an employer in East Kentucky for more than 20 years and only one percent has been an employer less than one year. Employers also represented all counties in the region.

Nearly 80 percent of employers responding to the survey are satisfied or very satisfied with the employees in East Kentucky. Only four percent were dissatisfied and no one reported being very dissatisfied.

When asked to rank the top skills areas for employees and their satisfaction with those skills in East Kentucky. Trainability was considered the most important skill and 76.8 percent of employers are satisfied or very satisfied.

## PLEASE RATE YOUR OVERALL SATISFACTION WITH THE EMPLOYEES YOU HIRE IN EAST KENTUCKY:



#### SKILL AREAS IMPORTANT TO EMPLOYEES SUCCESS

Rank	Skill	Very Satisfied/
		Satisfied
1	Trainability (Ability to Learn New Tasks)	76.8%
2	Productivity	77.9%
3	Soft Skills (Reading, Writing, Basic Math, Communication, Teamwork)	71.8%
4	Technical Skills (Equipment Operation, Maintenance, Computer Skills)	73.9%
5	Employer/Employee Relationship	83.3%
6	Punctuality	71.7%



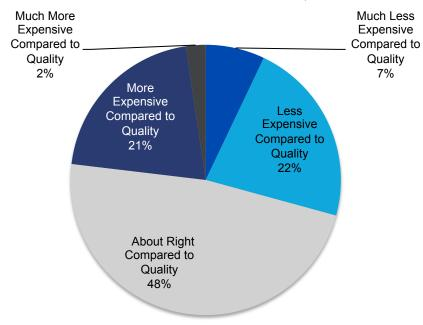
Nearly half of employers have an average daily absenteeism rate of less than one percent and a third have less than one percent annual turnover. Better salary is the top reason employees leave a company followed by better benefits, according to employers surveyed. More than 60 percent of the employer's workforce has been with the company six years or more.

Overall employee availability is a challenge for employers with 53 percent saying it is difficult to find workers and another nine percent saying it is very difficult. The most common challenges include lack of technical skills sets, lack of required educational background and salary not meeting expectations.

A quarter of employers reported employees driving more than 50 miles one-way for work, with 49 percent driving 21 to 50 miles one-way.

The majority of employers considered the cost of labor to be about right or less expensive compared to quality.

#### DO YOU BELIEVE THE COST OF LABOR IN EAST KENTUCKY IS IN LINE WITH QUALITY?

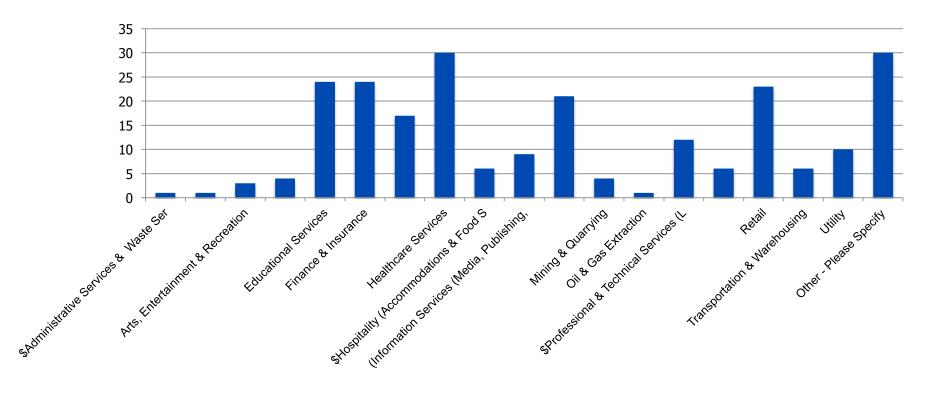


Only 56 percent of employers recruit from outside of the regions for available positions. Of those employers 40 percent found it difficult and another 14 percent found it very difficult to recruit for those positions.



Forty-two percent of employers have hired a college graduate for a job that does not require a degree. The primary reasons were an abundance of degreed individuals and a degree not relevant to the jobs. More than half of employers said a high school diploma or GED was the required education level for the majority of positions at their facility. Employers felt computer, mining/quarrying, soft skills and welding were training areas being most adequately addressed in the region.

#### WHAT IS THE PRIMARY BUSINESS SECTOR IN WHICH YOUR COMPANY OPERATES?

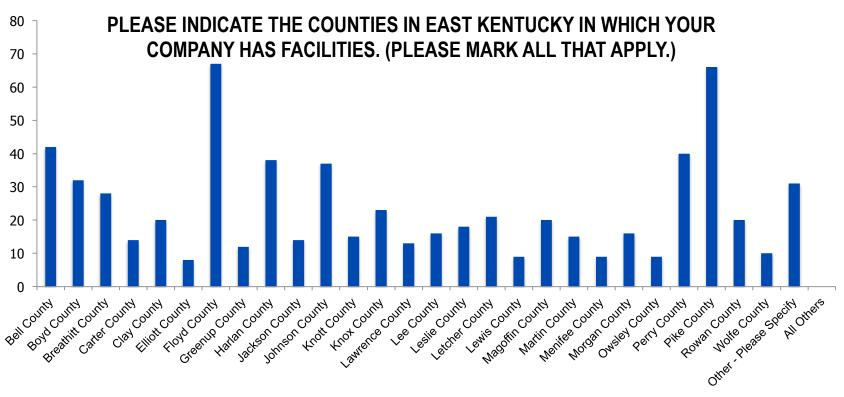


**EKYWORKS** 



WHAT IS THE PRIMARY BUSINESS SECTOR IN WHICH YOUR COMPANY OPERATES?		
Other - Please Specify		
Automotive	ІТ	
Automotive sales/parts/service	Job Training and Placement	
Banking	Media	
Business consultants	Non-Profit	
Church/Non-Profit	Non-Profit with emphasis on retail and job placement	
Commercial Refrigeration services	Nonprofit Organization	
Construction/Mining/Quarry	Non profit service provider	
Distribution	Nonprofit Social Services Agency	
Economic development	Operations & Maintenance	
Energy	Pet health care	
Environmental Consulting	Public Transit	
Federal Credit Union	Social Outreach	
HVAC	Social Services	
Income tax refund	Substance Abuse Counseling and Testing	
Insurance	Telecommunications	





Value	Percent	Count
Bell County	18.1%	42
Boyd County	13.8%	32
Breathitt County	12.1%	28
Carter County	6.0%	14



Value	Percent	Count
Clay County	8.6%	20
Elliott County	3.4%	8
Floyd County	28.9%	67
Greenup County	5.2%	12
Harlan County	16.4%	38
Jackson County	6.0%	14
Johnson County	15.9%	37
Knott County	6.5%	15
Knox County	9.9%	23
Lawrence County	5.6%	13
Lee County	6.9%	16
Leslie County	7.8%	18
Letcher County	9.1%	21
Lewis County	3.9%	9
Magoffin County	8.6%	20
Martin County	6.5%	15
Menifee County	3.9%	9
Morgan County	6.9%	16
Owsley County	3.9%	9

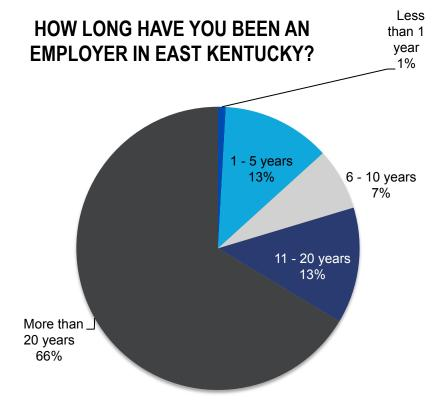


Value	Percent	Count
Perry County	17.2%	40
Pike County	28.4%	66
Rowan County	8.6%	20
Wolfe County	4.3%	10
Other - Please Specify	13.4%	31

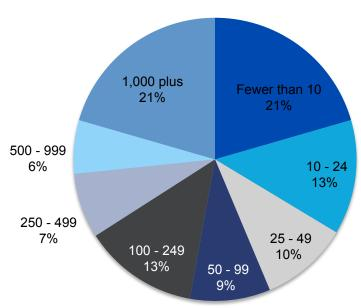
Count
1
1
1
1
1
2
11
2
6

Other - Please Specify	Count
Powell	1
Pulaski	2
Rockcastle	3
Russell	1
Warren County	1
Whitley	7
Located in South Central Kentucky but currently hiring workers from East Kentucky	1
We are located at all Kentucky Community and Technical College System schools and Adair County	1
We are looking to add at least one associate to every county in this region.	1





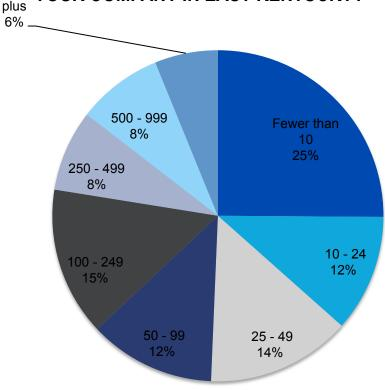
#### HOW MANY EMPLOYEES WORK FOR YOUR COMPANY AT ALL OF ITS LOCATIONS?



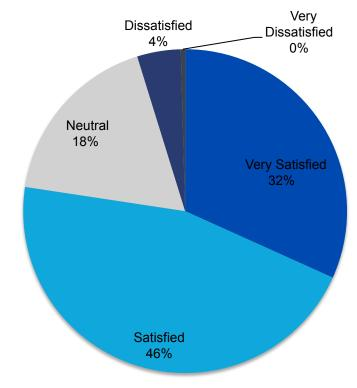
EKYWORKS PAGE 175



## HOW MANY EMPLOYEES WORK FOR 1,000 YOUR COMPANY IN EAST KENTUCKY?



## PLEASE RATE YOUR OVERALL SATISFACTION WITH THE EMPLOYEES YOU HIRE IN EAST KENTUCKY:





#### IF DISSATISFIED OR VERY DISSATISFIED, PLEASE EXPLAIN WHY.

Attendance Issues

Employees lack motivation, experience, training and are unreliable.

Lack of education, inability to pass drug screenings

Lack of work ethic, high absentee issues

Not sophisticated in business or culture. Need business etiquette and communication skills.

The corporate tax rate in Middlesboro, KY (BELL CO.) is extreme in relation to not only the number of employees you have, but also for this geographical region. They're always talking about "revitalizing downtown", but they continue to tax small businesses to the point of forcing their doors closed and losing revenue because of the resulting 5-10 unemployed workers that would have been, and actually were satisfied with their jobs; the employer couldn't afford to pay 2.5 % on gross wages just for a city tax! If New York city can eliminate corporate taxes on small businesses, Middlesboro should have no problem either.

Work ethic and attendance is low

Poor work ethic

Turnover rate over 70%

Under qualified, less than professional, lack of soft and hard skills

Work ethic; poor, very poor education; limited social skills; poor problem solving skills

PLEASE RANK THE FOLLOWING SKILL AREAS OF YOUR EMPLOYEES IN TERMS OF THEIR IMPORTANCE TO YOUR SUCCESS, WITH 1 BEING MOST IMPORTANT AND 6 LEAST IMPORTANT. Note that each number 1-6 can only be selected for one skill area. For example, if the respondent assigns one skill area a rank of 1, no other skill are can be given that rank.

Overall Rank	ltem
1	Trainability (Ability to Learn New Tasks)
2	Productivity



PLEASE RANK THE FOLLOWING SKILL AREAS OF YOUR EMPLOYEES IN TERMS OF THEIR IMPORTANCE TO YOUR SUCCESS, WITH 1 BEING MOST IMPORTANT AND 6 LEAST IMPORTANT. Note that each number 1-6 can only be selected for one skill area. For example, if the respondent assigns one skill area a rank of 1, no other skill are can be given that rank.

Overall Rank	Item
3	Soft Skills (Reading, Writing, Basic Math, Communication, Teamwork)
4	Technical Skills (Equipment Operation, Maintenance, Computer Skills)
5	Employer/Employee Relationship
6	Punctuality

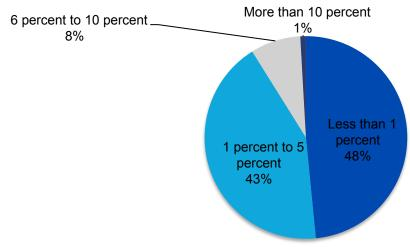
#### PLEASE RATE YOUR SATISFACTION WITH THE FOLLOWING SKILL AREAS OF YOUR EMPLOYEES:

	Very Satisfied	Satisfied	Neither Satisfied nor Dissatisfied	Dissatisfied	Very Dissatisfied
Employer/Employee Relationship	34.4%	48.9%	13.7%	3.1%	0%
Productivity	23%	54.9%	15%	7.1%	0%
Punctuality	22.1%	49.6%	18.6%	9.3%	0.4%
Soft Skills (Reading, Writing, Basic Math, Communication, Teamwork)	20.7%	51.1%	16.3%	11%	0.9%
Technical Skills (Equipment Operation, Maintenance, Computer Skills)	23.9%	50%	18.1%	7.1%	0.9%
Trainability (Ability To Learn New Tasks)	27.2%	49.6%	18.3%	4.9%	0%

PLEASE RANK THE FOLLOWING SKILL UPGRADES IN TERMS OF IMPORTANCE FOR YOUR OFFICE WORKERS, WITH 1 BEING MOST IMPORTANT AND 4 LEAST IMPORTANT. Note that each number 1-4 can only be selected for one skill area. For example, if the respondent assigns one skill area a rank of 1, no other skill are can be given that rank.

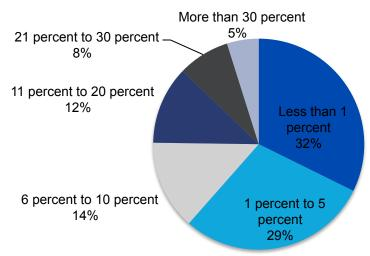
Overall Rank	Item
1	Communication (Written and/or Verbal)
2	Word Processing
3	Database Management
4	Spreadsheet Development

### WHAT IS YOUR AVERAGE DAILY ABSENTEEISM PERCENTAGE (NUMBER OF EMPLOYEES ABSENT/TOTAL NUMBER OF EMPLOYEES)?



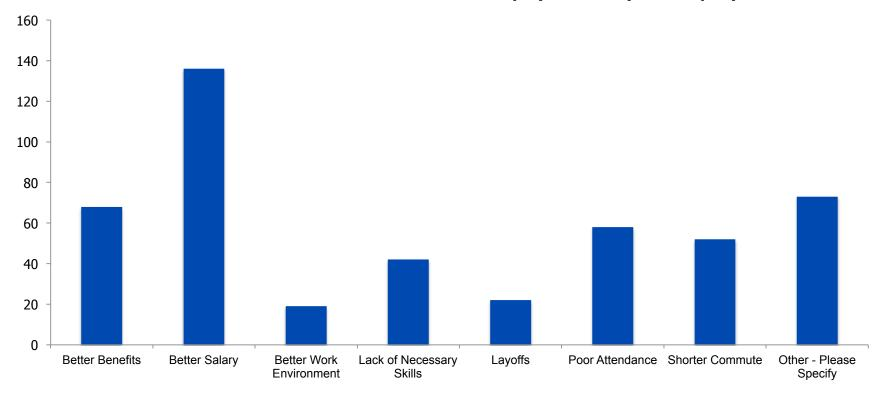


### WHAT IS YOUR ANNUAL TURNOVER PERCENTAGE (TOTAL NUMBER OF EMPLOYEES LEAVING VOLUNTARILY/TOTAL NUMBER OF EMPLOYEES)?





#### What are the three most common reasons employees leave your company?



WHAT ARE THE THREE MOST COMMON REASONS EMPLOYEES LEAVE YOUR COMPANY?			
Other - Please Specify	Count		
Retirement	9		
Relocation	7		
Better Advancement	6		



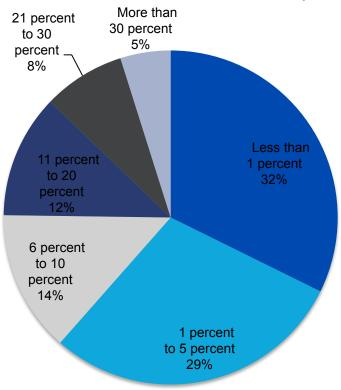
WHAT ARE THE THREE MOST COMMON REASONS EMPLOYEES LEAVE YOUR COMPANY?				
Other - Please Specify	Count			
Day shift/work schedule	5			
Won't work/laziness	4			
Not applicable	3			
Changing career	2			
God's call to another ministry	2			
Seasonal employees usually	2			
Burnout due to stress	1			
College schedule	1			
Communication and training	1			
Disciplinary Step Process-Violation of Company Policy	1			
Drivers who want to do something different	1			
Drug issues	1			
Employee refused to wear glasses. Said it made him look "old."	1			
Failed Drug Test	1			
Get out of public accounting	1			
Inability to pass exams & personal issues	1			
Job not for them	1			
Job Performance	1			
Job Security	1			
Lack of competence	1			
Leave the area or profession	1			



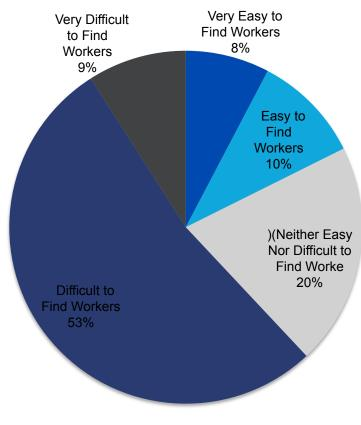
WHAT ARE THE THREE MOST COMMON REASONS EMPLOYEES LEAVE YOUR COMPANY?			
Other - Please Specify	Count		
Leaving the Real Estate business	1		
Medical Reasons	1		
Most are part time looking for fulltime	1		
move closer to family	1		
No Call No Show	1		
Non-Compliance	1		
Not a team player	1		
No one has left yet	1		
Not meeting sales goals	1		
Personal / Family	1		
Poor performance	1		
Return to school	1		
Since we pay on a commission scale and a persons career depends on what they put into it; some find it is not their kind of work.	1		
Terminated for cause			
To access public benefits such as food stamps, housing, KTAP, etc.	1		
Want more hours	1		
Work/life	1		
Wrong fit for the career	1		



# WHAT IS YOUR ANNUAL TURNOVER PERCENTAGE (TOTAL NUMBER OF EMPLOYEES LEAVING VOLUNTARILY/ TOTAL NUMBER OF EMPLOYEES)?



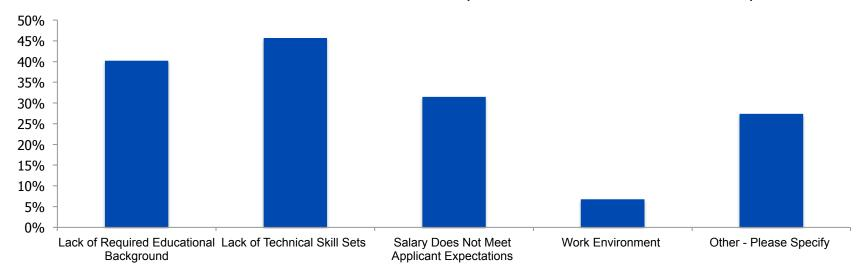
### PLEASE RATE THE OVERALL EMPLOYEE AVAILABILITY IN EAST KENTUCKY:



EKYWORKS PAGE 184



### WHAT ARE THE MOST COMMON CHALLENGES YOU ENCOUNTER IN RECRUITMENT OF NEW EMPLOYEES? (PLEASE MARK ALL THAT APPLY.)



Other - Please Specify	Count
Applicant qualifications	
Experience	1
Lack of a good work history	1
Lack of essential (soft) skills	1
Lack of Experience &/or Poor Job History	1
Lack of steady work	1



Other - Please Specify	Count
Poor work history	1
Religious qualification not reached	1
No challenges	
Currently no challenges	1
Decline in business, no need for new employees	1
No challenges to date	1
Passing Pre-employment Screening	
Can't pass drug test	5
Background check / drug test failure	3
Able to pass a background	2
Dishonest, can't pass drug screen	1
Work Ethic and Soft Skills	
Attendance	2
Work ethics	2
Eagerness to work	1
Lack of desire to work.	1
Lack of intra personal skills	1
Lack of sales ability, lack of personality, unprofessional appearance, lack of production, unavailability of licensed individuals at hire	1
Lack of work and moral ethics	1
Low sense of professionalism	1



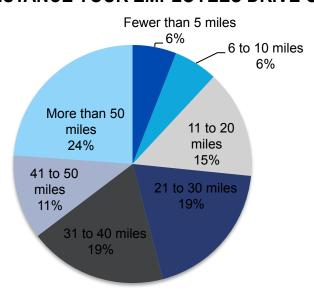
Other - Please Specify	<u> </u>
	Count
No motivation	1
People skills	1
Spirit of exceeding expectations	1
Wanting to work	1
Will not do hard labor	1
Willingness to work	1
Other	
Appearance	1
Benefits/hours	1
Commissions usually scare people, however the ones that understand it, love it.	1
Commitment, accepting work shift and policies	1
Competition for RN\'s	1
Diversity	1
Drive	1
Eastern Kentucky culture	1
Hard to attract college grads to what they think is Eastern KY	1
Lack of applicants	1
Lack of need to work	1
Lifestyle choices	1
Manpower resources	1



Other - Please Specify	Count
No applicant flow	1
Number of certified people	1
Offering part-time employment and they are looking for full-time employment	1
Our career is generally a fit with less than 40% of the population in the US	1
People want great pay for no experience	1
Potential employees are on government benefits and do not wish to give them up for employment	1
Quality of people	1
Salary for ex coal miners is not what they are used to.	1



#### WHAT IS THE LONGEST DISTANCE YOUR EMPLOYEES DRIVE ONE-WAY TO WORK?



# PLEASE INDICATE ALL COUNTIES FROM WHICH YOUR EMPLOYEES COMMUTE TO WORK. (PLEASE MARK ALL THAT APPLY.)

County	Sub-Region 1	Sub-Region 2	Sub-Region 3	Sub-Region 4
Bell County	54.2%	21.1%	14.2%	13.7%
Boyd County	8.3%	9.9%	17.9%	60.8%
Breathitt County	20.8%	43.7%	15.1%	25.5%
Carter County	5.6%	9.9%	13.2%	51.0%
Clay County	25.0%	23.9%	9.4%	11.8%
Elliott County	2.8%	5.6%	8.5%	29.4%
Floyd County	22.2%	28.2%	67.0%	31.4%
Greenup County	4.2%	7.0%	10.4%	47.1%
Harlan County	56.9%	32.4%	20.8%	21.6%
Jackson County	12.5%	14.1%	7.5%	11.8%
Johnson County	16.7%	25.4%	54.7%	23.5%
Knott County	22.2%	36.6%	34.0%	23.5%



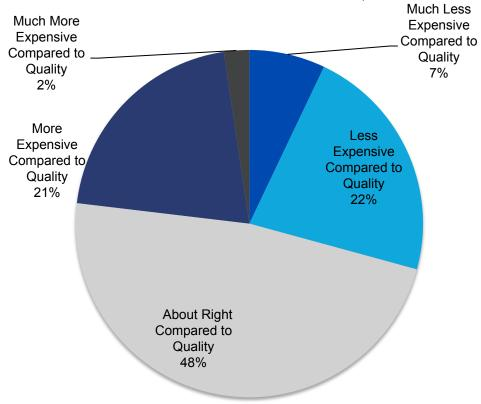
## PLEASE INDICATE ALL COUNTIES FROM WHICH YOUR EMPLOYEES COMMUTE TO WORK. (PLEASE MARK ALL THAT APPLY.)

County	Sub-Region 1	Sub-Region 2	Sub-Region 3	Sub-Region 4
Knox County	44.4%	23.9%	16.0%	21.6%
Lawrence County	6.9%	9.9%	24.5%	25.5%
Lee County	15.3%	23.9%	6.6%	13.7%
Leslie County	19.4%	23.9%	11.3%	15.7%
Letcher County	26.4%	33.8%	27.4%	17.6%
Lewis County	4.2%	5.6%	7.5%	27.5%
Magoffin County	18.1%	28.2%	35.8%	39.2%
Martin County	9.7%	12.7%	23.6%	15.7%
Menifee County	5.6%	9.9%	7.5%	29.4%
Morgan County	9.7%	21.1%	16.0%	45.1%
Owsley County	11.1%	22.5%	4.7%	9.8%
Perry County	23.6%	47.9%	28.3%	25.5%
Pike County	26.4%	32.4%	62.3%	31.4%
Rowan County	5.6%	9.9%	8.5%	37.3%
Wolfe County	5.6%	18.3%	8.5%	15.7%
Other - Please Specify	29.2%	21.1%	8.5%	17.6%

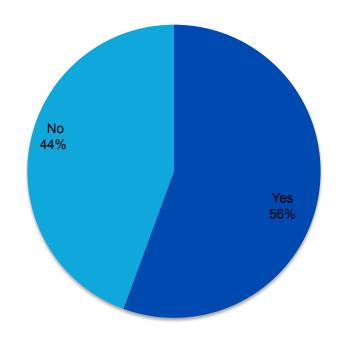
PLEASE RANK THE TOP FIVE COUNTIES FROM WHICH YOUR EMPLOYEES COMMUTE TO WORK:			
Sub-Region 1	Sub-Region 2	Sub-Region 3	Sub-Region 4
Harlan County	Perry County	Floyd County	Boyd County
Bell County	Breathitt County	Pike County	Carter County
Knox County	Pike County	Johnson County	Rowan County
Clay County	Knott County	Magoffin County	Greenup County
Floyd County	Lee County	Knott County	Pike County – Morgan County



### DO YOU BELIEVE THE COST OF LABOR IN EAST KENTUCKY IS IN LINE WITH QUALITY?



# DO YOU RECRUIT FROM OUTSIDE OF EAST KENTUCKY FOR AVAILABLE POSITIONS?

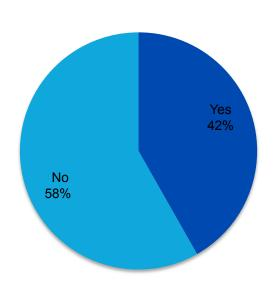


EKYWORKS PAGE 191

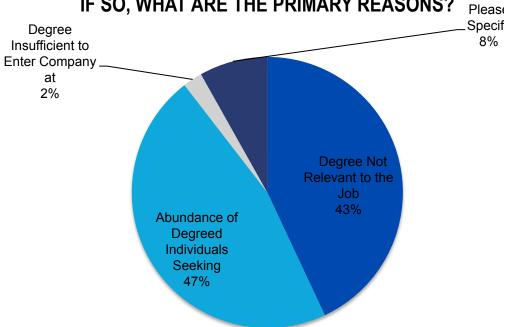


Other

#### HAVE YOU HIRED MANY COLLEGE **GRADUATES FOR POSITIONS THAT DO NOT TYPICALLY REQUIRE A FOUR-YEAR DEGREE?**



#### IF SO, WHAT ARE THE PRIMARY REASONS?



#### IF SO, WHAT ARE THE PRIMARY REASONS?

Other - Please Specify

Correctional Officer is the main job we have and it does not require a degree. Much easier to get this job.

Degree is preferred but not required

To promote within the company.



#### IF SO, WHAT ARE THE PRIMARY REASONS?

Other - Please Specify

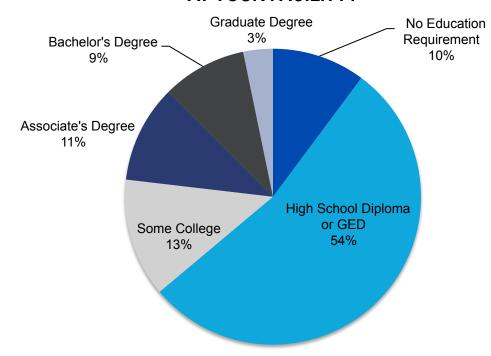
Willing to work

We do not require a degree as we train individuals the career. What we need are individuals that are willing to work with the public and earn a 6-figure income.

Degree does not measure commonsense or work ethic.

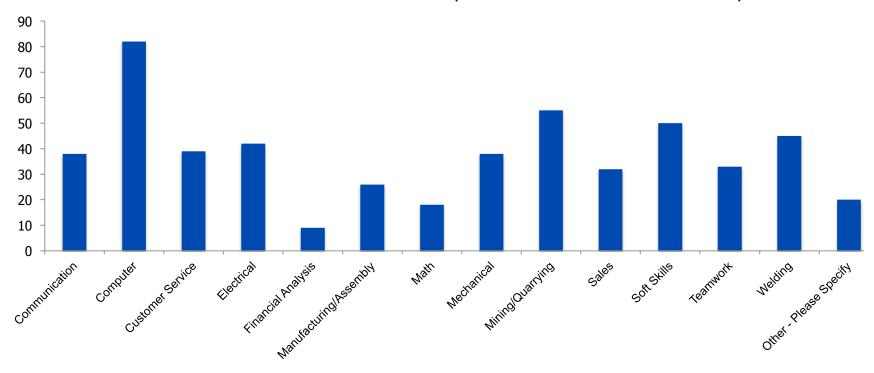
Graduates that stay on to work for the college

### WHAT LEVEL OF EDUCATION IS REQUIRED FOR THE MAJORITY OF POSITIONS AT YOUR FACILITY?





### WHICH TRAINING AREAS DO YOU BELIEVE ARE BEING ADEQUATELY ADDRESSED IN THE EAST KENTUCKY REGION? (PLEASE MARK ALL THAT APPLY.)



### WHICH TRAINING AREAS DO YOU BELIEVE ARE BEING ADEQUATELY ADDRESSED IN THE EAST KENTUCKY REGION? (PLEASE MARK ALL THAT APPLY.)

Other - Please Specify	Count
None	7
Not sure	3

# WHICH TRAINING AREAS DO YOU BELIEVE ARE BEING ADEQUATELY ADDRESSED IN THE EAST KENTUCKY REGION? (PLEASE MARK ALL THAT APPLY.)

Other - Please Specify	Count
Education	1
Clinical	1
Commitment to work, desire to work	1
I am only aware of basic skills, GED level, being addressed and possibly computer skills.	1
I don't know if these are being offered in this area	1
I don't think any are as in the past 38 years in Boyd Co all I have seen is a mass exit of jobs and our local and state elected officials not concerned with replacing the lost jobs in the Rail Road, steel, coal or Oil industries that have left or are greatly diminished in our area and it is quite a sad thing to have watched happen	1
Need lots more training	1
Religion	1

ARE THERE ANY SPECIFIC TYPES OF TRAINING PROGRAMS YOU WOULD LIKE TO SEE PROVIDED IN THE EAST KENTUCKY REGION THAT ARE NOT NOW BEING ADEQUATELY ADDRESSED?	COUNT
Certificate or Trade Programs	
CDL Training School or Vocational Training for truck drivers.	1
Certified production technician	1
Certified Production Technician from the Manufacturing Skill Standards Council	1
Commercial and Industrial Electric construction and repairs.	1
I feel that short-term training programs such as CDL, CNA, etc. Programs would be beneficial to Eastern Kentucky.	1



ARE THERE ANY SPECIFIC TYPES OF TRAINING PROGRAMS YOU WOULD LIKE	
TO SEE PROVIDED IN THE EAST KENTUCKY REGION THAT ARE NOT NOW BEING ADEQUATELY ADDRESSED?	COUNT
More skilled maintenance training	1
More technical skills such as PLC	1
Most of old industries are gone bring in modern ones first then can train for it	1
Plumbing	1
Qualified HVACR programs. Great Facility, poor instructors. Poor students apply.	1
Trades: Electrician, Plumber, HVAC Tech, and general construction	1
Truck Drivers with CDL Tool & Die Makers, Quality Manager/Inspectors	1
Customer Service and Sales	
Customer relations. Communication skills. Finance, marketing and business skills	1
Customer service	1
Customer service, the details	1
Customer service. Work environment etiquette	1
How to treat customers. How to think about business processes as an owner.	1
More hands on training, customer service, public relations, and marketing.	1
Sales and Customer service	1
Sales and Logistics	1
Sales and technical like math, engineering and technical skills	1
Sales skills and ability	1
Sales training is currently being completed online or by leaving the area.	1
Sales, Management, Leadership and basic life skills such as money management	1



ARE THERE ANY SPECIFIC TYPES OF TRAINING PROGRAMS YOU WOULD LIKE TO SEE PROVIDED IN THE EAST KENTUCKY REGION THAT ARE NOT NOW BEING	
ADEQUATELY ADDRESSED?	COUNT
Sales, soft skills, customer service	1
Entrepreneurship	
Entrepreneurship. Training- non traditional students. Computers Communications	1
How to start your own business.	1
How to start, grow and expand your own business	1
Spirit to succeed, entrepreneurship	1
Healthcare	
Certified Nurse Assistant training and certification	1
Clinical areas - including RN programs, Lab programs	1
Kentucky medication aides	1
Medical coding; registered nurse	1
Paramedic	1
ІТ	
1. "blue collar" computer technology 2. Soft skills 3. Customer service	1
Access data base and excel spreadsheet, adobe acrobat, and computer software.	1
Computer programming	1
Computer programming, grammar	1
Computer programs such as word, excel and outlook. Cust. Svc. And phone skills.	1
Creativity, digital media	1
High tech computer trainings	1



ARE THERE ANY SPECIFIC TYPES OF TRAINING PROGRAMS YOU WOULD LIKE TO SEE PROVIDED IN THE EAST KENTUCKY REGION THAT ARE NOT NOW BEING	
ADEQUATELY ADDRESSED?	COUNT
IT	1
PHP, Java software development, Database design and management.	1
Technical skill Microsoft suite skills Punctuality	1
Technology and media services. Not computer programming, but user-design.	1
Technologyincluding social media public relations.	1
Technical skills	
Advanced manufacturing techniques, manufacturing maintenance	2
Industrial Mechanics for the manufacturing environment	1
Technical training	1
Tool & die maker apprenticeship manufacturing quality manager/inspector	1
Vocational	1
Work Ethic and Soft Skills	
Adults need to know how to dress and behave in an interview.	1
Business & professional communication skills Common computer software programs	1
Common sense.	1
Communication skills and importance of Customer Service	1
Communication skills are becoming obsolete with young people.	1
Communication! These folks can't talk, they can type and text and that is all.	1
Basic skills, problem solving, common sense & work ethic.	1
Basic interviewing skills. How to dress, how to prepare, questions to ask etc.	1



ARE THERE ANY SPECIFIC TYPES OF TRAINING PROGRAMS YOU WOULD LIKE	
TO SEE PROVIDED IN THE EAST KENTUCKY REGION THAT ARE NOT NOW BEING ADEQUATELY ADDRESSED?	COUNT
Completing resumes, applications, how to give a good interview!	1
More on filling out applications	1
Responsibility, Accountability, understanding work environment	1
Soft skills, communication skills teamwork	1
Soft Skills and communication skills especially in the workforce.	1
Soft Skills are horrible	1
Soft Skills, work ethic	1
Soft skills; customer service; manufacturing	1
Soft skills; welding; CNC machining; machining; showing up for work	1
Social skills. Grammar. Interviewing skills.	1
Study skills parenting	1
Team work	1
Work ethic	1
Yes, soft skills	1
Work ethic, communication (written and verbal) and basic problem solving.	1
Work ethics MS Office Written Communication Cognitive skills Personal ethics	1
Other	
All of the above.	2
Accounting basics and financial management.	1
Broadcasting journalism	1



# ARE THERE ANY SPECIFIC TYPES OF TRAINING PROGRAMS YOU WOULD LIKE TO SEE PROVIDED IN THE EAST KENTUCKY REGION THAT ARE NOT NOW BEING ADEQUATELY ADDRESSED?

**COUNT** 

Critical thinking 1

#### WHAT IS THE MOST COMMON DEFICIENCY YOU FIND IN NEW HIRES?





WHAT IS THE MOST COMMON DEFICIENCY YOU FIND IN NEW HIRES?
Other - Please Specify
Assertiveness
Compassion
Dedication or work ethic
Desire to succeed
For our industry it is that some don't have a work ethic and ready to advise people on their financial matters.
General work habits
People skills
Persistent effort to work on a consistent basis, a passion for the purpose of making the future better
Self motivation, the desire to improve or accept change
They are not motivated and do not take pride in their work.
We have not experienced any of these issues.
We haven't found a deficiency
Work ethic
Work ethic



### INDICATE YOUR LEVEL OF SATISFACTION WITH THE FOLLOWING WORKFORCE TRAINING PROVIDERS:

	Very Satisfied	Satisfied	Neither Satisfied non Dissatisfied	Very Dissatisfied	Unaware
Alice Lloyd College	12.7%	13.3%	18.7%	0.7%	54.7%
Ashland Community & Technical College	2.6%	16.8%	22.6%	1.3%	56.8%
Big Sandy Community & Technical College	7.7%	31.6%	22.6%	1.3%	36.8%
Eastern Kentucky University	19.6%	34.8%	19%	0.6%	25.9%
Hazard Community & Technical College	9%	20.6%	20%	1.3%	49%
KCTCS Workforce Solutions	14.2%	26.5%	22.8%	2.5%	34%
Morehead State University	20.5%	30.4%	20.5%	0.6%	28%
Southeast Kentucky Community & Technical College	11.4%	25.3%	21.5%	0.6%	41.1%
Union College	5.9%	18.4%	21.1%	0.7%	53.9%
University of Pikeville	10.1%	25%	21.6%	2.7%	40.5%



#### **COMPANY NAME**

Mill Creek Software, LLC

Schooley Mitchell of Louisa

ALLSTATE JOHNSON INSURANCE & FINANCIAL SERVICES INC

Appalachian Regional Healthcare, Inc.

BB&T

Big Sandy Superstore

Bit Source

Blue Raven, LLC

Bowling Green Area Chamber of Commerce

**Bowling Green Chamber of Commerce** 

**Breathitt County Conservation District** 

CTA Acoustics, Inc

Century 21 American Way Realty

Century 21 Unlimited Realty

Chad Shannon State Farm

City of Paintsville

City of Prestonsburg

Cooley Medical

Cumberland Gap Tunnel

COMPANY NAME
Cumberland Valley Electric
EKEC
ERG
East KY Physical Therapy
East Ky Electrical
Eastern Kentucky Expo Center
Eastern Kentucky Federal Credit Union
Eastern Telephone & Technologies
Economy Drug Co., Inc.
First Christian Church
Floyd County Health Department
Food City
Gateway Community Action
Great Lakes Minerals, LLC
Greenup County Health Department
HEALTHCARE NATIONAL MARKETING, INC.
HR Block
Harlan County Public Library
Harlan Dental Clinic, PSC
House Oil Company

**Hutch Automotive** 

### **COMPANY NAME** J & M Monitoring, Inc. Jackson Wholesale Company Jackson/Breathitt Chamber Jigsaw Enterprises Johnson County Extension Justice & stamper Insurance KY FARM BUREAU INSURANCE KY Office for the Blind Kellogg Kentucky Mountain Bible College Kentucky Power Company Kickin' Ash Letcher Manor Maverick Insurance Group Middlesboro ARH Morehead Wood Products Mountain Broadcasting Service, Inc. **Neat Companies** Phoenix Products, Inc. Pine Mountain Settlement School

Premier PT&OT

COMPANY NAME
Ramona Salyer State Farm Insurance Agency
Rebecca Caudill Public Library
Riverview Health Care Center
SCR
SPORTSWORLD, INC.
SRG Global Inc.
Save A Lot, Saver Group
Signature Healthcare
Slone Refrigeration Co Inc.
Smithfield Packaged Meats Div
Southern Hospitality
Srg Global
Sterling Ventures, LLC
St Vincent Mission Inc.
Teleworks USA
Trans-Star Ambulance Service
Transamerica
VanArk, Imc.
Walmart
WoodmenLife
cumberland river behavioral health

		1

COMPANY NAME
Floyd County housing Authority
ikorcc
Jackson IGA





8

**Data Sources**. The following data sources were utilized to develop an overall picture of the workforce in East Kentucky:

BSA collected and analyzed quantitative data from the proprietary data sources of Economic Modeling Specialist, Inc. (EMSI) and Esri Business Analyst. In addition, a variety of other sources, including the U.S. Census Bureau, U.S. Bureau

of Labor Statistics, the Kentucky Department of Education, the Kentucky Council on Post -Secondary Education, and Sperling's Best Places.

Additional secondary research was also conducted, along with significant stakeholder input, to fully analyze trends related to the East Kentucky workforce.

#### **END NOTES**



#### **END NOTES**

- <sup>1</sup> http://ashland.kctcs.edu/en/Costs and Financial Aid/Tuition and Fees.aspx
- http://www.bigsandy.kctcs.edu/en/Costs and Financial Aid/Tuition and Fees.aspx
- <sup>3</sup> http://bluegrass.kctcs.edu/en/Costs and Financial Aid/Tuition and Fees.aspx
- 4 http://hazard.kctcs.edu/Costs\_and\_Financial\_Aid/Tuition\_and\_Fees.aspx
- <sup>5</sup> http://maysville.kctcs.edu/en/Costs\_and\_Financial\_Aid/Tuition\_and\_Fees.aspx
- http://southeast.kctcs.edu/en/Costs and Financial Aid/Tuition and Fees.aspx
- 7 http://ashland.kctcs.edu/Academics/Programs\_of\_Study.aspx
- <sup>8</sup> http://bluegrass.kctcs.edu/Academics/Programs of Study.aspx
- 9 http://bluegrass.kctcs.edu/Academics/Waitlisted\_Programs.aspx
- http://www.bluegrass.kctcs.edu/~/media/2F87CFCB999F44EB9ECB272C38C34724.ashx
- 11 http://maysville.kctcs.edu/Academics/Programs of Study/Programs Of Study List.aspx
- http://maysville.kctcs.edu/~/media/Maysville/Marketing/Documents/AcceleratedWeldingFlier.ashx
- http://www.somerset.kctcs.edu/Academics/Programs\_of\_Study.aspx
- http://southeast.kctcs.edu/Academics/Programs.aspx
- http://southeast.kctcs.edu/Academics/Programs/Emergency Medical Service/Emergency Medical Service Program Specific.aspx
- http://www.collins-cc.edu/about/
- http://www.collins-cc.edu/docs/adulted/workkeyscores.pdf
- http://sciototech.org/home/?page\_id=2247
- http://www.mecc.edu/students/programs-of-study/career-studies/
- http://www.upike.edu/About
- http://members.ucan-network.org/pc
- http://www.upike.edu/About
- http://www.upike.edu/Admissions/Financial-Aid/cost
- http://www.ucumberlands-online.com/accreditation.php
- http://www.unionky.edu/about/quick-facts
- http://www.unionky.edu/departments/businessservices/tuition-fees
- https://www.kcu.edu/academics/graduate-school/
- https://www.kcu.edu/campus-offices/financial-aid/cost-of-an-education-at-kcu/
- https://www.ccbbc.edu/pages/academic\_programs.php?nav=navfuture
- https://www.ccbbc.edu/pages/tuition and fees.php?nav=navfuture
- http://www.alc.edu/academics/degrees-majors/
- http://www.alc.edu/admissions/financial-aid/appalachian-leaders-college-scholarship/
- http://www.kmbc.edu/admissions/finance/
- http://programs.eku.edu/certificates-endorsements
- http://www.moreheadstate.edu/aboutmsu/
- http://www.upike.edu/Admissions/Prospective-Students
- http://www.ucumberlands-online.com/online-programs.php
- http://www.unionky.edu/academics
- https://www.kcu.edu/academics/graduate-school/degrees/
- https://www.ccbbc.edu/pages/academic\_programs.php?nav=navfuture
- http://www.alc.edu/academics/degrees-majors/
- http://www.kmbc.edu/academics/programs-of-study/
- 43 http://www-03.ibm.com/software/products/en/ibm-kenexa-talent-frameworks